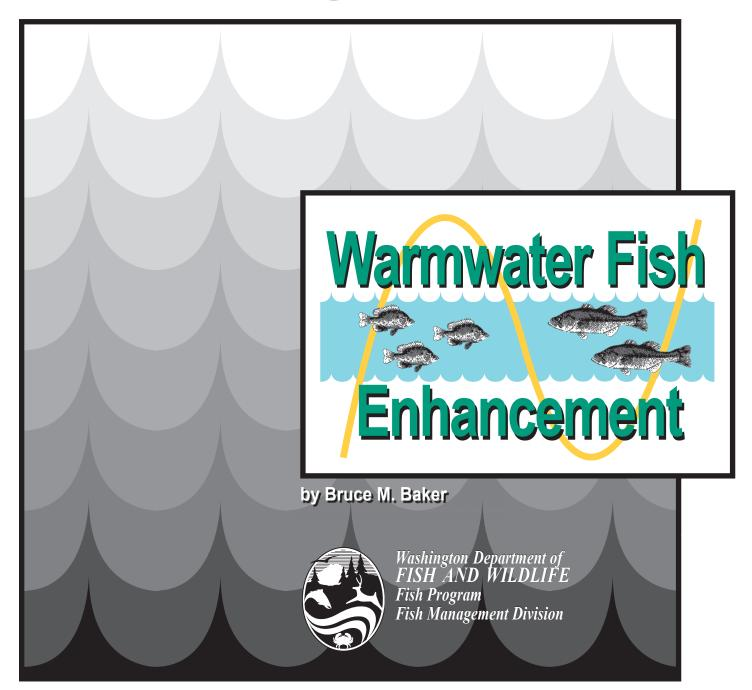
Summary Report of Results of Bass and Walleye Fishing Contests Held in Washington 2005



Summary Report of Results of Bass and Walleye Fishing Contests Held in Washington 2005

by

Bruce M. Baker
Washington Department of Fish and Wildlife
Warmwater Fish Enhancement Program
600 Capitol Way North
Olympia, Washington 98501-1091

June 2006

FPA 06-04

Table of Contents

List of Tables	ii
List of Figures	siii
Bass Contes	1 sts
Bass Contes	2 sts
Bass Contes	
Bass Contes	
Bass Contes	
Bass Contes	
Bass Contes	sed 13 sts 13 intests 14
Bass Contes	
Appendix 1	Summary of Bass (Largemouth and Smallmouth Data Combined) Fishing Contest Reports for Individual Waters, 2001
Appendix 2	Summary of Bass Fishing Contest Reports for Individual Waters, 2001 (Largemouth and Smallmouth Data Reported Separately)
Appendix 3	Summary of Walleye Fishing Contest Reports for Individual Waters, 200137

List of Tables

Table 1.	Number of bass fishing contests held annually in Washington State, 1980-20051
Table 2.	Number of walleye fishing contests held annually in Washington State, $1994-2005.1$
Table 3.	Contest sponsors and number of contests per sponsor for bass fishing contests held in Washington State, 2005
Table 4a.	Washington waters with high levels of bass contest activity, 1990-20004
Table 4b.	Washington waters with high levels of bass contest activity, 2001-20055
Table 5.	Total number of walleye caught in fishing contests held in Washington State, 1994 - 2005 by body of water and overall. *based on two contests
Table 6.	Average combined weights reported from largemouth bass and smallmouth bass fishing contests held in Washington State, 1980-20059
Table 7.	Annual average weight for walleye fishing contests held in Washington State, 1994-2005, by body of water and overall
Table 8.	Average combined annual catch rates from largemouth bass and smallmouth bass fishing contests held in Washington State, 1980-2005
Table 9.	Annual average catch rates for walleye contests held in Washington State, 1994-2005 by body of water and overall
Table 10.	Percent survival (nearest whole percentage) for largemouth bass and smallmouth bass combined 1980-2005 and percent survival for largemouth and smallmouth bass 1996-2005
Table 11.	Percent survival (nearest whole percentage) for walleye 1995-200514

List of Figures

Figure 1.	Number and monthly distribution of bass contests held in Washington State, 20	056
Figure 2.	Historical catch of largemouth and smallmouth bass by percentage, from bass fi	shing
	contests held in Washington, 1980-2005	7

Executive Summary

A total of 172 bass fishing contests sponsored by 41 bass clubs or other organizations were held in 2005. The bass contests were held on 48 different bodies of water and the majority of the contests were held on the Columbia River system. A total of 21,343 bass were caught (largemouth and smallmouth bass). The average weight per bass was 3.19 pounds. The largest largemouth bass caught was 9.42 pounds and the largest smallmouth bass caught was 7.19 pounds. The overall catch rate was 0.24 fish per hour and 98.9% of the bass caught were reported released alive. The total value of prizes awarded was estimated at \$346,150.

A total of six walleye fishing contests were held in 2005 and were sponsored by six walleye clubs or other organizations. The contests were held on five different bodies of water. A total of 3,787 walleye were caught. The average weight per walleye was 2.06 pounds. The largest walleye caught was 12.88 pounds. The overall catch rate was 0.22 fish per hour and 97.5% of the walleye caught were reported to be released alive. The total value of prizes awarded was estimated at \$172,410.

Contest Activity

Bass Contests

A total of 172 bass fishing contests were held in Washington State during 2005 (Table 1). This was an increase from the previous year (162 contests). The average number of bass contests held in Washington during the past five years (2000-2004) was 172. For the previous ten years (1990-1999) the average was 144, and for the ten years preceding (1980-1989), the average was 74. The number of contests per year for the entire 26-year period was 123.

Table 1. Number of bass fishing contests held annually in Washington State, 1980-2005.

Year	Number	Year	Number	Year	Number
1980	66	1990	125	2000	165
1981	64	1991	101	2001	173
1982	64	1992	131	2002	178
1983	38	1993	141	2003	181
1984	41	1994	152	2004	162
1985	51	1995	159	2005	172
1986	59	1996	169		
1987	126	1997	147		
1988	110	1998	161		
1989	120	1999	151		

Average (1980-1989) = 74

Average (1990-1999) = 144

Average (2000-2005) = 172

Average (1980-2005) = 123

Walleye Contests

Six walleye fishing contests were reported for 2005, which was the same number reported for the previous year (Table 2).

Table 2. Number of walleye fishing contests held annually in Washington State, 1994-2005.

Year	Number	Year	Number
1994	2	2000	5
1995	3	2001	5
1996	3	2002	5
1997	5	2003	6
1998	5	2004	6
1999	5	2005	6

Sponsors

Bass Contests

A total of 41 bass clubs and other organizations sponsored at least one bass fishing contest during 2005 (Table 3).

Table 3. Contest sponsors and number of contests per sponsor for bass fishing contests held in Washington State, 2005.

AMERICAN BASS ASSOC ID ABAID ABAID 2 AMERICAN BASS ASSOC WA ABAWA AMERICAN BASS ASSOC WA ABAWA AMERICAN BASS ASSOCIATION ABA AMERICAN BASS ASSOCIATION ABA ABAWA ABAWA ABAWA BASS ADVENTURES BA 2 BBORDERLINE BASSIN CONTENDERS BLBC 6 CAPITAL CITY BASS CLUB CCBC 6 CASTMASTERS BASS CLUB CWBC 5 CHELAN BASS CLUB CWBC 5 CHELAN BASS CLUB CBC 6 CLEARWATER BASS ANGLERS COBM 5 COLUMBIA BASIN BASS CLUB CBBC 6 EVERGREEN BASS CLUB EBC 4 FRIENDS OF VFW FVFW 1 FROSTBITE INLAND EMPIRE BASS CLUB BEBC 7 KELLOGG, VICKY VK 1 LEWIS COUNTY BASS CLUB LCBC 7 LONG LAKE BASS CLUB LLBC 7 MIKE MARSHALL MEMORIAL TOURNEY MMMT MIT ST HELENS BASSMASTERS NORTHWEST BASS NORTHWEST BASS NORTHWEST BASS NORTHWEST BASS CLUB POROCILLE MAY FESTIVAL POROPILLE BASS CLUB PPEND OREILLE BASS CLUB PHENC RAY STANLEY MEMORIAL RSM 1	SPONSOR	ABBREVIATION	NO. OF CONTESTS
AMERICAN BASS ASSOC WA AMERICAN BASS ASSOCIATION ABA AMERICAN BASS ASSOCIATION ABA 1 BASS ADVENTURES BCRDERLINE BASSIN CONTENDERS BBUBC 6 CAPITAL CITY BASS CLUB CCBC 6 CASTMASTERS BASS CLUB CENTRAL WA BASS CLUB CENTRAL WA BASS CLUB CENTRAL WA BASS CLUB CELEARWATER BASS ANGLERS COBBC CLEARWATER BASS ANGLERS COBM 5 COLUMBIA BASIN BASS CLUB CBBC 6 EVERGREEN BASS CLUB EBC 4 FRIENDS OF VFW FVFW 1 FROSTBITE INLAND EMPIRE BASS CLUB EBC 7 KELLOGG, VICKY VK 1 LEWIS COUNTY BASS CLUB LCBC 7 MIKE MARSHALL MEMORIAL TOURNEY MIKE MARSHALL MEMORIAL TOURNEY MIKE MARSHALL MEMORIAL TOURNEY MIKE MARSHALL MEMORIAL TOURNEY MIKE BASS NORTHWEST BASS NORTHWEST BASS NORTHWEST BASS CLUB ORONGHAMG HUNTERS ORONGLIALE BASS CLUB POPEND OREILLE BASS CLU	AMERICAN BASS ANGLERS	AMBA	6
AMERICAN BASS ASSOCIATION BASS ADVENTURES BORDERLINE BASSIN CONTENDERS BORDERLINE BASSIN CONTENDERS BORDERLINE BASSIN CONTENDERS BORDERLINE BASS CLUB CASTMASTERS BASS CLUB CABC CASTMASTERS BASS CLUB CENTRAL WA BASS CLUB CENTRAL WA BASS CLUB CENTRAL WA BASS CLUB CENTRAL WA BASS CLUB CBC CHELAN BASS CLUB CBC COBC 6 CUBBA 5 COASTAL BASSMASTERS COBM 5 COLUMBIA BASIN BASS CLUB CBBC 6 EVERGREEN BASS CLUB EBC 4 FRIENDS OF VFW FVFW I FROSTBITE FB I INLAND EMPIRE BASS CLUB LEWIS COUNTY BASS CLUB LCBC T MIKE MARSHALL MEMORIAL TOURNEY MIKE MARSHALL MEMORIAL TOURNEY MIKE MARSHALL MEMORIAL TOURNEY MIKE SASSMASTERS NORTHEND BASSMASTERS NORTHWEST BASS NORTHWEST BASS NORTHWEST BASS NORTHWEST BASS CLUB OVBC T DOROVILLE MAY FESTIVAL OMF PEROLOGIA BASS CLUB PIERCE COUNTY BASS CLUB PHBC 6 PUYALLUP HAWG HUNTERS PHH 7 RAY STANLEY MEMORIAL RSM I	AMERICAN BASS ASSOC ID	ABAID	2
BASS ADVENTURES BORDERLINE BASSIN CONTENDERS BORDERLINE BASSIN CONTENDERS BORDERLINE BASSIN CONTENDERS BORDERLINE BASSIN CONTENDERS BLBC CASTMASTERS BASS CLUB CMBC 4 CENTRAL WA BASS CLUB CWBC 5 CHELAN BASS CLUB CBC 6 CCLEARWATER BASS ANGLERS COBM 5 COLUMBIA BASSIN BASS CLUB CBBC 6 EVERGREEN BASS CLUB EBC 4 FRIENDS OF VFW FVFW 1 FROSTBITE FB 1 INLAND EMPIRE BASS CLUB IEBC 7 KELLOGG, VICKY VK 1 LCBC 7 LONG LAKE BASS CLUB LLBC MIKE MARSHALL MEMORIAL TOURNEY MIMT MT ST HELENS BASSMASTERS NORTHEND BASSMASTERS NORTHEND BASSMASTERS NORTHWEST BASS NORTHWEST BASS NORTHWEST BASS CLUB PORCOUNTY BASS CLUB OVBC 7 COREGON HAWG HUNTERS OHH 1 DOROVILLE MAY FESTIVAL OMF 1 PENDO OREILLE BASS CLUB PHBC 6 PUYALLUP HAWG HUNTERS PHH 7 RAY STANLEY MEMORIAL RSM 1	AMERICAN BASS ASSOC WA	ABAWA	6
BORDERLINE BASSIN CONTENDERS BLBC CAPITAL CITY BASS CLUB CCBC CASTMASTERS BASS CLUB CCMBC CASTMASTERS BASS CLUB CENTRAL WA BASS CLUB CENTRAL WA BASS CLUB CENTRAL WA BASS CLUB CELEAR WATER BASS ANGLERS COBC CLEARWATER BASS ANGLERS COBM CCLUMBIA BASIN BASS CLUB COLUMBIA BASIN BASS CLUB CEVERGREEN BASS CLUB COLUMBIA BASIN COLUMBIA COLUMBIA BASIN BASS CLUB COLUMBIA BASIN BASS CLUB COLUMBIA BASIN BASS CLUB COLUMBIA BASIN BASS CLUB COLUMBIA BASIN BASI CLUB COLUMBIA BASIN BASIN CLUB COLUMBIA BASIN BASIN CLUB COLUMBIA BASIN BASIN CLUB COLUMBIA BASIN BASIN CLUB COLUMBIA BASIN CLUB COLUMBIA CLUB CARBON CLUB COLUMBIA CLUB CARBON CLUB COLUMBIA CLUB CABO COLUMBIA CCOLUMB COLUMBIA CCOLUMBIA COLUMBIA CCOLUMB COLUMBIA CCOLUMB COLUMBIA CCOLUMB COLUMBIA CCOLUMB	AMERICAN BASS ASSOCIATION	ABA	1
CAPITAL CITY BASS CLUB CASTMASTERS BASS CLUB CASTMASTERS BASS CLUB CENTRAL WA BASS CLUB CENTRAL WA BASS CLUB CENTRAL WA BASS CLUB CELEAN BASS CLUB CELEAN BASS CLUB CELEARWATER BASS ANGLERS COBBA COASTAL BASSMASTERS COBM 5 COLUMBIA BASIN BASS CLUB CEBC 6 EVERGREEN BASS CLUB EBC 4 FRIENDS OF VFW 1 FROSTBITE FB 1 INLAND EMPIRE BASS CLUB IEBC 7 KELLOGG, VICKY VK 1 LEWIS COUNTY BASS CLUB LCBC TOMIKE MARSHALL MEMORIAL TOURNEY MIKE MORTHWEST BASS NORTHWEST BASS NORTHWEST BASSMASTERS NORDH 1 DOROVILLE MAY FESTIVAL OMF 1 PEND OREILLE BASS CLUB POBC 1 PIERCE COUNTY BASS ANGLERS POBC 0 PUYALLUP HAWG HUNTERS PHH 7 RAY STANLEY MEMORIAL RSM 1	BASS ADVENTURES	BA	2
CASTMASTERS BASS CLUB CENTRAL WA BASS CLUB CENTRAL WA BASS CLUB CHELAN BASS CLUB CELEARWATER BASS ANGLERS COBC CLEARWATER BASS ANGLERS COASTAL BASSMASTERS COBM 5 COLUMBIA BASIN BASS CLUB CEBC CEVERGREEN BASS CLUB CEBC CEBC CEVERGREEN BASS CLUB CEBC CEVERGREEN BASS CLUB CEBC CEBC CEBC CEBC CEBC CEBC CEBC CE	BORDERLINE BASSIN CONTENDERS	BLBC	6
CENTRAL WA BASS CLUB CHELAN BASS CLUB CHELAN BASS CLUB CHELAN BASS CLUB CHELAN BASS ANGLERS COASTAL BASSMASTERS COLUMBIA BASIN BASS CLUB CEBC COBM COBBC COBCC CO	CAPITAL CITY BASS CLUB	CCBC	6
CHELAN BASS CLUB CECLEARWATER BASS ANGLERS COASTAL BASSMASTERS COBM 5 COLUMBIA BASIN BASS CLUB CEVERGREEN BASS CLUB EEC FRIENDS OF VFW FVFW INLAND EMPIRE BASS CLUB EBC KELLOGG, VICKY LEWIS COUNTY BASS CLUB LCBC MIKE MARSHALL MEMORIAL TOURNEY MIKE MARSHALL MEMORIAL TOURNEY MIKE MORTHWEST BASS NORTHEND BASSMASTERS NORTHWEST BASS NORTHWEST BASS CLUB NORTHWEST BASS CLUB ONCH HAWG HUNTERS PEPDD OREILLE BASS CLUB PEPCC COUNTY BASS ANGLERS POTHOLES BASS CLUB PRAY STANLEY MEMORIAL RSM 1	CASTMASTERS BASS CLUB	CMBC	4
CLEARWATER BASS ANGLERS COASTAL BASSMASTERS COOBM 5 COLUMBIA BASIN BASS CLUB CBBC 6 EVERGREEN BASS CLUB EBC 4 FRIENDS OF VFW FVFW 1 INLAND EMPIRE BASS CLUB IEBC 7 KELLOGG, VICKY VK 1 LEWIS COUNTY BASS CLUB LCBC 7 MIKE MARSHALL MEMORIAL TOURNEY MIKE MARSHALL MEMORIAL TOURNEY MIKEST BASS NORTHEND BASSMASTERS NORTHWEST BASS NORTHWEST BASS NORTHWEST BASS CLUB ONGANOGAN VALLEY BASS CLUB ONGEGON HAWG HUNTERS ONE	CENTRAL WA BASS CLUB	CWBC	5
COASTAL BASSMASTERS COLUMBIA BASIN BASS CLUB FRIENDS OF VFW FVFW FVFW FIRENDS OF VFW FVFW FIRENDS OF VFW FVFW FIRENDS OF VFW FIRENDS CLUB FIRENDS BASS CLUB FIRENDS CLUB FIRENDS CLUB FIRENDS CLUB FIRENDS CLUB FIRENDS CLUB FIRENDS BASSMASTERS FIRENDS CLUB FIREN	CHELAN BASS CLUB	CBC	6
COLUMBIA BASIN BASS CLUB EVERGREEN BASS CLUB EVERGREEN BASS CLUB FRIENDS OF VFW FROSTBITE INLAND EMPIRE BASS CLUB KELLOGG, VICKY LEWIS COUNTY BASS CLUB LLBC MIKE MARSHALL MEMORIAL TOURNEY MIKE MARSHALL MEMORIAL TOURNEY MT ST HELENS BASSMASTERS NORTHEND BASSMASTERS NORTHWEST BASS NWB NORTHWEST BASS NWB 6 NORTHWEST BASSMASTERS NWBM 5 OKANOGAN VALLEY BASS CLUB OVBC 7 OREGON HAWG HUNTERS OHH 1 OROVILLE MAY FESTIVAL OMF PEND OREILLE BASS CLUB POBC 1 PIERCE COUNTY BASS ANGLERS PCBA 7 POTHOLES BASS CLUB PHBC 6 PUYALLUP HAWG HUNTERS PHH 7 RAY STANLEY MEMORIAL RSM 1	CLEARWATER BASS ANGLERS	CWBA	5
EVERGREEN BASS CLUB EBC FRIENDS OF VFW FVFW 1 FROSTBITE INLAND EMPIRE BASS CLUB IEBC 7 KELLOGG, VICKY LEWIS COUNTY BASS CLUB LLBC TOURNEY MIKE MARSHALL MEMORIAL TOURNEY MIKE MARSHALL MEMORIAL TOURNEY MIKE MARSHALL MEMORIAL TOURNEY MIKE MARSHALL MEMORIAL TOURNEY MIKE MARSHALL MEMORIAL TOURNEY MIKE MARSHALL MEMORIAL TOURNEY MIKE MARSHALL MEMORIAL TOURNEY MIKE MARSHALL MEMORIAL TOURNEY MIKE MARSHALL MEMORIAL TOURNEY TOURNEY MIKE MARSHALL MEMORIAL TOURNEY MICH MEMORIAL TOURNEY TOURNEY	COASTAL BASSMASTERS	COBM	5
FRIENDS OF VFW FROSTBITE FROSTBITE FROSTBITE FROSTBITE INLAND EMPIRE BASS CLUB IEBC FRELLOGG, VICKY VK ILEWIS COUNTY BASS CLUB LCBC TO LONG LAKE BASS CLUB LLBC TO MIKE MARSHALL MEMORIAL TOURNEY MIKE MARSHALL MEMORIAL SHBM 5 NORTHEND BASSMASTERS NEBM 6 NORTHWEST BASS NWB 6 NORTHWEST BASS NWBM 5 OKANOGAN VALLEY BASS CLUB OVBC 7 OREGON HAWG HUNTERS OHH 1 PEND OREILLE BASS CLUB POBC 1 PIERCE COUNTY BASS ANGLERS POBA 7 POTHOLES BASS CLUB PHBC 6 PUYALLUP HAWG HUNTERS PHH 7 RAY STANLEY MEMORIAL RSM 1	COLUMBIA BASIN BASS CLUB	CBBC	6
FROSTBITE INLAND EMPIRE BASS CLUB IEBC 7 KELLOGG, VICKY VK 1 LEWIS COUNTY BASS CLUB LONG LAKE BASS CLUB LIBC 7 MIKE MARSHALL MEMORIAL TOURNEY MIKE MARSHALL MEMORIAL SHBM 5 NORTHEND BASSMASTERS NWBM 6 NORTHWEST BASS NWB 6 NORTHWEST BASS NWBM 5 OKANOGAN VALLEY BASS CLUB OVBC 7 OREGON HAWG HUNTERS OHH 1 OROVILLE MAY FESTIVAL OMF 1 PEND OREILLE BASS CLUB POBC 1 PIERCE COUNTY BASS ANGLERS PCBA 7 POTHOLES BASS CLUB PHBC 6 PUYALLUP HAWG HUNTERS PHH 7 RAY STANLEY MEMORIAL RSM 1	EVERGREEN BASS CLUB	EBC	4
INLAND EMPIRE BASS CLUB KELLOGG, VICKY KELLOGG, VICKY LEWIS COUNTY BASS CLUB LCBC TOLONG LAKE BASS CLUB MIKE MARSHALL MEMORIAL TOURNEY MIKE MARSHALL MEMORIAL SHBM 5 NORTHELONS BASSMASTERS NEBM 4 NORTHWEST BASS NWB 6 NORTHWEST BASSMASTERS NWBM 5 OKANOGAN VALLEY BASS CLUB OVBC 7 OREGON HAWG HUNTERS OHH 1 OROVILLE MAY FESTIVAL OMF 1 PEND OREILLE BASS CLUB POBC 1 PIERCE COUNTY BASS ANGLERS PCBA 7 POTHOLES BASS CLUB PHBC 6 PUYALLUP HAWG HUNTERS PHH 7 RAY STANLEY MEMORIAL RSM 1	FRIENDS OF VFW	FVFW	1
KELLOGG, VICKY LEWIS COUNTY BASS CLUB LCBC LONG LAKE BASS CLUB LLBC MIKE MARSHALL MEMORIAL TOURNEY MMMT MT ST HELENS BASSMASTERS NORTHEND BASSMASTERS NORTHWEST BASS NORTHWEST BASS NORTHWEST BASSMASTERS NWB OKANOGAN VALLEY BASS CLUB OVBC OREGON HAWG HUNTERS OHH OROVILLE MAY FESTIVAL OMF PEND OREILLE BASS CLUB POBC PIERCE COUNTY BASS ANGLERS POTHOLES BASS CLUB PHBC 6 PUYALLUP HAWG HUNTERS PHH 7 RAY STANLEY MEMORIAL RSM 1	FROSTBITE	FB	1
LEWIS COUNTY BASS CLUB LONG LAKE BASS CLUB LLBC MIKE MARSHALL MEMORIAL TOURNEY MMMT MT ST HELENS BASSMASTERS NORTHEND BASSMASTERS NORTHWEST BASS NORTHWEST BASS NORTHWEST BASSMASTERS NWBM 5 OKANOGAN VALLEY BASS CLUB OVBC 7 OREGON HAWG HUNTERS OHH 1 OROVILLE MAY FESTIVAL OMF PEND OREILLE BASS CLUB POBC 1 PIERCE COUNTY BASS ANGLERS POBA 7 POTHOLES BASS CLUB PHBC 6 PUYALLUP HAWG HUNTERS PHH 7 RAY STANLEY MEMORIAL RSM 1	INLAND EMPIRE BASS CLUB	IEBC	7
LONG LAKE BASS CLUB LLBC MIKE MARSHALL MEMORIAL TOURNEY MMMT 1 MT ST HELENS BASSMASTERS NORTHEND BASSMASTERS NORTHEND BASSMASTERS NEBM 4 NORTHWEST BASS NWB 6 NORTHWEST BASSMASTERS NWBM 5 OKANOGAN VALLEY BASS CLUB OVBC 7 OREGON HAWG HUNTERS OHH 1 OROVILLE MAY FESTIVAL OMF PEND OREILLE BASS CLUB POBC 1 PIERCE COUNTY BASS ANGLERS POBC 1 POTHOLES BASS CLUB PHBC 6 PUYALLUP HAWG HUNTERS PHH 7 RAY STANLEY MEMORIAL RSM 1	KELLOGG, VICKY	VK	1
MIKE MARSHALL MEMORIAL TOURNEY MT ST HELENS BASSMASTERS NORTHEND BASSMASTERS NORTHWEST BASS NORTHWEST BASS NORTHWEST BASSMASTERS NWBM 5 OKANOGAN VALLEY BASS CLUB OVBC 7 OREGON HAWG HUNTERS OHH 1 OROVILLE MAY FESTIVAL OMF PEND OREILLE BASS CLUB POBC PIERCE COUNTY BASS ANGLERS POTHOLES BASS CLUB PHBC PUYALLUP HAWG HUNTERS PHH 7 RAY STANLEY MEMORIAL RSM 1	LEWIS COUNTY BASS CLUB	LCBC	7
MT ST HELENS BASSMASTERS NORTHEND BASSMASTERS NORTHWEST BASS NORTHWEST BASS NORTHWEST BASSMASTERS NORTHWEST BASSMASTERS NORTHWEST BASSMASTERS NORTHWEST BASSMASTERS NORTHWEST BASSMASTERS NOREGON VALLEY BASS CLUB OVBC 7 OREGON HAWG HUNTERS OHH 1 OROVILLE MAY FESTIVAL OMF PEND OREILLE BASS CLUB POBC PIERCE COUNTY BASS ANGLERS POBA 7 POTHOLES BASS CLUB PHBC 6 PUYALLUP HAWG HUNTERS PHH 7 RAY STANLEY MEMORIAL RSM 1	LONG LAKE BASS CLUB	LLBC	7
NORTHEND BASSMASTERS NEBM NORTHWEST BASS NWB NORTHWEST BASSMASTERS NWBM SOKANOGAN VALLEY BASS CLUB OVBC OREGON HAWG HUNTERS OHH 1 OROVILLE MAY FESTIVAL OMF PEND OREILLE BASS CLUB POBC PIERCE COUNTY BASS ANGLERS POTHOLES BASS CLUB PHBC OROVILLE HAWG HUNTERS	MIKE MARSHALL MEMORIAL TOURNEY	MMMT	1
NORTHWEST BASS NORTHWEST BASSMASTERS NWBM SOKANOGAN VALLEY BASS CLUB OVBC OREGON HAWG HUNTERS OHH 1 OROVILLE MAY FESTIVAL OMF PEND OREILLE BASS CLUB POBC PIERCE COUNTY BASS ANGLERS POTHOLES BASS CLUB PHBC OROVILLE HAWG HUNTERS PHBC OROVILLE BASS CLUB OROVILLE BASS CLUB OROVILLE BASS CLUB PHBC OROVILLE BASS CLUB OR	MT ST HELENS BASSMASTERS	SHBM	5
NORTHWEST BASSMASTERS OKANOGAN VALLEY BASS CLUB OVBC OREGON HAWG HUNTERS OHH 1 OROVILLE MAY FESTIVAL OMF PEND OREILLE BASS CLUB PIERCE COUNTY BASS ANGLERS POTHOLES BASS CLUB PHBC OF PUYALLUP HAWG HUNTERS PHH 7 RAY STANLEY MEMORIAL RSM 1	NORTHEND BASSMASTERS	NEBM	4
OKANOGAN VALLEY BASS CLUB OVBC OREGON HAWG HUNTERS OHH 1 OROVILLE MAY FESTIVAL OMF PEND OREILLE BASS CLUB PIERCE COUNTY BASS ANGLERS POTHOLES BASS CLUB PUYALLUP HAWG HUNTERS PHH 7 RAY STANLEY MEMORIAL OVBC 7 POBC 1 POBC 1 PHBC 6 PHH 7 RAY STANLEY MEMORIAL RSM 1	NORTHWEST BASS	NWB	6
OREGON HAWG HUNTERS OROVILLE MAY FESTIVAL OMF PEND OREILLE BASS CLUB PIERCE COUNTY BASS ANGLERS POTHOLES BASS CLUB PHBC PUYALLUP HAWG HUNTERS PHH 7 RAY STANLEY MEMORIAL RSM 1	NORTHWEST BASSMASTERS	NWBM	5
OROVILLE MAY FESTIVAL OMF PEND OREILLE BASS CLUB PIERCE COUNTY BASS ANGLERS POTHOLES BASS CLUB PHBC PUYALLUP HAWG HUNTERS PHH 7 RAY STANLEY MEMORIAL RSM 1	OKANOGAN VALLEY BASS CLUB	OVBC	7
PEND OREILLE BASS CLUB POBC 1 PIERCE COUNTY BASS ANGLERS PCBA 7 POTHOLES BASS CLUB PHBC 6 PUYALLUP HAWG HUNTERS PHH 7 RAY STANLEY MEMORIAL RSM 1	OREGON HAWG HUNTERS	ОНН	1
PIERCE COUNTY BASS ANGLERS PCBA 7 POTHOLES BASS CLUB PHBC PUYALLUP HAWG HUNTERS PHH 7 RAY STANLEY MEMORIAL RSM 1	OROVILLE MAY FESTIVAL	OMF	1
POTHOLES BASS CLUB PHBC 6 PUYALLUP HAWG HUNTERS PHH 7 RAY STANLEY MEMORIAL RSM 1	PEND OREILLE BASS CLUB	POBC	1
PUYALLUP HAWG HUNTERS PHH 7 RAY STANLEY MEMORIAL RSM 1	PIERCE COUNTY BASS ANGLERS	PCBA	7
RAY STANLEY MEMORIAL RSM 1	POTHOLES BASS CLUB	PHBC	6
TOTAL CONTROL OF THE PART OF T	PUYALLUP HAWG HUNTERS	РНН	7
SKAGIT VALLEY BASS ANGLERS SVBA 7	RAY STANLEY MEMORIAL	RSM	1
	SKAGIT VALLEY BASS ANGLERS	SVBA	7

Table 3. Contest sponsors and number of contests per sponsor for bass fishing contests held in Washington State, 2005. (Continued)

SPONSOR	ABBREVIATION	NO. OF CONTESTS
SPOKANE VALLEY MARINE	SVM	1
US ANGLER'S CHOICE (WA)	USAC	5
WA STATE B.A.S.S. FEDERATION	WSBF	4
WASHINGTON BASS ASSOCIATION.	WBA	6
WASHINGTON RIVER RUNNERS	WRR	1
WESTERN BASS CLUB	WBC	7
WESTERN STAR	WS	1

Walleye Contests

Six walleye contests were held in 2005, one each sponsored by Big Wally's (BW), Central Washington Fish Advisory Committee (CWFAC), Lower Columbia Walleye Club (LCWC), The Meseberg Family (TMF), Lake Roosevelt Walleye Club (LRWC), the Spokane Walleye Club (SWC).

Location

Bass Contests

Bass fishing contests were held on 48 different waters in 2005. The greatest number of contests in 2005 were held on Banks Lake (20), Columbia River (31), Potholes Reservoir (15), Lake Washington (11), and Lake Whatcom (10) (Tables 4a and 4b). Please refer to the attached Appendixes for a complete summary of all bass and walleye fishing contest activities in 2005.

Table 4a. Washington waters with high levels of bass contest activity, 1990-2000. ¹includes below Bonneville Dam, Bonneville Lake, Lake Celilo, Lake Entiat, Lake Pateros, Priest Rapids Lake, Lake Roosevelt, Lake Umatilla, Lake Wallula, and Wanapum Lake. ²includes Boundary Reservoir and Box Canyon Reservoir. ³includes Lake Bryan, Lower Granite Lake, Lake Herbert G. West, and Lake Sacajawea.

Water	1990	1991	1992	1993	1994	1995	1996	1997	1998	1999	2000
Banks Lake	17	16	17	17	18	21	19	19	19	16	18
Columbia River ¹	17	21	18	24	19	37	17	21	20	22	36
Duck Lake	2	3	4	4	3	4	8	6	6	7	5
Long Lake (Spokane)	4	1	0	0	7	1	1	1	4	3	6
Moses Lake	6	4	3	5	7	6	1	1	1	4	6
Pend Oreille River ²	3	3	1	3	3	3	4	1	5	5	5
Potholes Reservoir	16	18	17	14	19	18	21	11	10	8	12
Riffe Lake	0	0	4	8	7	3	7	8	14	4	9
Lake Sammamish	7	7	7	7	6	7	9	6	8	5	7
Silver Lake (Cowlitz)	11	9	8	5	9	10	9	8	9	4	3
Snake River ³	18	5	4	9	10	10	1	2	4	6	4
Lake Washington	2	0	1	4	1	4	4	10	11	11	11
Whatcom Lake	1	2	6	5	6	2	10	9	12	10	9
Totals	104	89	90	105	115	126	111	103	123	105	131

Table 4b. Washington waters with high levels of bass contest activity, 2001-2005. ¹includes below Bonneville Dam, Bonneville Lake, Lake Celilo, Lake Entiat, Lake Pateros, Priest Rapids Lake, Lake Roosevelt, Lake Umatilla, Lake Wallula, and Wanapum Lake. ²includes Boundary Reservoir and Box Canyon Reservoir. ³includes Lake Bryan, Lower Granite Lake, Lake Herbert G. West, and Lake Sacajawea.

Water	2001	2002	2003	2004	2005
Banks Lake	20	18	17	15	20
Columbia River ¹	33	27	38	32	31
Duck Lake	6	9	4	5	6
Long Lake (Spokane)	6	6	7	7	6
Moses Lake	2	2	1	3	1
Pend Oreille River ²	6	7	5	4	7
Potholes Reservoir	13	13	16	16	15
Riffe Lake	6	9	7	6	5
Lake Sammamish	9	8	12	7	10
Silver Lake (Cowlitz)	4	5	9	7	5
Snake River ³	11	9	7	8	8
Lake Washington	12	15	13	9	11
Whatcom Lake	8	8	10	9	10
Totals	136	136	146	128	135

Walleye Contests

One walleye contest each was held on Banks Lake, Moses Lake, and Potholes Reservoir. Two walleye contests were held on the Columbia River (below Bonneville Dam, Lake Roosevelt).

Timing

Bass Contests

At least one bass fishing contest was held during every month except January, February, and December in 2005 (Figure 1). Most of the contest activity occurred between April and September, which is consistent with previous years. The highest level of contest activity was recorded in May (32), followed by June (29 each), April (24), July and August (23 each), and September (22). This pattern is slightly different from last year, but the pattern of contest activity has remained very similar since the mid-1980s.

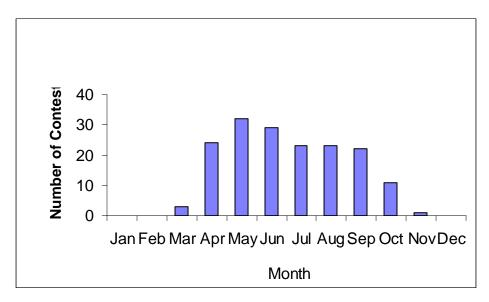


Figure 1. Number and monthly distribution of bass contests held in Washington State, 2005.

Walleye Contests

Walleye fishing contests in 2005 were held in the months of April (1), May (1), June (2), August (1), and September (1).

Total Catch

Bass Contests

The total number of bass (largemouth and smallmouth combined) weighed in at all contests held in Washington during 2005 was 21,343. All the contests were able to provide the number of largemouth and smallmouth bass weighed in respectively, when both species were encountered. Unfortunately, many of these contests were unable to provide a total weight for each species and therefore reported a combined total weight. For those contests that were able to report separate total weights for largemouth bass and smallmouth bass, data was available for 15,171 bass. Eighty percent (12,172) were smallmouth bass and 20% were largemouth bass (2,999). The 2005 catch marks the 14th time in 26 years that the catch of smallmouth bass exceeded that of largemouth bass. Prior to 1988, contest relative abundance favored largemouth bass (Figure 2). The percentage of smallmouth bass relative to largemouth bass caught by contest anglers has increased dramatically since the late 1980s, and has been dominant since 1996.

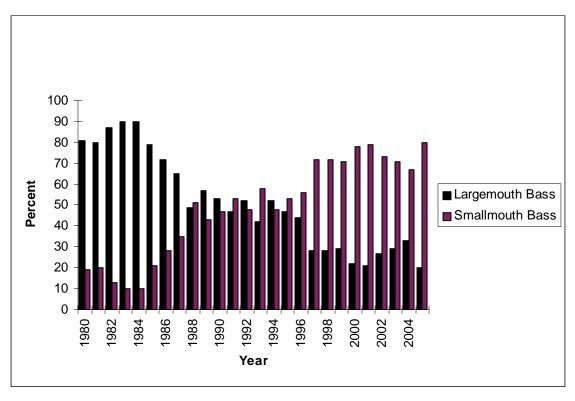


Figure 2. Historical catch of largemouth and smallmouth bass by percentage, from bass fishing contests held in Washington, 1980-2005.

Walleye Contests

A total of 3,787 walleye were caught in 2005 (Table 5), which is up from the number reported in 2004.

Table 5. Total number of walleye caught in fishing contests held in Washington State, 1994 - 2005 by body of water and overall. *based on two contests.

		Columbia River				
Year	Banks	(below Bonneville Dam)	Moses	Potholes	Roosevelt	Total
1994			20		639	659
1995			47	156	905	1108
1996	159			140	827	1126
1997						1474
1998	183		203	30	591	1018
1999	191	46	214	104	1604*	2159
2000	386	24	212	9	788	1419
2001	268	56	74	117	992	1447
2002	603	86	529	822	1787	3827
2003	208	135	441*	901	1139	2824
2004	280	125	608	612	1465	3090
2005	781	89	607	607	1703	3787

Fish Size

Bass Contests

The average size for all bass weighed from fishing contests held in Washington State in 2005 was 3.19 pounds (Table 6). This combined average of largemouth bass and smallmouth bass was slightly more than 1.5 times higher than last year's average. The largest largemouth bass weighed in during 2005 was 9.42 pounds and it was caught in Terrell Lake, Whatcom County. The largest smallmouth bass weighed in during 2005 was 7.19 pounds and it was caught in Lake Washington, King County.

Table 6. Average combined weights reported from largemouth bass and smallmouth bass fishing contests held in Washington State, 1980-2005.

Year	Average Weight	Year	Average Weight	Year	Average Weight
1980	1.64	1990	1.59	2000	1.23
1981	1.18	1991	1.74	2001	1.95
1982	1.67	1992	1.85	2002	2.14
1983	1.84	1993	1.54	2003	1.94
1984	1.91	1994	1.76	2004	1.94
1985	2.16	1995	1.65	2005	3.19
1986	1.69	1996	2.03		
1987	1.83	1997	2.02		
1988	1.80	1998	1.96		
1989	1.82	1999	1.29		

Walleye Contests

The average weight for all walleye weighed from fishing contests held in Washington in 2005 was 2.06 pounds (Table 7). The average weight of walleye caught in Banks Lake was 1.96 pounds, in the Columbia River (below Bonneville Dam) was 5.45 pounds, in Moses Lake it was 3.05 pounds, in Potholes Reservoir it was 2.42 pounds, and in Lake Roosevelt it was 1.46 pounds. The weight of the largest size walleye recorded was 12.88 pounds and it was caught in Lake Roosevelt (Ferry, Grant, Lincoln, Okanogan, and Stevens Cos.). The weight of the smallest walleye recorded was 0.86 pounds and was also caught in Lake Roosevelt.

The average weight of walleye caught in Banks Lake in 2005 is down from 2.55 pounds in 2004. The average weight of walleye caught in the Columbia River (below Bonneville Dam) is up from 4.47 pounds in 2004. The average weight of walleye caught in Moses Lake is about the same as in 2004 (3.07 pounds). The average weight of walleye caught in Potholes Reservoir is down from 2.58 pounds in 2004. The average weight of walleye caught in Lake Roosevelt was almost the same as in 2004 (1.49 pounds).

Table 7. Annual average weight for walleye fishing contests held in Washington State, 1994-2005, by body of water and overall.

Year	Banks	Columbia River (below Bonneville Dam)	Moses	Potholes	Roosevelt	Total
1994		no contest	3.31	1.33	1.33	1.39
1995		no contest	4.19	3.77	no data	3.87
1996	4.64	no contest	no contest	2.87	1.34	2.00
1997	3.38	no contest	2.55	2.99	1.43	
1998	3.96	3.00	3.01	3.32	1.77	2.47
1999	2.68	4.61	2.86	3.36	no data	2.92
2000	2.70	5.21	2.78	3.86		2.84
2001	2.97	3.45	3.84	4.65	1.95	2.47
2002	2.32	4.46	3.01	2.60	1.57	2.17
2003	3.04	5.61	2.73	2.50	1.69	1.86
2004	2.55	4.47	3.07	2.58	1.49	1.50
2005	1.96	5.45	3.05	3.05	1.46	2.06

Catch Rate

Bass Contests

The overall average combined catch rate for largemouth bass and smallmouth bass for bass fishing contests held in Washington State in 2005 was 0.24 fish per hour (Table 8), which was very similar to last year's catch rate.

Table 8. Average combined annual catch rates from largemouth bass and smallmouth bass fishing contests held in Washington State, 1980-2005.

Year	Catch Rate	Year	Catch Rate	Year	Catch Rate
1980	0.19	1990	0.13	2000	0.18
1981	0.21	1991	0.15	2001	0.23
1982	0.20	1992	0.22	2002	0.23
1983	0.16	1993	0.21	2003	0.29
1984	0.13	1994	0.22	2004	0.23
1985	0.08	1995	0.20	2005	0.24
1986	0.11	1996	0.25		
1987	0.13	1997	0.18		
1988	0.15	1998	0.18		
1989	0.16	1999	0.17		

Walleye Contests

The average catch rate (ACPUE) for all contests in 2005 was 0.22 fish per hour (Table 9). This was a bit higher that what was reported in 2004. The ACPUE for Banks Lake was 0.24 fish per hour, which was almost 3 times the rate of last year. The ACPUE for the Columbia River (below Bonneville Dam) was 0.08 fish per hour, which was almost the same as last year. The ACPUE for Moses Lake was 0.20 fish per hour, which was very similar to the rate reported in 2004. The ACPUE for Potholes Reservoir was 0.14 fish per hour, which was also similar to the rate reported in 2004. The ACPUE for Lake Roosevelt was 0.32 fish per hour, which is slightly less than double the rate reported in 2004. However, one of the Lake Roosevelt contests in 2004 had an extremely low catch rate (.01 fish per hour). When this contest was removed from the data set, the catch rate increased to 0.027 fish per hour, which is slightly less than this year's rate.

Table 9. Annual average catch rates for walleye contests held in Washington State, 1994-2005 by body of water and overall.

Year	Banks	Columbia River (below Bonneville Dam)	Moses	Potholes	Roosevelt	Total
1994	no contest	no contest	0.03	no contest	0.25	0.20
1995	no contest	no contest	0.08	0.10	0.27	0.20
1996	0.07	no contest	no contest	0.10	0.30	0.17
1997	no data	no data	no data	no data	no data	no data
1998	0.09	no contest	no contest	0.05	0.54	0.26
1999	0.09	0.05	0.10	0.09	0.07	0.22
2000	0.14	0.03	0.18	0.02	0.37	0.19
2001	0.08	0.07	0.03	0.06	0.36	0.13
2002	0.15	0.13	0.16	0.32	1.21	0.31
2003	0.06	0.16	0.26	0.55	0.37	0.29
2004	0.09	0.09	0.19	0.12	0.27	0.19
2005	0.24	0.08	0.20	0.14	0.32	0.22

Percent Released

Bass Contests

A total of 98.9% of all bass weighed in during contests held in 2005 were released alive and reported in good condition. This percentage was just about the same as year's figure (98.5%), but slightly above the 25-year average. Live release rates for smallmouth bass are nearly always lower than those for largemouth bass, presumably due to a higher incidence of handling mortality. However, when the survival rates for largemouth bass and smallmouth bass were compared since 1996, there was not a noticeable difference overall (Table 10).

Table 10. Percent survival (nearest whole percentage) for largemouth bass and smallmouth bass combined 1980-2005 and percent survival for largemouth and smallmouth bass 1996-2005.

L	argemouth and Smallmouth	Largemouth	Smallmouth
Year	Percent Survival	% Survival	% Survival
1980	91	NO DATA	NO DATA
1981	87	NO DATA	NO DATA
1982	94	NO DATA	NO DATA
1983	96	NO DATA	NO DATA
1984	98	NO DATA	NO DATA
1985	96	NO DATA	NO DATA
1986	98	NO DATA	NO DATA
1987	98	NO DATA	NO DATA
1988	NO DATA	NO DATA	NO DATA
1989	99	NO DATA	NO DATA
1990	99	NO DATA	NO DATA
1991	91	NO DATA	NO DATA
1992	99	NO DATA	NO DATA
1993	97	NO DATA	NO DATA
1994	99	NO DATA	NO DATA
1995	98	NO DATA	NO DATA
1996	99	94	98
1997	99	96	93
1998	98	99	99
1999	99	100	98
2000	99	99	98
2001	99	99	99
2002	98	99	98
2003	98	98	99
2004	98	99	98
2005	99	99	99
Average	97	98	98

Walleye Contests

A total of 98% of all walleye weighed in during contests held in 2005 were released alive and reported in good condition (Table 11). This was the same percentage as last year and was also equal to the 10 year average.

Table 11. Percent survival (nearest whole percentage) for walleye 1995-2005.

Year	Percent Survival
1995	99
1996	99
1997	97
1998	98
1999	100
2000	99
2001	96
2002	97
2003	98
2004	98*
2005	98
Avg.	98

^{*}one contest was not catch and release and it was excluded from percent survival computations.

Prize Value

Bass Contests

The total value of prizes offered for bass fishing contests was estimated at \$346,150 in 2005, or an average of \$2,137 per contest. This was based on 162 contests. Although there were 172 contests held in 2005, information on the total value of prizes given was missing from 10 of them. This year's total amount was above last year's (\$315,552) amount and the average was slightly less than the 2004 average of \$2,337. Prize values ranged from \$0.00 to a high of \$53,584 (Lake Wallula, Benton County).

Walleye Contests

The total value of prizes offered for walleye contests in 2005 was estimated at \$172,410 or \$28,735 per contest. This total amount was down from the amount awarded in 2004 (\$182,184). The average value per contest was greater than last year's (\$26,026). Prize values ranged from a low of \$16,000 (Columbia River (below Bonneville Dam), Clark, Cowlitz, Wahkiakum, Pacific, and Skamania Cos.) to a high of \$42,000 (Banks Lake, Grant County).

Appendix 1

Summary of Bass (Largemouth and Smallmouth Data Combined) Fishing Contest Reports for Individual Waters, 2005

Contest	Water	County	Start Date	e End Date	Sponsor Abbrev.	No. of Anglers	Angler Hours	No. Caught	Weight (lbs.)	No. Released	Avg. Weight (lbs.)	CPUE	Percent Released	Prizes Awarded
210	ALDER	THURSTON	05/22/05	05/22/05	CMBC	16	128	25	35.86	25	1.43	0.20	100.0	N/A
210	112221	111011011011	00/22/00	00,22,00	020	10	120	20	22.00	-20	11.15	0.20	100.0	1,112
106	BANKS	GRANT	04/02/05	04/02/05	NWB	180	810	330	545.29	330	1.65	0.41	100.0	\$17,500
191	BANKS	GRANT	04/23/05	04/24/05	AMBA	9	162	51	77.98	51	1.53	0.31	100.0	\$810
107	BANKS	GRANT	04/23/05	04/24/05	ABAWA	156	1326	399	754.99	399	1.89	0.30	100.0	\$12,191
166	BANKS	GRANT	05/21/05	05/21/05	PHBC	34	238	105	165.70	105	1.58	0.44	100.0	\$500
58	BANKS	GRANT	05/28/05	05/30/05	WSBF	184	3100	1919	27688.68	1889	14.43	0.62	98.4	\$500
64	BANKS	GRANT	06/11/05	06/12/05	NEBM	17	272	126	179.70	124	1.43	0.46	98.4	\$350
174	BANKS	GRANT	06/25/05	06/26/05	USAC	16	144	40	79.88	40	2.00	0.28	100.0	\$924
16	BANKS	GRANT	07/09/05	07/10/05	IEBC	38	684	179	288.47	179	1.61	0.26	100.0	\$500
124	BANKS	GRANT	07/30/05	07/31/05	WBC	34	544	175	239.80	169	1.37	0.32	96.6	\$680
141	BANKS	GRANT	08/06/05	08/07/05	SHBM	20	300	120	151.50	118	1.26	0.40	98.3	\$200
46	BANKS	GRANT	08/06/05	08/07/05	SVM	89	1602	428	852.73	418	1.99	0.27	97.7	\$7,750
185	BANKS	GRANT	08/20/05	08/21/05	CCBC	20	168	126	138.97	118	1.10	0.75	93.7	\$300
54	BANKS	GRANT	09/10/05	09/11/05	EBC	10	160	84	149.19	83	1.78	0.53	98.8	\$0
170	BANKS	GRANT	09/10/05	09/10/05	PHBC	20	160	60	80.75	60	1.35	0.38	100.0	\$200
177	BANKS	GRANT	09/10/05	09/11/05	USAC	9	72	15	32.87	15	2.19	0.21	100.0	\$800
100	BANKS	GRANT	09/24/05	09/25/05	NWB	148	2573	709	1363.67	700	1.92	0.28	98.7	\$45,000
60	BANKS	GRANT	10/01/05	10/02/05	WSBF	72	1080	315	604.42	314	1.92	0.29	99.7	\$5,700
90	BANKS	GRANT	10/08/05	10/09/05	CWBC	11	176	84	112.04	84	1.33	0.48	100.0	\$70
17	BANKS	GRANT	10/08/05	10/09/05	IEBC	32	480	266	421.51	264	1.58	0.55	99.2	\$400
179	BANKS	GRANT	11/05/05	11/06/05	FB	45	585	386	727.24	385	1.88	0.66	99.7	\$9,600
Total						1144	14636	5917	34655.38	5845	5.86	0.40	98.8	\$103,975
No. of contes	sts based on					20	20	20	20	20	20	20	20	20
138	BIG	SKAGIT	03/26/05	03/27/05	BLBC	8	48	4	16.08	4	4.02	0.08	100.0	\$150
181	BLACK	THURSTON	05/21/05	05/22/05	CCBC	22	176	32	70.69	32	2.21	0.18	100.0	\$300
69	BLACK	THURSTON	06/18/05	06/19/05	LLBC	14	140	16	40.00	16	2.50	0.11	100.0	N/A
93	BLACK	THURSTON	10/08/05	10/09/05	LCBC	5	40	11	18.60	11	1.69	0.28	100.0	\$250
Total			_		_	41	356	59	129.29	59	1.69	0.28	100.0	\$550
No. of contes	sts based on					3	3	3	3	3	3	3	3	2

Contest	Water	County	Stort Date	e End Date	Sponsor Abbrev.	No. of Anglers	Angler Hours	No. Caught	Weight (lbs.)	No. Released	Avg. Weight (lbs.)	CPUE	Percent Released	Prizes Awarded
97	BONNEVILLE	SKAMANIA	06/18/05	06/19/05	LCBC	14	112	67	152.01	64	2.27	0.60	95.5	\$250
<i>,</i> ,	BOTTLEVIELE		00/10/05	00/17/03	Lebe		112	07	152.01	01	2.27	0.00	75.5	Ψ250
237	BOUNDARY	PEND OREILLE	05/14/05	05/15/05	WS	120	900	58	123.40	58	2.13	0.06	100.0	\$2,320
115	BOX CANYON	PEND OREILLE	05/01/05	05/01/05	ABAID	50	425	114	309.77	114	2.72	0.27	100.0	\$3,324
15	BOX CANYON	PEND OREILLE	05/21/05	05/22/05	IEBC	55	990	332	811.01	326	2.44	0.34	98.2	\$700
18	BOX CANYON	PEND OREILLE	06/04/05	06/05/05	IEBC	100	1800	419	1128.29	416	2.69	0.23	99.3	\$4,745
281	BOX CANYON	PEND OREILLE	06/11/05	06/12/05	CBC	4	32	18	37.72	18	2.10	0.56	100.0	\$120
162	BOX CANYON	PEND OREILLE	06/11/05	06/12/05	CWBA	22	181	96	243.98	96	2.54	0.53	100.0	\$1,000
193	BOX CANYON	PEND OREILLE	07/23/05	07/24/05	AMBA	6	108	14	28.47	14	2.03	0.13	100.0	\$374
Total						237	3536	993	2559.24	984	2.58	0.28	99.1	\$10,263
No. of con	tests based on					6	6	6	6	6	6	6	6	6
14	BRYAN	WHITMAN	04/23/05	04/24/05	IEBC	49	882	199	385.91	199	1.94	0.23	100.0	\$65
192	BRYAN	WHITMAN	05/14/05	05/14/05	AMBA	8	72	24	46.80	24	1.95	0.33	100.0	\$450
43	BRYAN	WHITMAN	06/11/05	06/11/05	PHH	14	252	65	96.84	65	1.49	0.26	100.0	\$0
Total						71	1206	288	529.55	288	1.84	0.24	100.00	\$515
No. of con	tests based on					3	3	3	3	3	3	3	3	3
30	CAMPBELL	SKAGIT	04/16/05	04/17/05	SVB	16	128	5	24.49	5	4.90	0.04	100.0	\$390
158	CELILO	KLICKITAT	09/17/05	09/18/05	CBBC	18	288	149	266.15	148	1.79	0.52	99.3	\$500
86	CHELAN	CHELAN	05/14/05	05/15/05	CWBC	11	94	50	129.24	49	2.58	0.53	98.0	\$70
279	CHELAN	CHELAN	05/21/05	05/13/05	CWBC	63	1008	271	766.12	269	2.38	0.33	99.3	\$4,940
79	CHELAN	CHELAN	06/04/05	06/05/05	OVBC	12	96	60	89.15	60	1.49	0.63	100.0	\$360
32	CHELAN	CHELAN	06/04/05	06/03/03	SVB	8	136	52	122.14	52	2.35	0.03	100.0	\$215
280	CHELAN	CHELAN	07/09/05	07/10/05	CBC	6	48	23	53.34	23	2.32	0.38	100.0	\$180
125	CHELAN	CHELAN	08/27/05	08/28/05	WBC	17	272	91	192.50	90	2.12	0.48	98.9	\$380
Total	CHLLAN	CHELAN	00/21/03	00/20/03	WDC	117	1654	547	1352.49	543	2.12	0.33	99.3	\$6,145
	tests based on					6	6	6	1352.49	543 6	6	6	99.3	ъ0,145 6
NO. OI COII	icsis baseu on					U	U	U	U	U	U	U	U	U

	June
19	2006

Contest	Water	County	Start Date	e End Date	Sponsor Abbrev.	No. of Anglers	Angler Hours	No. Caught	Weight (lbs.)	No. Released	Avg. Weight (lbs.)	CPUE	Percent Released	Prizes Awarded
135	CLEAR	SKAGIT	05/14/05	05/15/05	BLBC	6	48	13	28.02	13	2.16	0.27	100.0	\$100
113 ³	COLUMBIA RIVER (BBD) CLARK	04/19/05	04/19/05	ОНН	44	220	69	192.00	69	2.78	0.31	100.0	\$2,600
144	COLUMBIA RIVER (BBD) CLARK	06/11/05	06/12/05	SHBM	18	162	56	86.73	56	1.55	0.35	100.0	\$200
95	COLUMBIA RIVER (BBD) CLARK	07/16/05	07/17/05	LCBC	12	96	8	15.99	8	2.00	0.08	100.0	\$250
41	COLUMBIA RIVER (BBD) CLARK	08/20/05	08/20/05	PHH	18	324	80	163.02	80	2.04	0.25	100.0	\$0
Total						92	802	213	457.74	213	2.15	0.27	100.0	\$3,050
No. of c	ontests based on					4	4	4	4	4	4	4	4	4
261	DIAMOND	PEND OREILLE	08/20/05	08/20/05	POBC	9	90	28	71.92	28	2.57	0.31	100.0	\$175
81	DUCK	GRAYS HARBOI	R 04/09/05	04/10/05	COBM	14	252	29	71.15	29	2.45	0.12	100.0	\$75
182	DUCK	GRAYS HARBOR	R 04/16/05	04/17/05	CCBC	24	192	24	55.50	24	2.31	0.13	100.0	\$250
142	DUCK	GRAYS HARBOI	R 05/14/05	05/15/05	SHBM	22	330	132	245.00	132	1.86	0.40	100.0	\$200
98	DUCK	GRAYS HARBOR	R 05/21/05	05/22/05	LCBC	19	152	46	114.06	45	2.48	0.30	97.8	\$250
148	DUCK	GRAYS HARBOR	R 06/11/05	06/12/05	WBA	23	368	78	168.68	78	2.16	0.21	100.0	\$225
26	DUCK	GRAYS HARBOR	R 06/18/05	06/19/05	PCBA	9	144	19	44.52	17	2.34	0.13	89.5	N/A
Total						111	1438	328	698.91	325	2.13	0.23	99.1	\$1,000
No. of c	ontests based on					6	6	6	6	6	6	6	6	5

	٢
	Ε
	=
	3
)	<
>	

Contest	Water	County	Start Date	e End Date	Sponsor Abbrev.	No. of Anglers	Angler Hours	No. Caught	Weight (lbs.)	No. Released	Avg. Weight (lbs.)	CPUE	Percent Released	Prizes Awarded
228	ELOIKA	SPOKANE	05/15/05	05/15/05	IEBC	17	102	30	55.11	30	1.84	0.29	100.0	\$100
149	GOODWIN	SNOHOMISH	07/30/05	07/31/05	WBA	22	220	45	113.81	42	2.53	0.20	93.3	\$225
168	HERBERT G WEST	FRANKLIN	07/16/05	07/16/05	РНВС	26	208	80	73.91	80	0.92	0.38	100.0	\$600
194	LIBERTY	SPOKANE	06/18/05	06/19/05	AMBA	9	95	40	88.07	40	2.20	0.42	100.0	\$400
164	LONG	KITSAP	06/24/05	06/25/05	CWBA	21	231	114	278.21	111	2.44	0.49	97.4	\$1,230
204	LONG	SPOKANE	05/07/05	05/08/05	BA	72	1152	321	817.29	320	2.55	0.28	99.7	\$3,600
153	LONG	SPOKANE	05/14/05	05/15/05	CBBC	37	592	303	620.07	297	2.05	0.51	98.0	\$500
89	LONG	SPOKANE	07/09/05	07/10/05	CWBC	9	144	76	135.76	76	1.79	0.53	100.0	\$70
190	LONG	SPOKANE	08/20/05	08/21/05	AMBA	7	126	39	92.63	37	2.38	0.31	94.9	\$800
205	LONG	SPOKANE	08/27/05	08/28/05	BA	54	864	207	420.26	205	2.03	0.24	99.0	\$3,375
19	LONG	SPOKANE	09/10/05	09/11/05	IEBC	33	594	178	360.41	178	2.02	0.30	100.0	\$500
Total						212	3472	1124	2446.42	1113	2.18	0.32	99.0	8845.2
No. of con	tests based on					6	6	6	6	6	6	6	6	6
28	LONG	THURSTON	08/20/05	08/20/05	PCBA	7	70	13	24.62	13	1.89	0.19	100.0	\$35
160	LOWER GRANITE	WHITMAN	04/02/05	04/03/05	CWBA	25	250	59	133.65	59	2.27	0.24	100.0	\$720
161	LOWER GRANITE	WHITMAN	04/16/05	04/17/05	CWBA	31	310	67	142.02	67	2.12	0.22	100.0	\$920
116	LOWER GRANITE	WHITMAN	06/11/05	06/11/05	ABAID	38	380	68	119.33	68	1.75	0.18	100.0	\$2,811
159	LOWER GRANITE	WHITMAN	09/24/05	09/25/05	CWBA	29	290	48	107.49	48	2.24	0.17	100.0	\$840
Total						123	1230	242	502.49	242	2.08	0.20	100.0	\$5,291
No. of con	tests based on					4	4	4	4	4	4	4	4	4

Contest	Water	County	Start Date	e End Date	Sponsor Abbrev.	No. of Anglers	Angler Hours	No. Caught	Weight (lbs.)	No. Released	Avg. Weight (lbs.)	CPUE	Percent Released	Prizes Awarded
82	MASON	MASON	05/14/05	05/15/05	COBM	10	160	26	69.75	26	2.68	0.16	100.0	\$100
278	MOSES	GRANT	05/14/05	05/15/05	CBC	7	56	34	110.50	33	3.25	0.61	97.1	\$210
78	OSOYOOS	OKANOGAN	05/07/05	05/08/05	OVBC	28	266	63	217.35	62	3.45	0.24	98.4	\$840
172	OSOYOOS	OKANOGAN	05/14/05	05/14/05	OMF	26	234	65	233.24	63	3.59	0.28	96.9	\$845
Total						54	500	128	450.59	125	3.52	0.26	97.7	\$1,685
No. of cont	ests based on					2	2	2	2	2	2	2	2	2
74	PALMER	OKANOGAN	06/25/05	06/26/05	OVBC	20	180	43	109.03	42	2.54	0.24	97.7	\$600
304	PALMER	OKANOGAN	09/10/05	09/11/05	MMMT	16	128	40	66.78	40	1.67	0.31	100.0	\$600
Total						36	308	83	175.81	82	2.12	0.27	98.8	\$1,200
No. of cont	ests based on					2	2	2	2	2	2	2	2	2
77	PATEROS	OKANOGAN	04/23/05	04/24/05	OVBC	22	176	38	109.50	38	2.88	0.22	100.0	\$660
88	PATEROS	OKANOGAN	06/25/05	06/26/05	CWBC	17	136	70	100.20	66	1.43	0.51	94.3	\$70
75	PATEROS	OKANOGAN	07/09/05	07/10/05	OVBC	24	216	60	127.84	60	2.13	0.28	100.0	\$720
308	PATEROS	OKANOGAN	07/16/05	07/16/05	RSM	10	100	25	69.50	24	2.78	0.25	96.0	\$1,000
Total						73	628	193	407.04	188	2.11	0.31	97.4	\$2,450
No. of contests based on						4	4	4	4	4	4	4	4	4

		ے
		une
		(1)
		7
- 1	``	≥
i	3	8
		_

Contest	Water	County	Start Date	e End Date	Sponsor Abbrev.	No. of Anglers	Angler Hours	No. Caught	Weight (lbs.)	No. Released	Avg. Weight (lbs.)	CPUE	Percent Released	Prizes Awarded
165	POTHOLES	GRANT	04/16/05	04/17/05	PHBC	234	3276	724	1703.92	724	2.35	0.22	100.0	\$5,000
143	POTHOLES	GRANT	04/23/05	04/24/05	SHBM	26	377	96	195.00	94	2.03	0.25	97.9	\$250
175	POTHOLES	GRANT	05/14/05	05/15/05	USAC	26	234	64	161.96	62	2.53	0.27	96.9	\$1,540
122	POTHOLES	GRANT	05/21/05	05/22/05	WBC	36	576	273	549.95	263	2.01	0.47	96.3	\$760
110	POTHOLES	GRANT	06/18/05	06/19/05	ABAWA	186	1674	395	977.82	388	2.48	0.24	98.2	\$6,000
167	POTHOLES	GRANT	06/18/05	06/18/05	PHBC	32	256	77	148.66	77	1.93	0.30	100.0	\$800
83	POTHOLES	GRANT	06/25/05	06/26/05	COBM	12	192	66	147.20	64	2.23	0.34	97.0	\$100
73	POTHOLES	GRANT	06/25/05	06/26/05	NWBM	14	224	67	132.34	66	1.98	0.30	98.5	\$70
102	POTHOLES	GRANT	07/09/05	07/09/05	NWB	174	1653	390	937.51	388	2.40	0.24	99.5	\$17,440
59	POTHOLES	GRANT	07/16/05	07/17/05	WSBF	84	1344	461	1203.77	458	2.61	0.34	99.3	\$1,000
282	POTHOLES	GRANT	08/06/05	08/07/05	CBC	10	80	40	82.70	40	2.07	0.50	100.0	\$300
63	POTHOLES	GRANT	08/13/05	08/14/05	NEBM	16	256	86	183.08	83	2.13	0.34	96.5	\$300
150	POTHOLES	GRANT	08/13/05	08/14/05	WBA	22	352	134	304.72	128	2.27	0.38	95.5	\$225
72	POTHOLES	GRANT	09/10/05	09/11/05	LLBC	50	300	120	213.40	120	1.78	0.40	100.0	\$2,000
40	POTHOLES	GRANT	09/17/05	09/18/05	PHH	26	416	157	327.06	154	2.08	0.38	98.1	\$0
Total						948	11210	3150	7269.09	3109	2.31	0.28	98.7	\$35,785
No. of cont	ests based on					15	15	15	15	15	15	15	15	15
169	PRIEST RAPIDS	GRANT	08/13/05	08/13/05	РНВС	21	168	64	124.20	64	1.94	0.38	100.0	\$800
99	RIFFE	LEWIS	04/30/05	05/01/05	LCBC	48	386	33	75.22	33	2.28	0.09	100.0	\$250
183	RIFFE	LEWIS	06/18/05	06/19/05	CCBC	24	176	55	98.06	51	1.78	0.31	92.7	\$300
123	RIFFE	LEWIS	06/25/05	06/26/05	WBC	29	464	212	255.02	209	1.20	0.46	98.6	\$450
53	RIFFE	LEWIS	07/23/05	07/24/05	EBC	13	195	96	129.50	94	1.35	0.49	97.9	\$0
145	RIFFE	LEWIS	09/10/05	09/10/05	SHBM	24	192	78	89.38	77	1.15	0.41	98.7	\$225
Total						138	1413	474	647.18	464	1.37	0.34	97.9	\$1,225
No. of cont	ests based on					5	5	5	5	5	5	5	5	5

	June
23	2006

Q	W	G	GL 48	F 15 /	Sponsor	No. of	Angler	No.	Weight	No.	Avg. Weight	CDVIE	Percent	Prizes
Contest 65	Water ROOSEVELT	County SPOKANE	04/23/05	04/24/05	Abbrev. NEBM	Anglers 14	Hours 224	Caught 132	(lbs.) 171.33	Released 132	(lbs.) 1.30	0.59	Released 100.0	Awarded \$220
146	ROOSEVELT	SPOKANE	04/23/05	04/24/05	WBA	14 19	304	179	259.60	179	1.30	0.59	100.0	\$220 \$225
235	ROOSEVELT	SPOKANE		05/15/05	NWBM	19	162					0.39		\$223 \$60
264	ROOSEVELT	SPOKANE	05/14/05 06/25/05	05/15/05	AMBA	34	612	115 201	160.38 259.57	114 200	1.39 1.29	0.71	99.1 99.5	\$220
101	ROOSEVELT	SPOKANE	08/13/05	08/13/05	NWB	128	1248	330	506.79	323	1.29	0.33	99.5 97.9	
														\$14,670
84	ROOSEVELT	SPOKANE	09/17/05	09/18/05	COBM	7	105	70	103.35	70	1.48	0.67	100.0	\$100
Total						214	2655	1027	1461.02	1018	1.42	0.39	99.1	\$15,495
No. of conte	ests based on					6	6	6	6	6	6	6	6	6
277	ROSES	CHELAN	04/23/05	04/24/05	CBC	9	72	34	92.36	33	2.72	0.47	97.1	\$270
87	ROSES	CHELAN	06/11/05	06/12/05	CWBC	17	136	46	83.65	46	1.82	0.34	100.0	\$70
Total						26	208	80	176.01	79	1.82	0.34	100.0	\$340
No. of conte	ests based on					2	2	2	2	2	2	2	2	2
124	CAMICII	WHATCOM	06/04/05	06/05/05	DI DC		40	10	22.77	10	1.02	0.29	100.0	¢100
134	SAMISH	WHATCOM	06/04/05	06/05/05	BLBC	6	48	18	32.77	18	1.82	0.38	100.0	\$100
34	SAMISH	WHATCOM	08/13/05	08/14/05	SVB	10	100	20	31.67	19	1.58	0.20	95.0	\$275
Total						16	148	38	64.44	37	1.70	0.26	97.4	\$375
No. of conte	ests based on					2	2	2	2	2	2	2	2	2
108	SAMMAMISH	KING	03/19/05	03/20/05	ABAWA	112	1960	86	228.09	83	2.65	0.04	96.5	\$6,945
45	SAMMAMISH	KING	04/09/05	04/10/05	PHH	105	1890	148	379.37	148	2.56	0.08	100.0	\$5,200
147	SAMMAMISH	KING	05/07/05	05/07/05	WBA	20	180	67	177.16	65	2.64	0.37	97.0	\$338
68	SAMMAMISH	KING	05/21/05	05/21/05	LLBC	13	130	27	60.00	27	2.22	0.21	100.0	N/A
52	SAMMAMISH	KING	06/11/05	06/12/05	EBC	17	213	80	141.72	78	1.77	0.38	97.5	\$0
112	SAMMAMISH	KING	07/23/05	07/24/05	ABAWA	68	627	140	328.54	136	2.35	0.22	97.1	\$5,061
96	SAMMAMISH	KING	08/13/05	08/14/05	LCBC	8	64	9	16.52	9	1.84	0.14	100.0	\$250
212	SAMMAMISH	KING	08/28/05	08/28/05	CMBC	19	152	67	257.29	67	3.84	0.44	100.0	\$0
186	SAMMAMISH	KING	09/24/05	09/25/05	CCBC	18	144	47	76.00	47	1.62	0.33	100.0	\$350
120	SAMMAMISH	KING	10/01/05	10/01/05	WBC	23	368	52	102.10	52	1.96	0.14	100.0	\$360
Total			_	_		403	5728	723	1766.79	712	2.44	0.13	98.5	\$6,021
No. of conte	ests based on					10	10	10	10	10	10	10	10	9

Contest	Water	County	Start Dat	e End Date	Sponsor Abbrev.	No. of Anglers	Angler Hours	No. Caught	Weight (lbs.)	No. Released	Avg. Weight (lbs.)	CPUE	Percent Released	Prizes Awarded
71	SCOOTENEY	FRANKLIN	08/20/05	08/21/05	LLBC	9	136	59	60.00	57	1.02	0.43	96.6	N/A
29	SCOOTENEY	FRANKLIN	09/24/05	09/25/05	PCBA	9	90	12	24.41	12	2.03	0.13	100.0	\$45
Total						18	226	71	84.41	69	1.19	0.31	97.2	\$45
No. of cont	tests based on					2	2	2	2	2	2	2	2	1
180	SILVER	COWLITZ	03/19/05	03/20/05	CCBC	89	712	39	122.99	39	3.15	0.05	100.0	\$2,800
23	SILVER	COWLITZ	04/17/05	04/17/05	PCBA	6	60	15	46.63	15	3.11	0.25	100.0	N/A
121	SILVER	COWLITZ	04/23/05	04/24/05	WBC	17	272	75	202.74	75	2.70	0.28	100.0	\$340
44	SILVER	COWLITZ	05/14/05	05/15/05	PHH	25	500	111	246.68	111	2.22	0.22	100.0	\$0
94	SILVER	COWLITZ	09/24/05	09/25/05	LCBC	10	80	18	30.98	18	1.72	0.23	100.0	\$250
Total						147	1624	258	650.02	258	2.52	0.16	100.0	\$590
No. of cont	tests based on					5	5	5	5	5	5	5	5	4
24	SPANAWAY	PIERCE	04/03/05	04/03/05	PCBA	5	50	2	10.01	2	5.01	0.04	100.0	N/A
70	ST CLAIR	THURSTON	07/30/05	07/30/05	LLBC	7	70	34	24.00	34	0.71	0.49	100.0	N/A
31	STEVENS	SNOHOMISH	05/21/05	05/22/05	SVB	10	90	33	106.68	33	3.23	0.37	100.0	\$300
234	TERRELL	WHATCOM	04/16/05	04/17/05	NWBM	12	96	33	147.00	33	4.45	0.34	100.0	\$50
293	UMATILLA	KLICKITAT	07/23/05	07/24/05	FVFW	44	416	360	323.38	358	0.90	0.87	99.4	\$636
156	UMATILLA	KLICKITAT	08/13/05	08/14/05	CBBC	40	680	356	544.54	350	1.53	0.52	98.3	\$200
Total						84	1096	716	867.92	708	1.21	0.65	98.9	\$836
No. of cont	tests based on					2	2	2	2	2	2	2	2	2

Contest	Water	County	Start Date	e End Date	Sponsor Abbrev.	No. of Anglers	Angler Hours	No. Caught	Weight (lbs.)	No. Released	Weight (lbs.)	CPUE	Percent Released	Prizes Awarded
152	WALLULA	BENTON	04/16/05	04/17/05	CBBC	43	770	220	442.56	220	2.01	0.29	100.0	\$500
51	WALLULA	BENTON	04/23/05	04/24/05	EBC	8	81	35	67.93	35	1.94	0.43	100.0	\$0
176	WALLULA	BENTON	04/23/05	04/24/05	USAC	16	144	36	123.90	36	3.44	0.25	100.0	\$1,223
103 ¹	WALLULA	BENTON	06/11/05	06/11/05	NWB	144	15223	293	643.05	288	2.19	0.02	98.3	\$15,296
42	WALLULA	BENTON	07/09/05	07/10/05	PHH	17	306	83	144.51	83	1.74	0.27	100.0	\$0
251	WALLULA	BENTON	07/23/05	07/23/05	WRR	24	240	51	138.68	47	2.72	0.21	92.2	\$1,320
111	WALLULA	BENTON	08/20/05	08/21/05	ABAWA	158	1580	356	831.92	356	2.34	0.23	100.0	\$11,339
173	WALLULA	BENTON	08/20/05	08/20/05	USAC	10	80	16	44.29	16	2.77	0.20	100.0	\$555
127^{2}	WALLULA	BENTON	09/10/05	09/11/05	ABA	177	1479	370	848.11	366	2.29	0.25	98.9	\$53,584
126	WALLULA	BENTON	09/24/05	09/25/05	WBC	20	320	144	239.00	144	1.66	0.45	100.0	\$420
157	WALLULA	BENTON	10/08/05	10/09/05	CBBC	35	560	178	353.39	176	1.99	0.32	98.9	\$0
Total						652	20783	1782	3877.34	1767	2.18	0.09	99.2	\$84,237
No. of contests based on						11	11	11	11	11	11	11	11	11
154	WANAPUM	GRANT	07/16/05	07/17/05	CBBC	31	310	78	149.37	78	1.92	0.25	100.0	\$500
66	WASHINGTON	KING	03/26/05	03/26/05	LLBC	7	40	4	12.37	4	3.09	0.10	100.0	\$20
57	WASHINGTON	KING	04/30/05	05/01/05	WSBF	92	1472	483	1383.18	482	2.86	0.33	99.8	\$1,000
105	WASHINGTON	KING	05/07/05	05/07/05	NWB	126	1281	281	870.27	281	3.10	0.22	100.0	\$12,220
109	WASHINGTON	KING	05/21/05	05/22/05	ABAWA	107	856	196	524.51	195	2.68	0.23	99.5	\$7,592
27	WASHINGTON	KING	07/17/05	07/17/05	PCBA	7	70	13	24.62	13	1.89	0.19	100.0	N/A
211	WASHINGTON	KING	07/31/05	07/31/05	CMBC	20	160	60	98.07	60	1.63	0.38	100.0	\$0
233	WASHINGTON	KING	09/17/05	09/18/05	NWBM	12	96	35	63.00	35	1.80	0.36	100.0	\$88
151	WASHINGTON	KING	09/24/05	09/25/05	WBA	18	207	86	164.95	86	1.92	0.42	100.0	\$225
62	WASHINGTON	KING	10/08/05	10/09/05	NEBM	18	188	33	68.22	33	2.07	0.18	100.0	\$350
36	WASHINGTON	KING	10/08/05	10/09/05	SVB	60	960	137	251.79	137	1.84	0.14	100.0	\$1,275
39	WASHINGTON	KING	10/22/05	10/23/05	PHH	95	1808	113	271.96	111	2.41	0.06	98.2	\$4,520
Total						562	7138	1441	3732.94	1437	2.59	0.20	99.7	\$6,458
No. of contests based on						11	11	11	11	11	11	11	11	10

Avg.

Contest	Water	County	Start Date	e End Date	Sponsor Abbrev.	No. of Anglers	Angler Hours	No. Caught	Weight (lbs.)	No. Released	Avg. Weight (lbs.)	CPUE	Percent Released	Prizes Awarded
136	WHATCOM	WHATCOM	04/30/05	05/01/05	BLBC	38	152	82	237.41	82	2.90	0.54	100.0	\$2,000
67	WHATCOM	WHATCOM	05/07/05	05/08/05	LLBC	11	110	49	106.00	49	2.16	0.45	100.0	N/A
25	WHATCOM	WHATCOM	05/21/05	05/22/05	PCBA	12	126	32	80.46	32	2.51	0.25	100.0	\$60
133	WHATCOM	WHATCOM	07/09/05	07/10/05	BLBC	7	96	23	50.48	23	2.19	0.24	100.0	\$250
33	WHATCOM	WHATCOM	07/23/05	07/24/05	SVB	10	100	35	70.47	35	2.01	0.35	100.0	\$275
236	WHATCOM	WHATCOM	08/13/05	08/14/05	NWBM	14	112	35	69.35	35	1.98	0.31	100.0	\$98
35	WHATCOM	WHATCOM	09/17/05	09/18/05	SVB	25	225	54	146.06	53	2.70	0.24	98.1	\$1,170
213	WHATCOM	WHATCOM	09/25/05	09/25/05	CMBC	18	144	55	91.83	55	1.67	0.38	100.0	\$0
85	WHATCOM	WHATCOM	10/08/05	10/09/05	COBM	7	98	25	54.20	25	2.17	0.26	100.0	\$70
137	WHATCOM	WHATCOM	10/29/05	10/30/05	BLBC	6	30	7	24.46	7	3.49	0.23	100.0	\$180
Total						148	1193	397	930.72	396	2.34	0.33	99.7	\$2,103
No. of conte	ests based on					10	10	10	10	10	10	10	10	9
76	WHITESTONE	OKANOGAN	04/09/05	04/10/05	OVBC	16	128	7	24.03	7	3.43	0.05	100.0	\$480
80	WHITESTONE	OKANOGAN	08/20/05	08/21/05	OVBC	18	126	24	77.22	24	3.22	0.19	100.0	\$540
Total						34	254	31	101.25	31	3.27	0.12	100.0	\$1,020
No. of conte	ests based on					2	2	2	2	2	2	2	2	2
201	YAKIMA R	BENTON	04/30/05	04/30/05	VK	20	160	65	35.00	61	0.54	0.41	93.8	\$100
Grand Tota	al					6133	87270	21343	68122.30	21117	3.19	0.24	98.9	\$346,150
No. of conte	ests based on					172	172	172	172	172	172	172	172	162

¹ combined with data from Lake Sacajawea

BBD = Below Bonneville Dam

² combined with data from Lake Umatilla

³ combined with data from Bonneville Lake

Appendix 2

Summary of Bass Fishing Contest Reports for Individual Waters, 2005 (Largemouth and Smallmouth Data Reported Separately)

									Lar	gemouth l	Bass			Sma	allmouth l	Bass	
Contest	Water	County	Date Start	Date End	Sponsor Abbrev.	No. of Anglers	Angler Hours	No. Caught	Total Weight (pounds)	Weight	Smallest Weight (pounds)	No. Released	No. Caught	Total Weight (pounds)	Weight		No. Released
210	Alder	Thurston	05/22/05	05/22/05	CMBC	16	128	15	35.86	3.68		15	10				10
106	Banks	Grant	04/02/05	04/02/05	NWR	180	810						330	545.29	3.55	0.87	330
191	Banks	Grant		04/24/05		9	162						51	77.98		1.41	51
107	Banks	Grant			ABAWA	156	1326						399	754.99		1.46	399
166	Banks	Grant		05/21/05		34	238						105	165.70		0.93	105
58	Banks	Grant		05/30/05		184	3100						1919	27688.68		0.96	1889
64	Banks	Grant		06/12/05		17	272						126	179.70		****	124
174	Banks	Grant		06/26/05		16	144						40	79.88			40
16	Banks	Grant	07/09/05	07/10/05	IEBC	38	684						179	288.47		0.96	179
124	Banks	Grant	07/30/05	07/31/05	WBC	34	544						175	239.80	3.11		169
141	Banks	Grant	08/06/05	08/07/05	SHBM	20	300						120	151.50		0.70	118
46	Banks	Grant	08/06/05	08/07/05	SVM	89	1602						428	852.73	4.57	0.87	418
185	Banks	Grant	08/20/05	08/21/05	CCBC	20	168						126	138.97	3.44		118
54	Banks	Grant	09/10/05	09/11/05	EBC	10	160						84	149.19	3.54		83
170	Banks	Grant	09/10/05	09/10/05	PHBC	20	160						60	80.75	2.74	0.79	60
177	Banks	Grant	09/10/05	09/11/05	ACW	9	72						15	32.87	3.07		15
100	Banks	Grant	09/24/05	09/25/05	NWB	148	2573						709	1363.67	4.48		700
60	Banks	Grant	10/01/05	10/02/05	WSBF	72	1080						315	604.42	4.58	0.97	314
90	Banks	Grant	10/08/05	10/09/05	CWBC	11	176						84	112.04	2.82		84
17	Banks	Grant	10/08/05	10/09/05	IEBC	32	480						266	421.51	4.63		264
179	Banks	Grant	11/05/05	11/06/05	FB	45	585						386	727.24	3.82		385
Total						1144	14636						5917	34655.38	4.63	0.70	5845
No. of cor	itests based on					20	20						20	20	20	10	20
138	Big	Skagit	03/26/05	03/27/05	ВВ	8	48	4	16.08	5.01	3.32	4					
69	Black	Thurston	06/18/05	06/19/05	LLBC	14	140	15	37.00	5.81	0.56	15	1	3.00	3.00		1
93	Black	Thurston	10/08/05	10/09/05	LCBC	5	40	6	10.67	4.00		6	5	7.93	2.00		5
Total						19	180	21	47.67	5.81	0.56	21	6	10.93	3.00		6
No. of cor	itests based on					2	2	2	2	2	1	2	2	2	2	0	2

	ے
	H
	ne
	È
29	\subseteq
v	9

									T	41-1	D			C	.1141- 1)	
										gemouth l					llmouth l		
Contest	Water	County	Date Start	Date End	Sponsor Abbrev.	No. of Anglers	Angler Hours	No. Caught	Total Weight (pounds)	Weight	Smallest Weight (pounds)	No. Released	No. Caught		Weight	Smallest Weight (pounds)	No. Released
97	Bonneville	Skamania	06/18/05	06/19/05	LCBC	14	112						67	152.01	4.08		64
237	Boundary Reservoir	Pend Oreille	05/14/05	05/15/05	WS	120	900						58	123.40	5.2	0.31	58
115	Box Canyon Reservoir	Pend Oreille	05/01/05	05/01/05	ABAID	50	425	95	262.41	6.36	1.23	95	19	47.36	4.05	1.17	19
18	Box Canyon Reservoir	Pend Oreille	06/04/05	06/05/05	IEBC	100	1800	419	1128.29	6.52		416					
281	Box Canyon Reservoir	Pend Oreille	06/11/05	06/12/05	CBC	4	32	18	37.72	4.75		18					
162	Box Canyon Reservoir	Pend Oreille	06/11/05	06/12/05	CBA	22	181	96	243.98	6.16		96					
193	Box Canyon Reservoir	Pend Oreille	07/23/05	07/24/05	AMBA	6	108	14	28.47	4.19		14					
Total						182	2546	642	1700.87		1.23	639	19	47.36		1.17	19
No. of cor	itests based on					5	5	5	5	5	1	5	1	1	1	1	1
192	Bryan	Whitman	05/14/05	05/14/05	AMBA	8	72						24	46.80	3.56	1.15	24
43	Bryan	Whitman	06/11/05	06/11/05	PHH	14	252						65	96.84	3.45	0.88	65
Total						22	324						89	143.64	7.01	2.03	89
No. of cor	itests based on					2	2						2	2	2	2	2
30	Campbell	Skagit	04/16/05	04/17/05	SVB	16	128	5	24.49	5.80	3.66	5					
158	Celilo	Klickitat	09/17/05	09/18/05	CBBC	18	288						149	266.15	4.34		148
86	Chelan	Chelan	05/14/05	05/15/05	CWBC	11	94						50	129.24	4.76		49
279	Chelan	Chelan	05/21/05	05/22/05	CBC	63	1008						271	766.12	6.45		269
79	Chelan	Chelan	06/04/05	06/05/05	OVBC	12	96						60	89.15	4.50	1.00	60
32	Chelan	Chelan	06/11/05	06/12/05	SVB	8	136						52	122.14	5.18	1.20	52
280	Chelan	Chelan	07/09/05	07/10/05	CBC	6	48						23	53.34	5.00		23
125	Chelan	Chelan	08/27/05	08/28/05	WBC	17	272						91	192.50	6.10		90
Total						117	1654						547	1352.49	6.45	1.00	543
No. of cor	itests based on					6	6						6	6	6	2	6

_
une
2006
_

									Lar	gemouth l	Bass			Sma	allmouth I	Bass	
Contest	Water	County	Date Start	Date End	Sponsor Abbrev.	No. of Anglers	Angler Hours	No. Caught	Total Weight (pounds)	Largest Weight (pounds)	Smallest Weight (pounds)	No. Released	No. Caught	Total Weight (pounds)	Weight	_	No. Released
135	Clear	Skagit	05/14/05	05/15/05	BB	6	48	13	28.02	5.43		13					
95 41	Columbia River (BBD) Columbia River (BBD)		07/16/05 08/20/05			12 18	96 324	3	10.01 8.20	5.21 4.16	2.00	3	5 77	5.98 154.82	1.13 3.23	1.09	5 77
Total	,					30	420	6	18.21	5.21	2.00	6	82	160.80	3.23	1.09	82
No. of con	itests based on					2	2	2	2	2	1	2	2	2	2	1	2
261	Diamond	Pend Oreille	08/20/05	08/20/05	POBC	9	90	28	71.92	6		28					
81	Duck	Grays Harbor	04/09/05	04/10/05	COBM	14	252	29	71.15	4.1	1.45	29					
182	Duck	Grays Harbor	04/16/05	04/17/05	CCBC	24	192	24	55.50	4.13		24					
142	Duck	Grays Harbor	05/14/05	05/15/05	SHBM	22	330	132	245.00	3.00	0.75	132					
98	Duck	Grays Harbor	05/21/05	05/22/05	LCBC	19	152	46	114.06	4.84		45					
148	Duck	Grays Harbor	06/11/05	06/12/05	WBA	23	368	78	168.68	4.44	1.00	78					
26	Duck	Grays Harbor	06/18/05	06/19/05	PCBA	9	144	19	44.52	3.68	0.96	17					
Total						111	1438	328	698.91	4.84	0.75	325					
No. of con	itests based on					6	6	6	6	6	4	6					

									Lar	gemouth l	Bass			Sm	allmouth I	Bass	
Contest	Water	County	Date Start	Date End	Sponsor Abbrev.	No. of Anglers	Angler Hours	No. Caught	Total Weight (pounds)	Weight	Smallest Weight (pounds)	No. Released	No. Caught	Total Weight (pounds)	Weight	Smallest Weight (pounds)	No. Released
228	Eloika	Spokane	05/15/05	05/15/05	IEBC	17	102	30	55.11	2.83	0.82	30					
168	Herbert G West	Franklin	07/16/05	07/16/05	PHBC	26	208						80	73.91	3.7	0.35	80
164	Long	Kitsap	06/24/05	06/25/05	CBA	21	231	62	278.21	5.82		60	52		4.16		51
205	Long	Spokane	08/27/05	08/28/05	SC	54	864	64	420.26	5.83	1.00	64	143		4.63	0.92	141
28	Long	Thurston	08/20/05	08/20/05	PCBA	7	70	13	24.62	3.13	1.38	13					
160	Lower Granite Lake	Whitman	04/02/05	04/03/05	CBA	25	250						59	133.65	6.04		59
161	Lower Granite Lake	Whitman	04/16/05	04/17/05	CBA	31	310						67	142.02	5.11		67
116	Lower Granite Lake	Whitman	06/11/05	06/11/05	ABAID	38	380						68	119.33	4.02		68
159	Lower Granite Lake	Whitman	09/24/05	09/25/05	CBA	29	290						48	107.49	5.09		48
Total No. of con	tests based on					123 4	1230 4						242 4	502.49 4	6.04 4		242 4
82	Mason	Mason	05/14/05	05/15/05	COBM	10	160	26	69.75	5.9	1.15	26					
78	Osoyoos	Okanogan	05/07/05	05/08/05	OVBC	28	266	1	7.50	7.50		1	62	209.85	5.39	1.00	61
172	Osoyoos	Okanogan	05/14/05	05/14/05	OMF	26	234	1	4.39	4.39		1	64	228.85	5.44		62
Total						54	500	2	11.89	7.50		2	126	438.7	5.44	1.00	123
No. of con	tests based on					2	2	2	2	2		2	2	2	2	1	2

	_
	=
	Ξ
	ne
	()
	_ <u>∿</u>
w	\succeq
\tilde{c}	7
	•

									Lar	gemouth 1	Bass			Sm	allmouth l	Bass	
Contest	Water	County	Date Start	Date End	Sponsor Abbrev.	No. of Anglers	Angler Hours	No. Caught	Weight	Weight		No. Released	No. Caught	Total Weight (pounds)	Weight	Smallest Weight (pounds)	No. Released
74	Palmer	Okanogan	06/25/05	06/26/05	OVBC	20	180	16	41.13	3.89		15	27	67.9	6.28		27
77	Pateros	Okanogan	04/23/05	04/24/05	OVBC	22	176	12	40.00	7.09		12	26	69.5	5.95		26
88	Pateros	Okanogan	06/25/05	06/26/05	CWBC	17	136	1	3.46	3.46		1	69	96.74	4.68		65
75	Pateros	Okanogan	07/09/05	07/10/05	OVBC	24	216	5	17.16	5.09		5	55	110.68	4.13		55
308	Pateros	Okanogan	07/16/05	07/16/05	RSM	10	100	2			3.20	2	23	69.5	5.24		22
Total						73	628	20	721.00	7.09	3.20	20	173	346.42	4.13		168
No. of con	itests based on					4	4	4	3	3	1	4	4	4	4		4
175	Potholes	Grant	05/14/05	05/15/05	ACW	26	234	51	136.63	4.72		49	13	25.33			13
110	Potholes	Grant	06/18/05	06/19/05	ABAWA	186	1674	371	977.82	5.87		365	24			0.93	23
167	Potholes	Grant	06/18/05	06/18/05	PHBC	32	256	61	148.66	5.43	0.93	61	16		1.95	0.88	16
83	Potholes	Grant	06/25/05	06/26/05	COBM	12	192	53	147.20	4.15		52	13				12
59	Potholes	Grant	07/16/05	07/17/05	WSBF	84	1344	399	1077.44	5.35	1.23	398	62	126.33	2.56	1.00	60
282	Potholes	Grant	08/06/05	08/07/05	CBC	10	80	37	74.90	3.70		37	3	7.80	4.47		3
63	Potholes	Grant	08/13/05	08/14/05	NEBM	16	256	61		4.46	1.77	59	25		3.36	1.21	24
72	Potholes	Grant	09/10/05	09/11/05	LLBC	50	300	75	136.58	5.50	0.90	75	45	76.82	2.39	0.90	45
Total						416	4336	1108	2699.23	5.87	0.90	1096	201	236.28	4.47	0.88	196
No. of con	itests based on					8	8	8	7	8	4	8	8	4	5	5	8
169	Priest Rapids	Grant	08/13/05	08/13/05	РНВС	21	168						64	124.2	4.99	0.41	64
99	Riffe	Lewis	04/30/05	05/01/05	LCBC	48	386	5	7.86	1.76		5	28	67.36	3.58		28
183	Riffe	Lewis	06/18/05	06/19/05	CCBC	24	176						55	98.06	5.22		51
53	Riffe	Lewis	07/23/05	07/24/05	EBC	13	195	2	6.25	3.28		2	94	123.25	4.04		92
145	Riffe	Lewis	09/10/05	09/10/05	SHBM	24	192	5	9	1		5	73	80.38	3.85		72
Total						109	949	12	23.11	3.28		12	250	369.05	5.22		243
No. of con	itests based on					4	4	3	3	3		3	4	4	4		4

									Lar	gemouth l	Bass			Sma	llmouth I	Bass	
Contest	Water	County	Date Start	Date End	Sponsor Abbrev.	No. of Anglers	Angler Hours	No. Caught	Weight	Weight	Smallest Weight (pounds)	No. Released	No. Caught	Total Weight (pounds)	Weight	Smallest Weight (pounds)	No. Released
65	Roosevelt	Spokane	04/23/05	04/24/05	NEBM	14	224						132	171.33	3.65	0.92	132
146	Roosevelt	Spokane	04/23/05	04/24/05	WBA	19	304						179	259.60	4.30	0.90	179
235	Roosevelt	Spokane	05/14/05	05/15/05	NWBM	12	162						115	160.38	3.30		114
264	Roosevelt	Spokane	06/25/05	06/26/05	AMBA	34	612						201	259.57	3.46		200
101	Roosevelt	Spokane	08/13/05	08/13/05	NWB	128	1248						330	506.79	4.34		323
84	Roosevelt	Spokane	09/17/05	09/18/05	COBM	7	105						70	103.35	3.05	0.50	70
Total						214	2655						1027	1461.02	4.34	0.50	1018
No. of co	ntests based on					6	6						6	6	6	3	6
277	Roses	Chelan	04/23/05	04/24/05	CBC	9	72	34	92.36	5.25		33					
87	Roses	Chelan	06/11/05	06/12/05	CWBC	17	136	46	83.65	5.06		46					
Total						26	208	80	176.01	5.25		79					
	ntests based on					2	2	2	2	2		2					
134	Samish	Whatcom	06/04/05	06/05/05	BB	6	48	14	28.37	4.28		14	4	4.4		0.94	4
34	Samish	Whatcom	08/13/05	08/14/05	SVB	10	100	2	2.24			2	18	29.43	2.58	0.96	17
Total						16	148	16	30.61	4.28		16	22	33.83	2.58	0.94	21
No. of cor	ntests based on					2	2	2	2	1		2	2	2	1	2	2
45	Sammamish	King	04/09/05	04/10/05	PHH	105	1890	21	41.98	3.38	2.16	21	127	337.39	5.40	1.24	127
147	Sammamish	King	05/07/05	05/07/05	WBA	20	180	1	3.20	3.20		1	66	173.96	4.08		64
68	Sammamish	King	05/21/05	05/21/05	LLBC	13	130	4	5.00	2.81	0.50	4	23	55	3.85	0.50	23
52	Sammamish	King	06/11/05	06/12/05	EBC	17	213	3				3	77	141.72	4.63	0.37	75
96	Sammamish	King	08/13/05	08/14/05	LCBC	8	64	3	6.92	3.04		3	6	9.6	2.31		6
212	Sammamish	King	08/28/05	08/28/05	CMBC	19	152	9	108.33	4.33	0.94	9	58	148.96	4.08	0.78	58
Total						182	2629	41	165.43	4.33	0.50	41	357	866.63	5.40	0.37	353
No. of cor	ntests based on					6	6	6	5	5	3	6	6	6	6	4	6
71	Scooteney	Franklin	08/20/05	08/21/05	LLBC	9	136	8	15.75	3.75	0.78	8	51	44.25	2.97	0.85	49
29	Scooteney	Franklin	09/24/05	09/25/05	PCBA	9	90	12	24.41	6.18	0.40	12					
Total						18	226	20	40.16	6.18	0.40	20	51	44.25	2.97	0.85	49
No. of cor	ntests based on					2	2	2	2	2	2	2	1	1	1	1	1

																_	
								-	Lar	gemouth l	Bass			Sm	allmouth I	Bass	
			ъ.	ъ.	a	N. 6			Total		Smallest			Total		Smallest	
Contest	Water	County	Date Start	Date End	Sponsor Abbrev.	No. of Anglers	Angler Hours	No. Caught	Weight (pounds)	Weight (pounds)		No. Released	No. Caught	Weight (pounds)	Weight (pounds)		No. Released
180	Silver	Cowlitz	03/19/05	03/20/05	CCBC	89	712	39	122.99	7.81		39					-
23	Silver	Cowlitz	04/17/05	04/17/05	PCBA	6	60	15	46.63	6.34		15					
121	Silver	Cowlitz	04/23/05	04/24/05	WBC	17	272	75	202.74	8.80		75					
44	Silver	Cowlitz	05/14/05	05/15/05	PHH	25	500	111	246.68	6.62	0.86	111					
94	Silver	Cowlitz	09/24/05	09/25/05	LCBC	10	80	18	30.98	5.13		18					
Total						147	1624	258	650.02	8.80	0.86	258					
No. of con	tests based on					5	5	5	5	5	1	5					
24	Spanaway	Pierce	04/03/05	04/03/05	PCBA	5	50						2	10.01	6.08	3.93	2
70	St. Clair	Thurston	07/30/05	07/30/05	LLBC	7	70	34	24	5.80	0.5	34					
234	Terrell	Whatcom	04/16/05	04/17/05	NWBM	12	96	33	147	9.42	1.72	33					
293	Umatilla	Klickitat	07/23/05	07/24/05	FVFW	44	416						360	323.38	3.00	0.38	358
156	Umatilla	Klickitat	08/13/05	08/14/05	CBBC	40	680						356	544.54	3.87		350
Total						84	1096						716	867.92	3.87	0.38	708
No. of con	tests based on					2	2						2	2	2	1	2
51	Wallula	Benton	04/23/05	04/24/05	EBC	8	81						35	67.93	3.21		35
176	Wallula	Benton	04/23/05			16	144	8	33.29	7.03	1.00	8	28	90.61			28
42	Wallula	Benton	07/09/05			17	306	1	3.15	3.15		1	82	141.36	4.66	1.35	82
251	Wallula	Benton	07/23/05			24	240	1	5.51	5.51		1	50	133.17	5.29		46
173	Wallula	Benton	08/20/05			10	80	1	6.79	6.79		1	15	37.50	4.37		15
157	Wallula	Benton	10/08/05	10/09/05	CBBC	35	560	7	9.03	1.51		7	171	344.36	6.65		169
Total						110	1411	18	57.77	7.03	1.00	18	381	814.93	6.65	1.35	375
No. of con	tests based on					6	6	5	5	5	1	5	6	6	5	1	6

									Lar	gemouth l	Bass			Sma	llmouth I	Bass	
Contest	Water	County	Date Start	Date End	Sponsor Abbrev.	No. of Anglers	Angler Hours	No. Caught	Total Weight (pounds)	Largest Weight (pounds)	Weight	No. Released	No. Caught	Weight	Weight	Smallest Weight (pounds)	No. Released
154	Wanapum	Grant	07/16/05	07/17/05	CBBC	31	310						78	149.37	3.85		78
66	Washington	King	03/26/05	03/26/05	LLBC	7	40						4	12.37	4.21	2.00	4
57	Washington	King	04/30/05	05/01/05	WSBF	92	1472	15	31.50	3.97	1.62	15	468	1351.68	7.19	1.26	467
27	Washington	King	07/17/05	07/17/05	PCBA	7	70	1	3.13	3.13		1	12	21.49	2.38	1.38	12
211	Washington	King	07/31/05	07/31/05	CMBC	20	160	7				7	53	98.07	4.12	0.83	53
233	Washington	King	09/17/05	09/18/05	NWBM	12	96	6	13.00	4.10		6	29	50.00	3.65		29
151	Washington	King	09/24/05	09/25/05	WBA	18	207	15				15	71	164.95	5.15		71
62	Washington	King	10/08/05	10/09/05	NEBM	18	188	1	3.96	3.96		1	32	64.26	4.37	1.99	32
39	Washington	King	10/22/05	10/23/05	PHH	95	1808	9	23.67	4.64	2.00	9	104	248.29	6.18	1.27	102
Total						269	4041	54	75.26	4.64	1.62	54	773	2011.11	7.19	0.83	770
No. of cor	ntests based on					8	8	7	5	5	2	7	8	8	8	6	8
136	Whatcom Lake	Whatcom	04/30/05	05/01/05	ВВ	38	152						82	237.41	4.88		82
67	Whatcom Lake	Whatcom	05/07/05	05/08/05	LLBC	11	110						49	106.00	4.70	0.50	49
25	Whatcom Lake	Whatcom	05/21/05	05/22/05	PCBA	12	126						32	80.46	4.15	2.01	32
133	Whatcom Lake	Whatcom	07/09/05	07/10/05	BB	7	96						23	50.48	3.17	1.48	23
33	Whatcom Lake	Whatcom	07/23/05	07/24/05	SVB	10	100						35	70.47	3.74	0.99	35
236	Whatcom Lake	Whatcom	08/13/05	08/14/05	NWBM	14	112						35	69.35	5.24	0.70	35
35	Whatcom Lake	Whatcom	09/17/05	09/18/05	SVB	25	225						54	146.06	5.48	1.01	53
213	Whatcom Lake	Whatcom	09/25/05	09/25/05	CMBC	18	144						55	91.83	3.63	0.70	55
85	Whatcom Lake	Whatcom	10/08/05	10/09/05	COBM	7	98						25	54.20	4.00	1.15	25
137	Whatcom Lake	Whatcom	10/29/05	10/30/05	BB	6	30						7	24.46	5.45		7
Total						148	1193						397	930.72	5.48	0.50	396
No. of cor	ntests based on					10	10						10	10	10	8	10
76	Whitestone	Okanogan	04/09/05	04/10/05	OVBC	16	128	6	19.03	4.54	0.19	6	1	5.00	5.00		1
80	Whitestone	Okanogan	08/20/05	08/21/05	OVBC	18	126	24	77.22	4.92	3.97	24					
Total						34	254	30	96.25	4.92	0.19	30	1	5.00	5.00		1
No. of cor	itests based on					2	2	2	2	2	2	2	1	1	1		1

									Lar	gemouth :	Bass			Sma	llmouth H	Bass	
Contest	Water	County	Date Start	Date End	Sponsor Abbrev.	No. of Anglers	Angler Hours	No. Caught	_	Weight	Smallest Weight (pounds)	No. Released	No. Caught		Weight	Smallest Weight (pounds)	No.
201	Yakima R.	Benton	04/30/05	04/30/05	VK	20	160						65	35	4.10		61
Total No. of cor	ntests based on					4106 137	48737 137	2999 76	7788.47 71	9.42 71	0.19 31	2977 76	12172 109	46300.9 102	7.19 103	0.31 53	12031 109

Appendix 3
Summary of Walleye Fishing Contest Reports for Individual
Waters, 2005

										Largest		Smallest		<u>_</u>			
Contest No.	Water	County	Date Start	Date End	Sponsor Abbrev.		Hours Fished	No. Caught	Total Weight	Length	Weight	Length	Weight	No. Released	CPUE	Percent Released	Prizes Awarded
2	Banks	Grant	05/21/05	05/22/05	BW	190	3230	781	1528.56	24	7.38	6	1.54	781	0.24	100.0	\$42,000
10	Columbia River below Bonneville Dam	Clark, Cowlitz, Wahkiakum, Pacific, Skamania	08/13/05	08/14/05	LCWC	64	1152	89	484.64	N/A	11.26	N/A	1.08	84	0.08	94.4	\$16,000
202	Moses	Grant	06/04/05	06/05/05	CWFAC	200	3000	607	1853.74	38	12.36	17	2.70	600	0.20	98.8	\$21,000
56	Potholes	Grant	04/30/05	05/01/05	TMF	266	4256	607	1467.70	28	8.74	N/A	N/A	603	0.14	99.3	\$34,620
48	Roosevelt	Grant, Lincoln, Okanogan, Ferry, Stevens	06/25/05	06/26/05	LRW	202	3232	1156	1517.31	N/A	7.86	N/A	N/A	1116	0.36	96.5	\$35,000
241	Roosevelt	Grant, Lincoln, Okanogan, Ferry, Stevens	09/17/05	09/18/05	SWC	134	2010	547	968.19	30	12.88	8	0.86	509	0.27	93.1	\$23,790
Total or Average No. of Contests Based On				336	5242	1703	2485.50	38	12.88	8	0.86	1625	0.32	95.4	\$58,790		
No. 01 C	ontests Based (Jn				2	2	2	2	1	2	1	1	2	2	2	2
Grand Total or Average No. of Contests Based On					1056 6	16880 6	3787 6	7820.14 6	38 4	12.88 6	6 3	0.86	3693 6	0.22 6	97.5 6	\$172,410 6	

This program receives Federal financial assistance from the U.S. Fish and Wildlife Service Title VI of the Civil Rights Act of 1964, Section 504 of the Rehabilitation Act of 1973, Title II of the Americans with Disabilities Act of 1990, the Age Discrimination Act of 1975, and Title IX of the Education Amendments of 1972. The U.S. Department of the Interior and its bureaus prohibit discrimination on the bases of race, color, national origin, age, disability and sex (in educational programs). If you believe that you have been discriminated against in any program, activity or facility, please write to:

U.S. Fish and Wildlife Service Office of External Programs 4040 N. Fairfax Drive, Suite 130 Arlington, VA 22203