WELCOME – THANKS FOR JOINING US!

ZOOM MEET/ CALL LOGISTICS / GROUND RULES

- You can turn your camera on and mute or unmute yourself through the control panel at the bottom of your screen.
- We will keep folks muted during the beginning of our program, then will unmute folks when we open it up for questions and feedback. Callers can unmute yourself by pressing *6 on your phone.
- We ask that you "raise their hand" to ask a question which you can access through the control panel at the bottom of the screen. You can also raise your hand by hovering over your face or name on the list of participants. Callers can raise their hand by dialing *9.
- Be respectful of others
 - Mute phone or line
 - Be tough on issues and questions, not on people or organizations
 - No personal attacks, insults or threats
 - Listen
 - Speak and act professional no offensive, disrespectful, or derogatory language, including profanity
 - Allow for a balance of speaking time limit length and number of times to speak on each topic
- This meeting is being recorded.
 - If you have any technical issues during the call, use the chat button and we will help you through those.

 Please do not use the chat for questions or comments on the presentation, we will take those live.

NOF Puget Sound & Freshwater Recreational Discussion

March 28, 2022



Agenda

- Puget Sound Forecasts Review
- Puget Sound Chinook and Coho Management Objectives
- Puget Sound Season Proposals
- Freshwater Season Proposals
- Recreational Considerations
- Public Comment

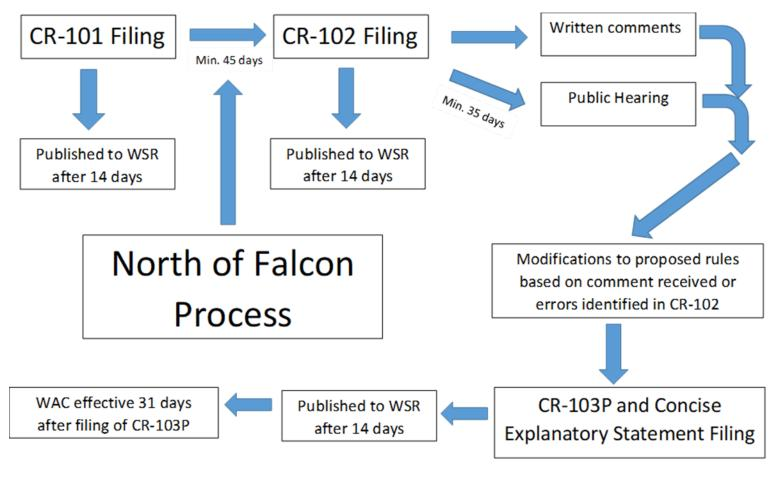
What is North of Falcon?

- North of Falcon is the annual, cooperative process to set salmon seasons in Washington waters
- The name refers to waters north of Oregon's Cape Falcon, which marks the southern border of Washington's management of salmon stocks
- One component of a larger salmon setting process that also involves the state, tribal governments, federal regulators, other U.S. States, and Canada



2022 Salmon Fishery Rulemaking

Administrative Procedure Act Process





Forecast Recap for 2022

Puget Sound Chinook:

 Natural stocks down 36% and Hatchery stocks up 6% from recent 10-year average

Puget Sound Coho:

 Natural stocks up 29% and Hatchery stocks up 61% from 10year average

<u>Puget Sound Chum:</u>

 Natural stocks down 61% and Hatchery stocks down 64% from 10year avg

Puget Sound <u>Chinook</u> Forecast Comparisons – Summer / Fall

Docin	<u>Natural</u>		
<u>Basin</u>	2021	2022	Comparison
Skagit Summer / Fall	10,461	12,508	1.20
Snohomish	2,922	2,423	0.83
Stillaguamish	325	342	1.05
Skokomish	278	532	1.91
Mid HC	18	12	0.67
Lake Washington	746	714	0.96
Green River	3,949	4,055	1.03
Puyallup	1,398	1,372	0.98
Nisqually	911	800	0.88
Elwha	216	183	0.85
Dungeness	358	596	1.66
Hoko	639	403	0.63
Puget Sound Total	22.262	22.025	4.07
(excl. Spring)	22,263	23,925	1.07

Puget Sound <u>Chinook</u> Forecast Comparisons – Spring Stocks

Dagin	<u>Natural</u>		
<u>Basin</u>	2021	2022	Comparison
Skagit Spring	1,556	2,496	1.60
White River Springs	2,623	2,958	1.13
Nooksack Spring	517	551	1.07
Puget Sound Total	4,696	6,005	1.28

Puget Sound <u>Chinook</u> Forecast Comparisons – Summer / Fall

Daoin		<u> Hatchery</u>	
<u>Basin</u>	2021	2022	Comparison
Skagit Summer / Fall	525	525	1.00
Snohomish	11,811	13,651	1.16
Stillaguamish	587	548	0.93
Skokomish	32,986	27,380	0.83
Hoodsport	35,086	29,212	0.83
Lake Washington	3,664	4,493	1.23
Green River	20,419	20,006	0.98
Puyallup	16,437	17,959	1.09
Nisqually	13,887	18,468	1.33
South Sound Hatcheries	22,239	27,134	1.22
Nooksack / Samish	20,024	31,881	1.59
Elwha	4,584	3893	0.85
Dungeness	346	310	0.90
Hoko	441	2520	5.71
Puget Sound Total	405 202	200 205	4.00
(excl. Spring)	185,202	200,285	1.08

Puget Sound <u>Chinook</u> Forecast Comparisons – Spring Stocks

Dacin		<u>Hatchery</u>	
<u>Basin</u>	2021	2022	Comparison
Skagit Spring	3,613	4,056	1.12
White River Springs	1,302	1,544	1.19
Nooksack Spring	14,833	14,271	1.07
Puget Sound Total	19,748	19,871	1.01



Puget Sound Coho Forecast Comparisons

	<u>Natural</u>		
<u>Basin</u>	2021	2022	Comparison
Dungeness	716	586	0.82
Elwha	213	1193	5.60
Other Strait	6,684	7,430	1.11
Nooksack/Samish	34,261	36,046	1.05
Skagit	58,434	80,378	1.38
Stillaguamish	26,828	24,892	0.93
Snohomish	60,000	64,218	1.07
Lake Washington	1,588	1,287	0.81
Green	1,557	4,038	2.59
Puyallup	10,093	3,834	0.38
Nisqually	3,239	3,880	1.20
Deschutes	615	340	0.55
Skokomish	1,986	1,534	0.77
Other Hood Canal	27,267	19,574	0.72
Total (others included)	245,889	266,855	1.09

Puget Sound Coho Forecast Comparisons

	<u>Hatchery</u>		
<u>Basin</u>	2021	2022	Comparison
Dungeness	10,131	8,547	0.84
Elwha	1,416	2,402	1.70
Nooksack/Samish	54,569	73,842	1.35
Skagit	22,017	21,273	0.97
Stillaguamish	4,004	1,937	0.48
Snohomish	29,938	22,559	0.75
Lake Washington	6,218	12,889	2.07
Green	75,928	75,992	1.00
Puyallup	30,758	26,512	0.86
Nisqually	13,815	12,747	0.92
Deschutes	54,289	68,516	1.26
Skokomish	16,528	17,305	1.05
Other Hood Canal	31,748	43,201	1.36
Total (others included)	369,059	399,613	1.08

Chinook Management Objectives PS


Management Unit	NMFS Guidance/Co-Manager Proposal
Nooksack Spring	10.9% SUS ER
Skagit Summer/Fall	52% Total if above LAT / 15% SUS ER below LAT
Skagit Spring-run	36% Total
Stillaguamish River	9% UM SUS max; 14% M SUS
Snohomish River	< 8.3% SUS ER - DISCUSS
Lake Washington	15% PT SUS
Green River	15% PT SUS
White River Spring-run	22% SUS
Puyallup	15% PT SUS
Nisqually	47% Total
Skokomish fall-run	50% total
Mid Hood Canal	Limited by exploitation rates of other MUs
Dungeness	10% SUS
Elwha	10% SUS

Coho Management Objectives Puget Sound

Dugot Sound	2022	2022	
Puget Sound Stocks	Adult Forecast	Assigned	Total
Stocks	(Ocean Age 3)	FMP Status	ER Ceiling
Strait of Juan de			
Fuca *	7,297	Critical	20 %
Hood Canal **	20,196	Low	45 %
Skagit	80,378	Normal	60 %
Stillaguamish	24,892	Normal	50 %
Snohomish ***	64,200	Low	40 %

- * Strait Stocks are under a Rebuilding Plan
- ** Hood Canal Coho are currently in overfished status
- *** Snohomish under a Rebuilding Plan and managed to minimum escapement target of 55,000

Chinook Proposed Season



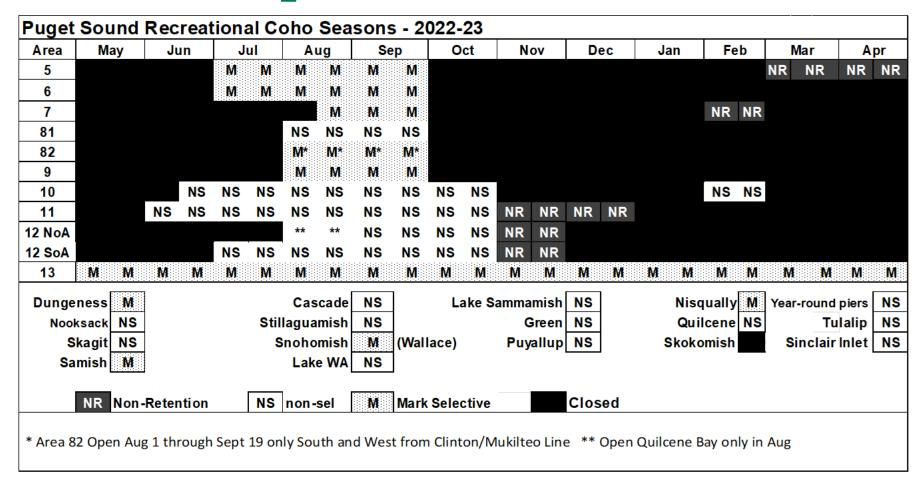


Chinook - Changes

- MA-5/6 no changes
- MA-7 Aug 15 Start, Feb blackmouth
- MA-9 Aug 1 Sep 30
- MA-10 Blackmouth February only
- MA-11 June 1 Start
- MA-12/13 no changes (See NR changes for coho later in 12)



Coho Proposed Season





Coho - Changes

** Modeling not finalized **

- MA-5/6 no change
- MA-7 Aug15 Sep 30 MSF
- MA-9 Aug 1 start
- MA-10 no change
- MA-11 June 1 start
- MA-12 -
 - SOA no change
 - Quilcene Open Aug 1st
 - NOA Open Sept. 1st
 - MA-13 no change

Freshwater Proposed Seasons – North Sound

- Nooksack Potential Spring Chinook
 - Coho same as 2021
- Samish Suggestions:
 - return to "float rules"
 - "no added weight"
- Skagit
 - Hatchery spring and coho similar to 2021.
 - Sockeye lake and river opportunity. Additional river reach proposed: Gilligan to Dalles.
 - General, expect day and area closures to avoid conflict with treaty fisheries.

Freshwater Proposed Seasons – Central Sound

- Stillaguamish Similar Seasons to 2021
- Snohomish Current proposal:
 - Skykomish River Chinook MSF
 - Wallace River Coho MSF
- Lake WA Similar Seasons to 2021
- Green/Duwamish Similar Seasons to 2021
 - Chinook 2 fish daily limit



Freshwater Proposed Seasons – South Sound / HC

- Puyallup & Carbon
 - Similar seasons relative to 2021
 - Reduced weekly fishing schedule
- Nisqually Similar Seasons to 2021
- Skokomish Closed until further notice
- Dungeness MSF Coho in October



Hood Canal Salmon (Freshwater)

River	Salmon Regulations/Issues		
Big Quilcene River	Rodgers to 101	8/16-10/31 Coho, Limit 4, anti-snagging rule	
	2022 Issues	Fisheries conflict at Rodgers Street access	
	Options	a) Alternating days	
		b) Move NT closure boundary upstream	
Dosewallips River	Mouth to PUD Lines	11/1-12/15 Chum, limit 2	
Duckabush River	Mouth to 101	11/1-12/15 Chum, limit 2	
Skokomish River	SALMON, CLOSED	Reservation boundary dispute	
Tahuya River	SALMON, CLOSED	Private property/Access, Overfished/low forecast	
Dewatto River	SALMON, CLOSED	Summer chum impacts, Overfished/low forecast	

Considerations for 2022 salmon season

- Forecasts for Puget Sound Chinook and Coho stocks modestly improved over recent years
 - Chinook stocks continue to be depressed relative to their status at listing and designated "In-crisis" in the State of the Salmon Report in 2020
 - Low expected returns of natural Chinook to Stillaguamish and Snohomish Rivers
 - Low expected returns of natural coho in South Sound, Hood Canal, and the Strait of Juan de Fuca stocks
 - Potential to have both Queets and Snohomish stocks reach "rebuilt"
 - Chum stocks returning to South Sound and Hood Canal similar to 2021
 - Continued concerns for SRKW



2022 NOF Meeting Schedule

All meetings will be held virtually
Meeting links and materials are available on the WDFW webpage
https://wdfw.wa.gov/fishing/management/north-falcon/public-meetings

Date	Purpose	
Mar. 28	Puget Sound Recreational Fisheries Discussion	
Mar. 29-31	North of Falcon #2	
Mar. 30	North of Falcon #2 – Public Meeting (9am)	
Apr. 1	Columbia River and Ocean Fisheries Discussion	
Apr. 5	Willapa Bay Fisheries Discussion	
Apr. 6	Grays Harbor Fisheries Discussion	
Apr. 7-13	Final Pacific Fishery Management Council Meeting	



