2024 Annual Wolf Report – Briefing FWC April 5, 2025

Benjamin Maletzke, PhD Statewide Wolf Specialist, Wildlife Program



Contents

- Correction of 2023 Annual Report Error
- Listing Status and Recovery Objectives of Gray Wolves in WA
- Capture and Monitoring of Gray Wolves in WA
- Wolf Population Status and Trends
- Known Wolf Mortalities
- Impacts on 2024 Wolf Count
- Wolf Livestock Interaction
- Wolf Management Expenditure
- Ongoing Wolf Research in WA

Correction – 2023 Annual Wolf Report Error



A GRAPH FROM THE CCT'S PRESENTATION TO HOUSE COMMITTEE MEMBERS. (TVW)

									Susp New
	Nc'icn	Strawberry	Whitestone	Frosty	Nason	Keller Ridge	Wilmont	Dollar Mtn	Pack
CTCR min observed	12	8	6	12	8	10	3	11	unk
CTCR harvested	3	5	0	1	6	0	1	1	3
CTCR Year end count	9	3	6	11	2	10	2	10	0
Documented pups	5	unk	unk	6	3	2	unk	5	unk
WDFW annual report	9	8	6	11	2	10	2	10	not in report
Harvest in annual report	3	5	0	1	6	0	1	1	not in report
Successful breeding pair	У	y	У	у	n	у	n	у	not in report

-5 wolves, -1 lone / disperser = 254 minimum count,
 -1 breeding pair = 24 Successful Breeding pairs



Listing Status

Federally Relisted Feb. 10, 2022

State Listed – Endangered where WDFW has jurisdiction

Wolf Conservation and Management Plan: 2011

- -Three Recovery Regions
- Wolf Recovery and Delisting requirements

Northern Cascades

Colville Indian Reservation

Northern Cascades

Colville Indian Reservation

Park

Reservation

Southern Cascades and Northwest Coast

Valama Indian Reservation

Of 15 50 00 Miles

State and tribal management



Recovery Objectives

Pack: Two or more wolves traveling together in the winter.

Successful Breeding Pair (SBP): An adult male and an adult female with at least two pups surviving to December 31st in any given year.

Delisting Objectives in the Plan

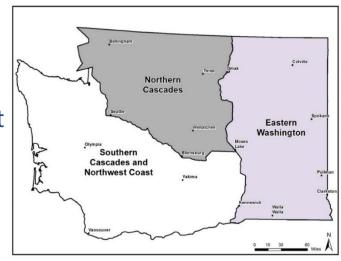
15 SBP's for 3 consecutive years with:

- 4 SBP's in Eastern WA Recovery Area
- 4 SBP's in North Cascades Recovery Area
- 4 SBP's in Southern Cascades and NW Coast
- 3 SBP's anywhere in the state

or

18 SBP's for 1 year with

- 4 SBP's in Eastern WA Recovery Area
- 4 SBP's in North Cascades Recovery Area
- 4 SBP's in Southern Cascades and NW Coast
- 6 SBP's anywhere in the state





Capture and Monitoring - 2024 Calendar Year

- Captured 29 wolves From 22 different packs
- Monitored 55 wolves from 25 packs in 2024
- Currently monitoring 33 collared wolves (14% of minimum number of known wolves) from 17 packs (40% of known packs) in Washington



Wolf Population Status

Recovery Region

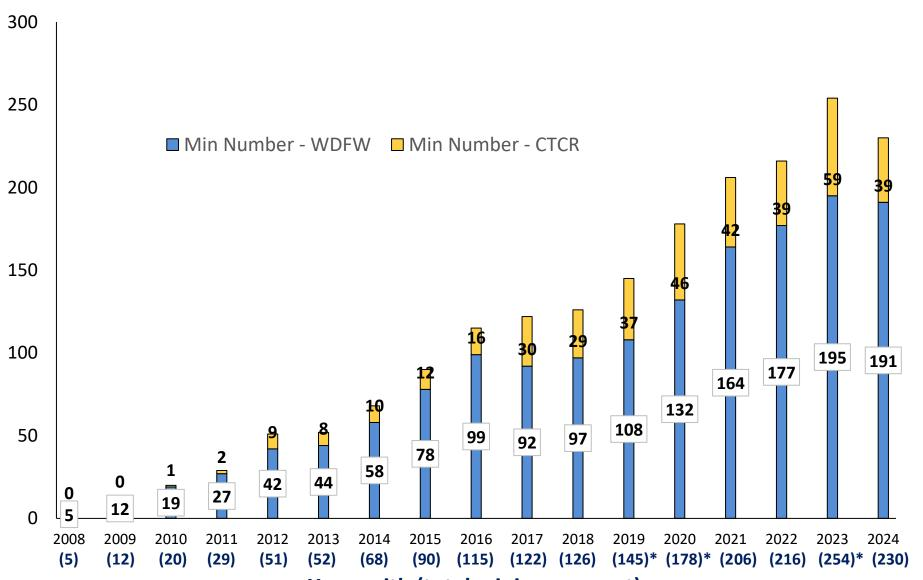
	Breeding Pairs	Count	Packs
Eastern – WDFW Co- managed	13	164	31
North Cascades	5	66	12
Southern Cascades / Northwest Coast	0	0	0
Total	18	230	43
Photo by Gabe Spence			

Successful

Minimum

Number of

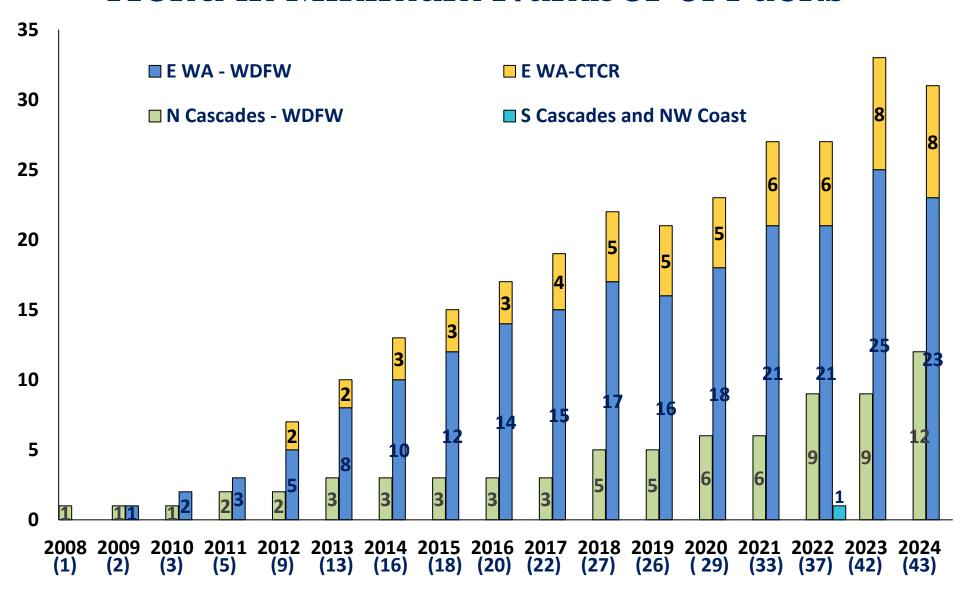
Trend in Minimum Number of Wolves



Years with (total minimum count)

Department of Fish and Wildlife

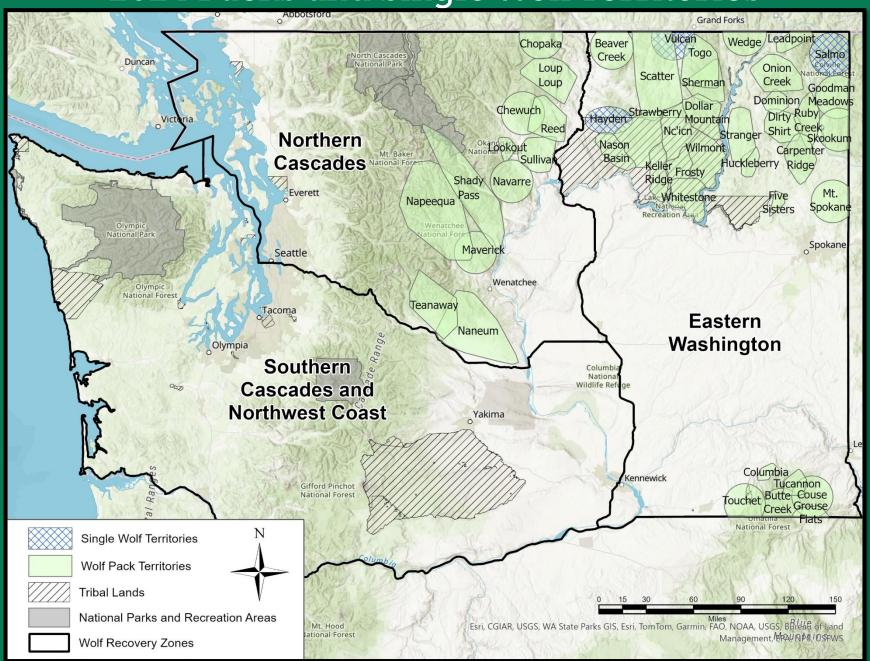
Trend in Minimum Number of Packs



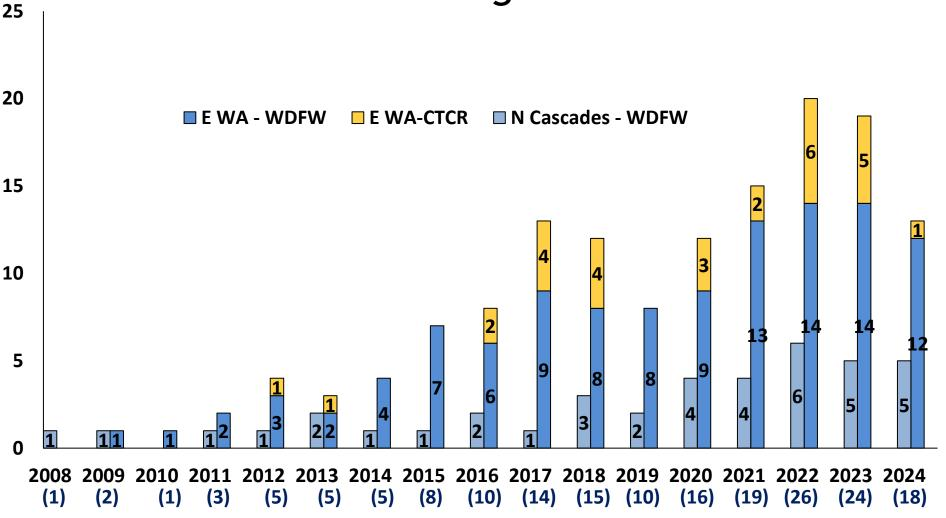
Years with (total pack count)

Department of Fish and Wildlife

2024 Packs and Single Wolf Territories



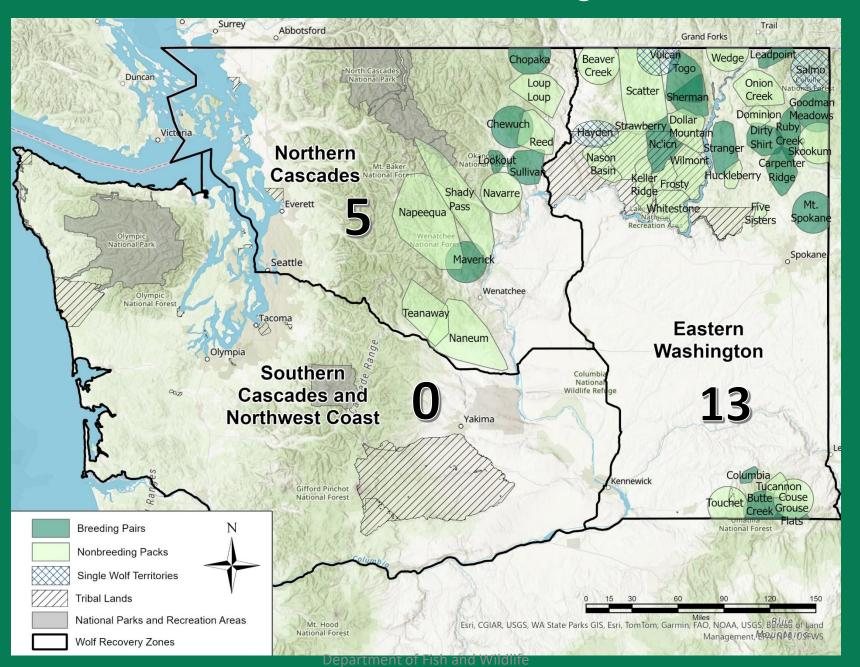
Trend in Minimum Number of Successful Breeding Pairs



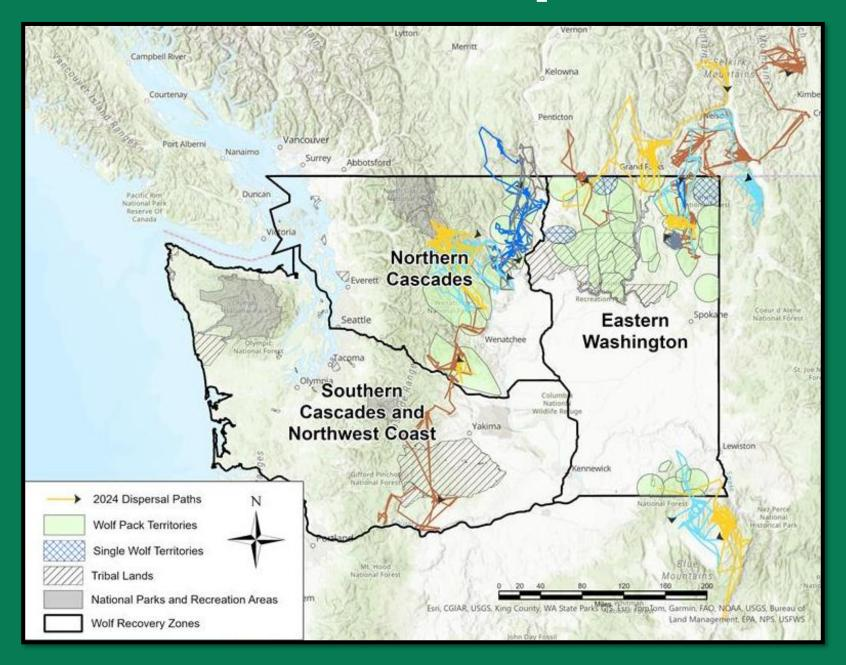
Years with (Successful Breeding Pairs)

Department of Fish and Wildlife

2024 Successful Breeding Pairs



2024 Known Wolf Dispersals



2024 Known Wolf Mortalities

Cause	Legal Tribal Harvest	Unlawful Take (under investigation)	Agency Removal	Natural	Capture Related	Caught in the Act (WAC 220- 440-080)	Ingesting plastic	Declared Self Defense
37 of Mortalities in 2024	19	7	4	2	2	1	1	1



Gray wolves, like the one above, are a federally protected species. One was shot and killed near Goldendale in October.

Photo courtesy Washington Department of Fish and Wildlife

Wolf shot near Goldendale

\$10,000 reward for information

■ By Nathan Wilson Columbia Gorge News

GOLDENDALE — On Oct. 6, Washington's Department of Fish and Wildlife (WDFW) discovered that an adult male gray wolf was shot and killed near the intersection of Highway 142 and Glenwood Highway, just outside of Goldendale.

The wolf reportedly killed two calves on a ranch in the area, but the responsible party is still unknown. WDFW is offering a \$10,000 reward for pertinent information. Call 1-844-397-8477 or fill out a form at www.fws.gov/wildlife-crime-tips if you have any details. Callers may remain anonymous.

Gray wolves are federally protected under the Endangered Species Act in about two-thirds of Washington, west of Highways 17 and 97. According to Andrew Lavelle, public affairs officer for WDFW, the maximum criminal penalty for individuals is a \$100,000 fine and up to one year in prison, while the penalty for organizations is a \$200,000 fine.

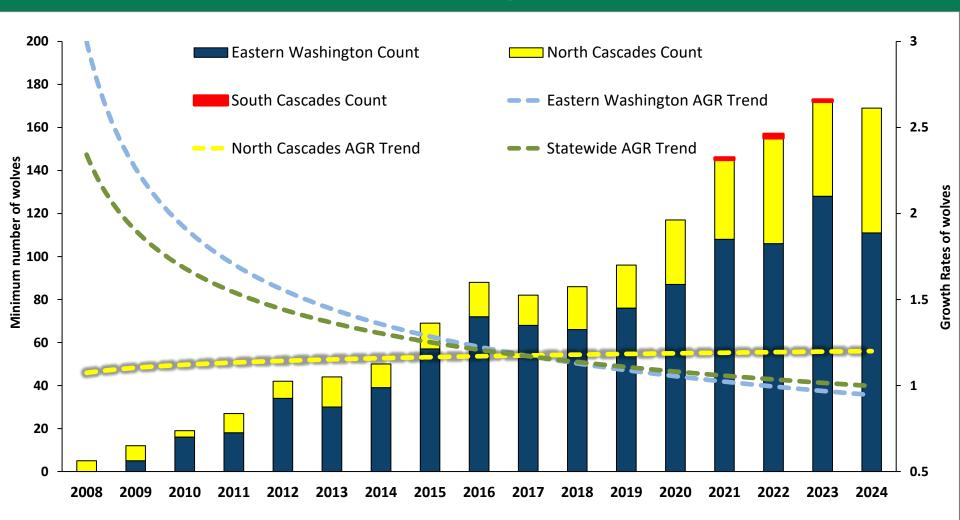
A native species, gray wolves were nearly eradicated from Washington in the early 1900s, but have since returned by dispersing from populations in nearby states and provinces. Wolves primarily prey on elk, deer, moose and other ungulates.

As shown by their reintroduction to Yellowstone National Park, the apex species can corral overgrazing and bolster biodiversity, but new research shows those effects are more complex wolves aren't a so-called "magic bullet" for ecological restoration, according to *The New York Times*.

WDFW is also investigating a separate gray wolf killing that occurred southwest of Twisp in Okanogan County on Oct. 20.

YEAR	Minimum Count	# of Packs	# of SBP	Annual Growth Rate	Known Wolf Mortality	Depredating Packs (%)
2008	5	1	1		0	0%
2009	12	2	2		0	0%
2010	20	3	1	<mark>67%</mark>	2 (11%)	0%
2011	29	5	3	45%	0	0%
2012	51	9	5	<mark>76%</mark>	9 (18%)	33%
2013	52	13	5	2%	5 (10%)	8%
2014	68	16	5	31%	10 (15%)	13%
2015	90	18	8	32%	7 (8%)	22%
2016	115	20	10	28%	14 (12%)	20%
2017	122	22	14	6%	14 (12%)	23%
2018	126	27	15	3%	12 (10%)	19%
2019	<mark>145*</mark>	26	10*	14%	21 (15%)	14%
2020	<mark>178*</mark>	29	16*	24%	16 (9%)	24%
2021	206	33	19	16%	30 (15%)	18%
2022	216	37	26	5%	37 (17%)	19%
2023	<mark>254*</mark>	42	24	18%	36 (14%)	21%
2024	230	43	18	-9%	37 (16%)	23%
Average				21%	(~11%)	20%

Annual Growth Rates & # Wolves WDFW Managed Only



Impacts to the Population in 2024

- Saturation in Eastern Washington Recovery Region (Density Dependence)
- Dispersal out of WA

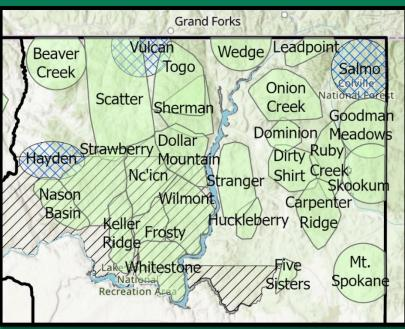
(increased from ~10% to 13% based on radio-collared sample size)

- Unlawful Take

(increased from ~5% to 11% based on radio-collared sample size)

- Other Mortality (consistent)



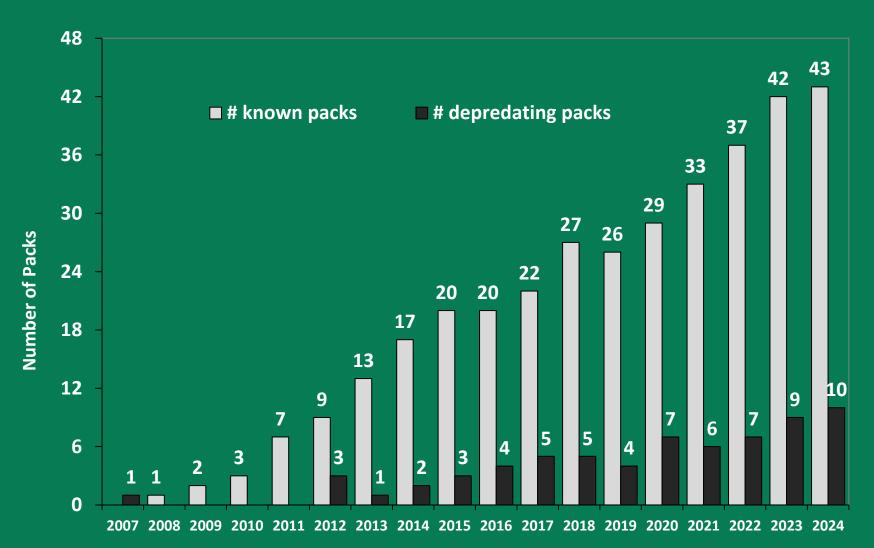




Wolf - Livestock Interactions



Wolf Packs Associated with Livestock Depredations vs Total Number of Packs in 2024



Reducing Livestock Depredations

DPCAL's: Cooperative agreements with 27 livestock producers – \$80,195.

- Range Riders
- Improved Sanitation Practices
- Daily Livestock Checks
- Fencing

WDFW Contracted Range Riders: 7 range riders - \$53,843.

Direct Livestock Loss Claims:

- 2024 received 10 direct claims
- Paid \$39,648 in compensation losses for 2023 and 2024 grazing seasons.

Indirect Livestock Loss Claims:

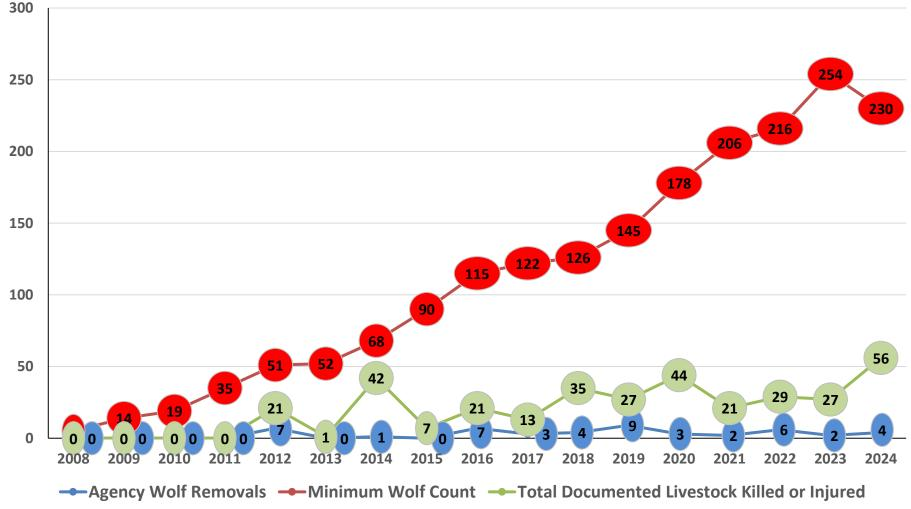
- 2024 received 5 indirect claims
- **Paid** \$99,894 for losses in 2023 and 2024 grazing seasons.

Dept of Ag Grant (NE WA): \$1,262,250 for 2023-2025 <u>Biennium</u>

- CPOW \$506,000
- NEWWCC -\$506,000
- NEWPROA \$125,250
- MVWC \$125,000
- Ferry & Stevens County \$184,000



Depredations, Lethal Removal and Wolf Population, 2008 - 2024





Wolf Management Expenditures by WDFW

(Jan 1, 2024 – Dec 31, 2024)

	,	
Allocation	Use	Cost
Damage Prevention Cooperative Agreements – Livestock (DPCAL's)	27 Livestock Producers	\$81,631
Contracted Range Riders	7 Range Riders	\$49,019
Livestock Losses (Indirect and Direct)	Livestock Producers	\$139,543
Lethal Removal Operations	Reducing Depredations on Livestock	\$110,660
Wolf Management	Management and Research Activities	\$1,271,950
Total		\$1,652,802

Ongoing Research in Washington

- **R. Nickerson (USU)** Researching the effectiveness of Range Riding to Prevent Depredations on Livestock
- **B. Nickerson (Swinomish Indian Tribal Community)** Life on the Edge: Large Mammal Populations on a Wolf Recolonization Frontier
- <u>S. Wasser (UW)</u> Monitoring Impacts of Wolf Recovery on Medium to Large Carnivores and Their Prey in Washington State
- <u>Lara Volski and Vivan Hawkinson (UW)</u> The Social and Ecological Drivers of Human-Wolf Interactions

Recent Publications:

- Anderson, R. M., Charnley, S., Martin, J. V., & Epstein, K. 2024. Large, rugged and remote: The challenge of wolf–livestock coexistence on federal lands in the American West. *People and Nature*, 00, 1–13. https://doi.org/10.1002/pan3.10713
- Malesis, A.N., R.M. Windell, C.M Vanbianchi, L.R. Prugh. 2024. Coyotes take advantage of ungulate carrion subsidies as wolves recolonize Washington. Canadian Journal of Zoology. Vol. 102, No. 10. https://doi.org/10.1139/cjz-2024-0019
- Merz, L., N.T. Bergmann, C.L. Brown, J.V. Martin, C.B. Wardropper, J.T. Bruskotter, and N.H. Carter. 2025. State-level variation drives wolf management in the northwestern United States. Environmental Research Ecology, Vol. 4, No. 1.
- Petracca, L.P., Gardner, B., Maletzke, B.T., and S.J. Converse. 2024. Merging integrated population models and individual-based models to project population dynamics of recolonizing species. *Biological Conservation*. https://doi.org/10.1016/j.biocon.2023.110340
- Petracca, L.P., Gardner, B., Maletzke, B.T., and S.J. Converse. In review. Forecasting dynamics of a recolonizing wolf population under different management strategies. Animal Conservation.

Questions?

