Agenda Item 23

Cougar Hunting Seasons and Regulations

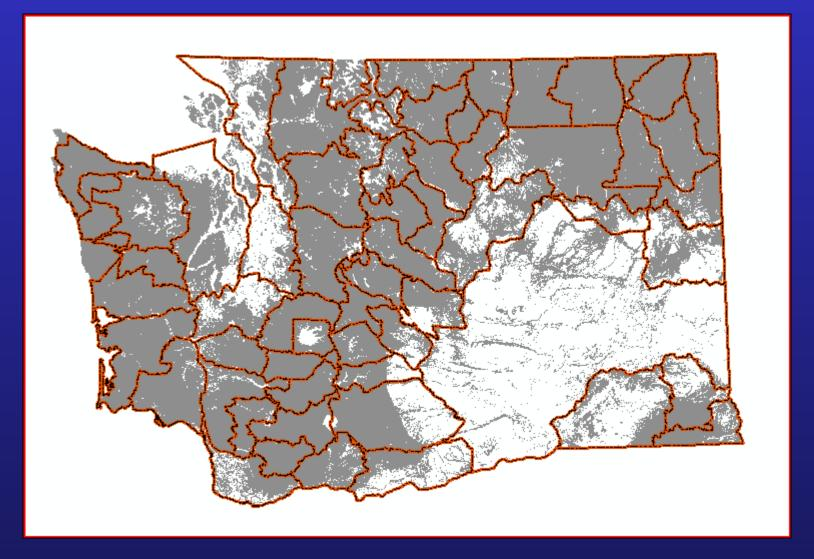


Donny Martorello, Ph.D. Carnivore Section Manager Game Division, Wildlife Program

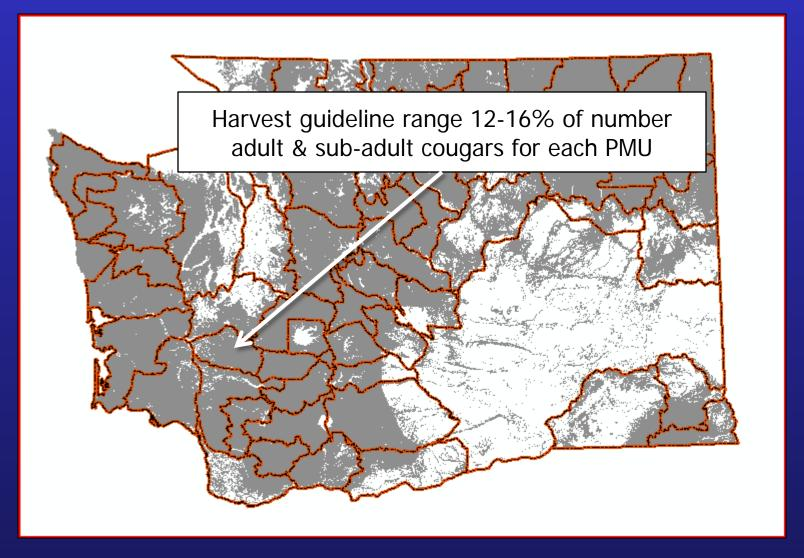
Current Season Structure

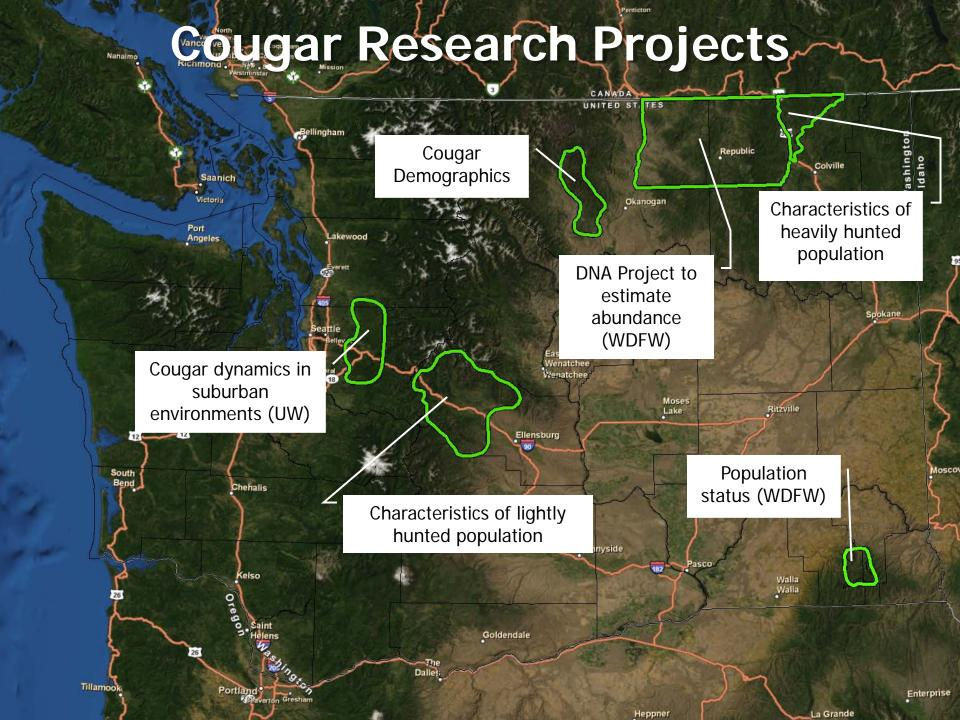
- Early season Sept 1 Dec 31
- Late season Jan 1 Mar 31
- Any legal weapon in both seasons
- Each hunt area (PMU) has a harvest guideline corresponding to 12-16% of cougar population (excluding kittens)
- Starting Jan 1, the Director may close hunt areas that meet or exceed the harvest guideline

Cougar Season Structure 49 Hunt Areas

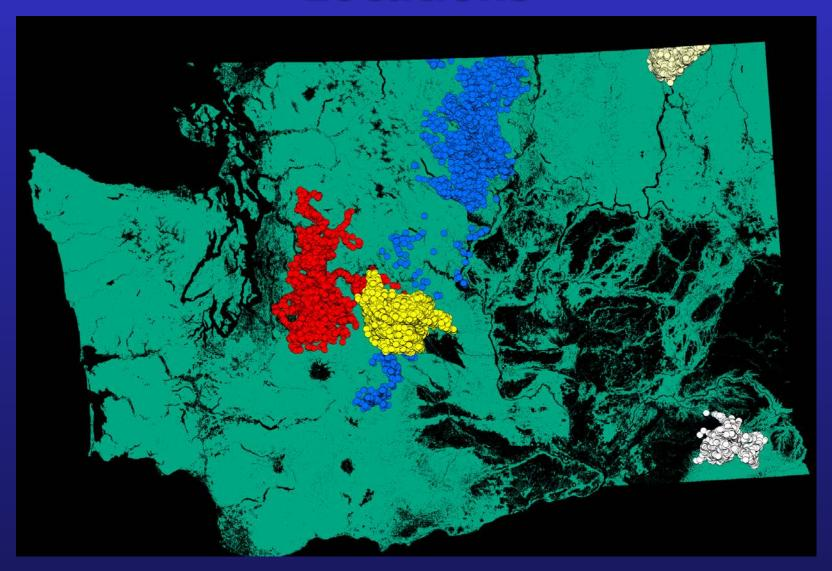


Harvest Guideline for Each Hunt Area



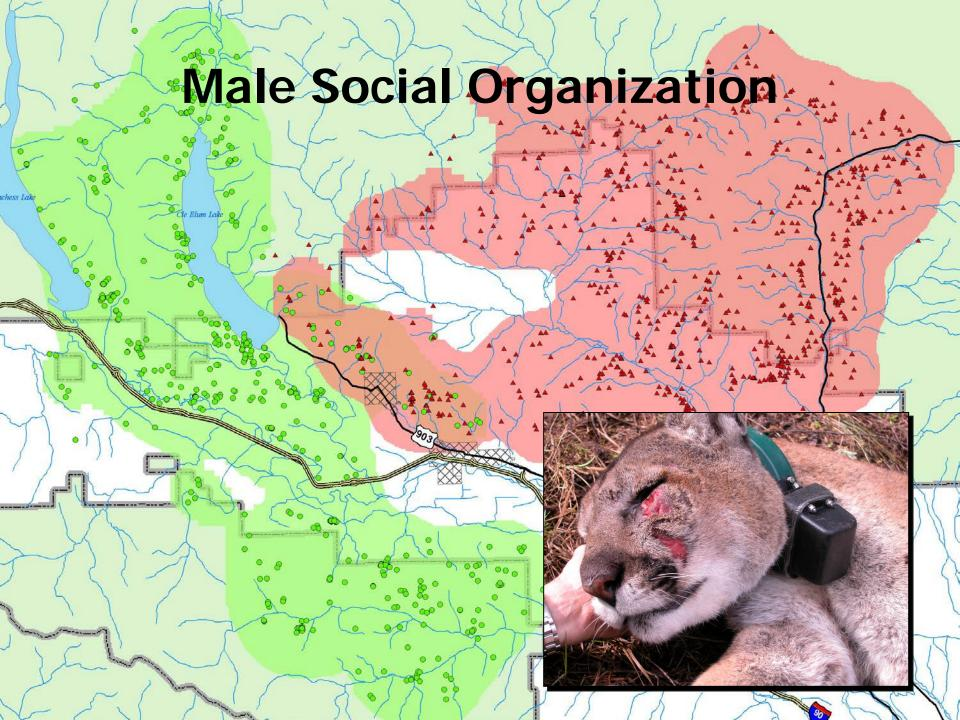


Cougar Distribution and Telemetry Locations



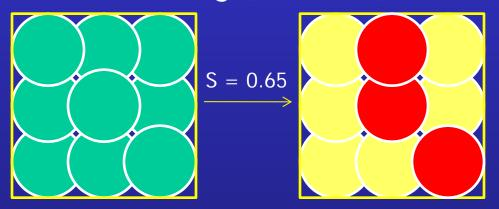


å.	<u>Survival</u>		Density (per 100 km²)	
Area	Male	Female	Adult	Total
Moderate hunting (Cle Elum)	0.65	0.87	1.9	3.6
Heavy hunting (Wedge)	0.48	0.66	1.6	3.5



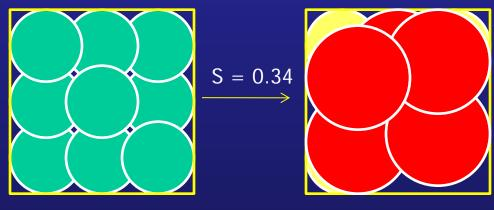
Male Social Organization

Moderate hunting (Cle Elum)





Heavy hunting (Wedge)





Harvest Guidelines Based on **Published Science**

Ecology and Evolution

Open Access

Effects of hunting on cougar spatial organization

Benjamin T. Maletzke¹, Robert Wielgus¹, Gary M. K J. Richard Alldredge³

¹Large Carnivore Conservation Lab, School of the Environment, Washingto

²Washington Department of Fish and Wildlife, 600 Capitol Way North, Oly ³Department of Statistics, Washington State University, Pullman, Washingt



Contents lists available at SciVerse ScienceDirect

Biological Conservation

journal homepage: www.elsevier.com/locate/biocon



Keywords

Cougar, home range, hunting, Puma concolor, spatial organization, territoriality.

Correspondence

Benjamin T. Maletzke, Washington Department of Fish and Wildlife, PO Box 238, South Cle Elum, WA 98943. Tel: 509-592-7324: E-mail: benjamin.maletzke@dfw.wa.gov

Funding Information

Funding and support were provided by National Science Foundation (Grant No. 0423906), U.S. DOE Bonneville Power Administration Fish and Wildlife Program, U.S. Forest Service, Washington Department of Fish and Wildlife, Washington State University, Washington State Department of Transportation, Laura Foreman, Bombarder, Inc., The Cougar Fund, Boeing Corporation,

Abstract

The effects of incre are not well unders affected home rang greater in the heavi lightly hunted popul among areas, sugge sized home ranges overlap than those size and overlap of l

lations that differed home range size and The instability hypo females due to behacollars from 2002 to home range size, tw utilization distributi male and female co

Effects of male trophy hunting on female carnivore population growth

and persistence Robert B. Wielgus a,*, Dana Eleanor Morriso Large Carnivore Conservation Laboratory, School of Environment, Was U.S. Fish and Wildlife Service, Boise, ID, USA ARTICLE INFO Received 17 May 2013 Received in revised form 3 July 2013 Accepted 8 July 2013 Keywords:

Washington Department of Fish and Wildlife, Olympia, WA 98501, USA

Cougars Population growth Compensatory mortality Additive mortality Depensatory mortality

ABSTR

model, which survival, and concolor) show immigration, gested that fe sely compens decreased fen pensatory, ad infanticides f demographic mortality = 0removed the ity = 0.35) ha increased to

Wildlife Society Bulletin; DOI: 10.1002/wsb.299

In My Opinion

Research to Regulation: Cougar Social Behavior as a Guide for Management

RICHARD A. BEAUSOLEIL, Washington Department of Fish and Wildlife, 3515 State Highway 97A, Wenatchee, WA 98801, USA GARY M. KOEHLER, Washington Department of Fish and Wildlife, 2218 Stephanie Brooke, Wenatchee, WA 98801, USA BENJAMIN T. MALETZKE, Washington Department of Fish and Wildlife, P.O. Box 522, Pullman, WA 99163, USA BRIAN N. KERTSON, Washington Department of Fish and Wildlife, 1775 12th Ave NW, Suite 201, Israquah, WA 98027, USA ROBERT B. WIELGUS, Large Carnivore Conservation Lab, Washington State University, Pullman, WA 99163, USA

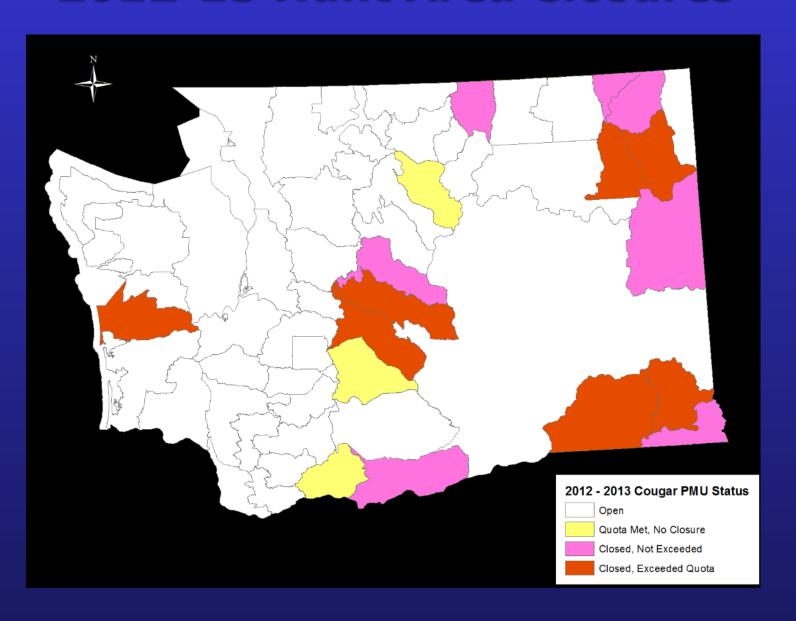
ABSTRACT Cougar (Puma concolor) populations are a challenge to estimate because of low densities and the difficulty marking and monitoring individuals. As a result, their management is often based on imperfect data. Current strategies rely on a source-sink concept, which tends to result in spatially clumped harvest within management zones that are typically approximately 10,000 km2. Agencies often implement quotas within these zones and designate management objectives to reduce or maintain cougar populations. We propose an approach for cougar management founded on their behavior and social organization, designed to maintain an older age structure that should promote population stability. To achieve these objectives, hunter harvest would be administered within zones approximately 1,000 km2 in size to distribute harvest more evenly across the landscape. We also propose replacing the term "quota" with "harvest threshold" because quotas often connote a harvest target or goal rather than a threshold not to exceed. In Washington, USA,



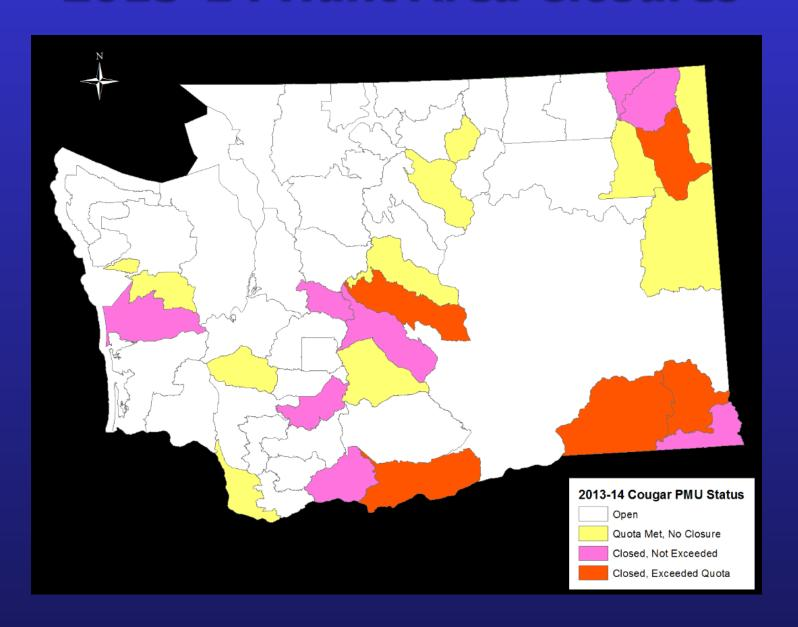




2012-13 Hunt Area Closures



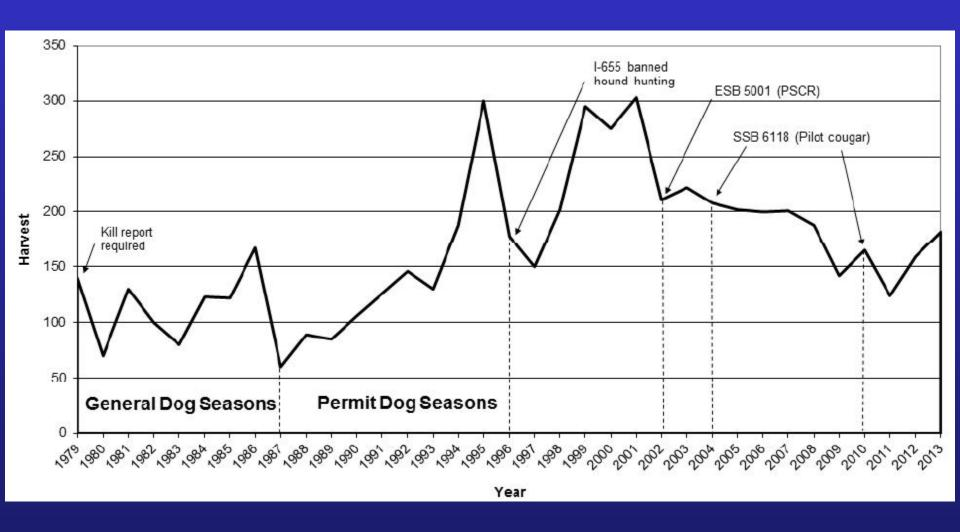
2013-14 Hunt Area Closures



Hunt Statistics

ITEM	2012-2013	2013-2014
Total hunt areas	49	49
Hunt areas closed in initial review after Dec 31	16% (8/49)	16% (8/49)
Total hunt areas closed	20% (10/49)	31% (15/49)
Hunt areas remained open until March 31	80% (39/49)	69% (34/49)
Hunt areas that exceeded 16% harvest rate	14% (7/49)	10% (5/49)
Total harvest	159	177
Number of cougars harvested in excess of 16%	13	17
Allowable harvest	205-277	205-277

Cougar Harvest Trend



Recommendation

- Status Quo harvest guidelines
 - Review harvest guidelines prior to next 3-year season setting process
- Extend season to April 30 annually (add 1 month)
 - Provide more opportunity in 75% of state
- Direct agency to close hunt areas, rather than delegated to Director

Questions?