#### 2014 Puget Sound Dungeness Crab Fishery





Rich Childers; Puget Sound Shellfish Manager, Fish Program
Mike Cenci; Deputy Chief of Enforcement, Enforcement Program
Washington Fish and Wildlife Commission Meeting
April 10, 2014

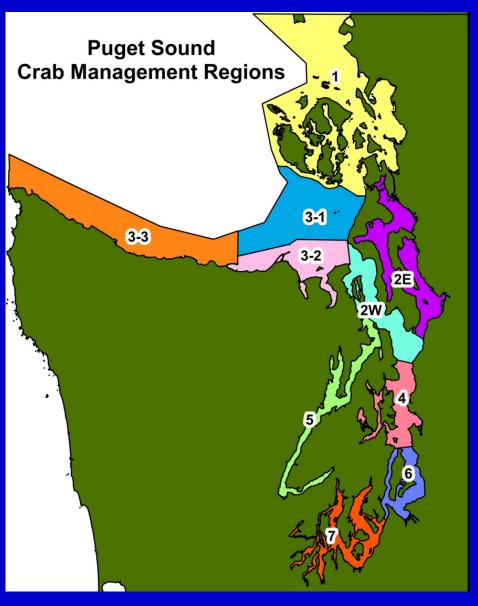
#### **Presentation Outline**

- Key elements of the Puget Sound crab fishery policy (C-3609)
- Performance and harvest of the 2014 Puget Sound commercial and recreational crab fisheries
- 2014 recreational crab fishery education and outreach program
- Crab fishery regulation compliance data collected by enforcement

#### **Puget Sound Crab Fishery Policy C-3609**

- A revised policy was adopted by the Commission on October 1, 2010
- Protect and conserve the Puget Sound Dungeness crab resource
- Provides for recreational and commercial fisheries
- Maintains a base recreational season from year to year
  - July Labor Day 5 days per week, including weekends
  - October December winter season 7 days/week (dependent on state share remaining after summer season)
  - 5 crab daily bag limit
- Develop and implement cooperative education and outreach program

#### **Puget Sound Crab Fishery Management**

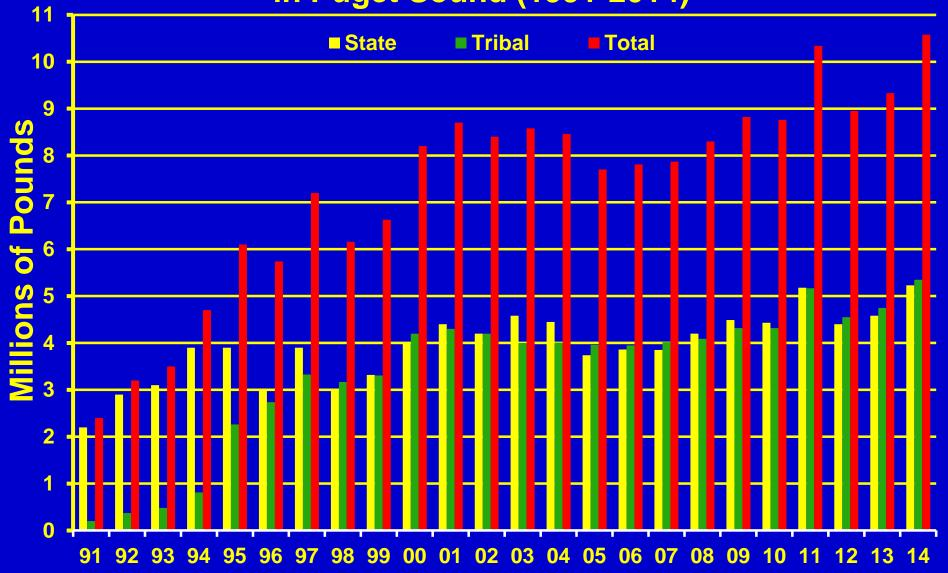


- Seven management regions
- Policy C-3609 provides commercial and recreational opportunity in Regions 1,2, and 3. Regions 4,5,6,and 7 are reserved for recreational only
- Region specific annual harvest quotas are set pre-season to increase stability and predictability in fisheries
- Regional State/Tribal harvest shares are established annually through comanagement agreements.
- June through May management period with soft-shell closures during spring and early summer months

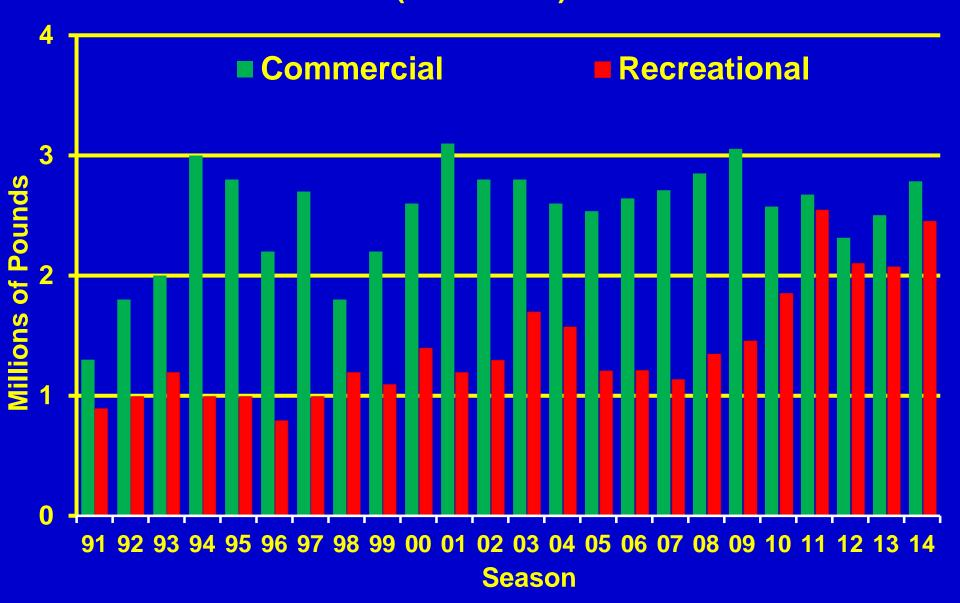
#### **2014 Commercial and Recreational Fisheries**



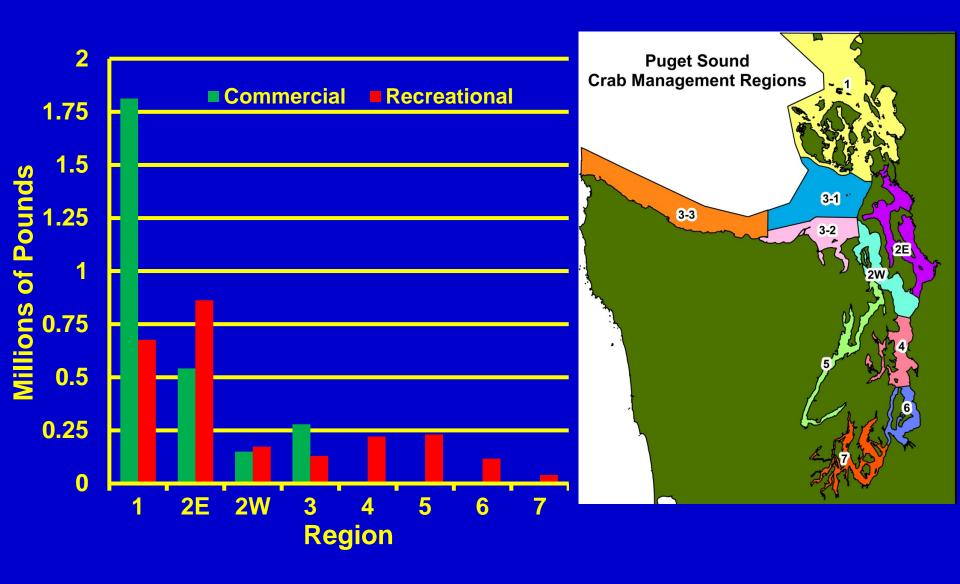
## State and Tribal Dungeness Crab Harvest in Puget Sound (1991-2014)



## Dungeness Crab Harvest for State Fisheries in Puget Sound (1991-2014)

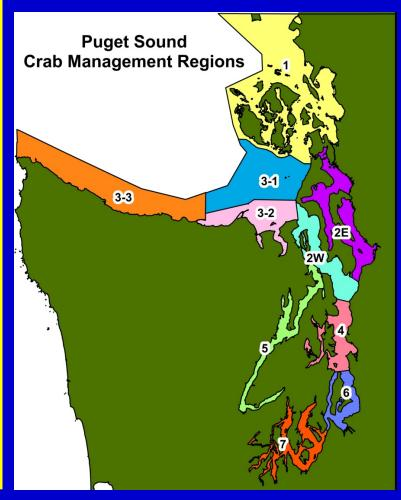


#### 2014 Dungeness Crab Harvest for State Fisheries by Region



#### Recreational and Commercial Fishery Openings in 2014

Region	Summer Recreational Season	Winter Recreational Season	Commercial Fishery
1	Yes	Yes	Yes
2E	Yes	Yes	Yes
2W	Yes	Yes	Yes
3	Yes	Yes	Yes
4	Yes	No	
5	Yes	Yes	
6	Yes	No	
7	Yes	Yes	



**2007 – 2014 Recreational Dungeness Crab Catch Card Statistics** 

				CRC	Percent Returns
	Socon	CRC	CRC	Reported	Internet +
	Season		Returned	Internet	Returned
	2007	210,327	34,400	32,373	32%
	2008	210,893	26,037	43,919	33%
	2009	236,665	37,128	72,172	45%
Summer	2010	208,462	29,406	77,472	<b>52</b> %
Summer	2011	230,355	31,222	89,095	<b>52</b> %
	2012	200,711	26,504	79,895	53%
	2013	214,692	26,236	90,379	54%
	2014	213,741	25,276	91,270	55%
	2007	157,905	10,281	6,388	11%
	2008	207,143	10,993	10,871	11%
	2009	89,259	11,909	27,382	44%
Winter	2010	70,763	9,633	27,346	<b>52%</b>
	2011	28,514	4,675	13,899	65%
	2012	27,711	4,508	13,357	65%
	2013	29,638	4,419	15,223	66%
	2014	35,371	5,040	17,401	63%

#### **Number of "New" Recreational Crab Fishers 2010-2014**

Season	Total Crab Endorsements Issued	New Recreational Crab Fishers	Percentage New Recreational Crab Fishers
2010	213,013	73,845	34%
2011	237,129	82,944	35%
2012	209,957	57,548	27%
2013	214,685	62,291	29%
2014	223,184	64,133	29%

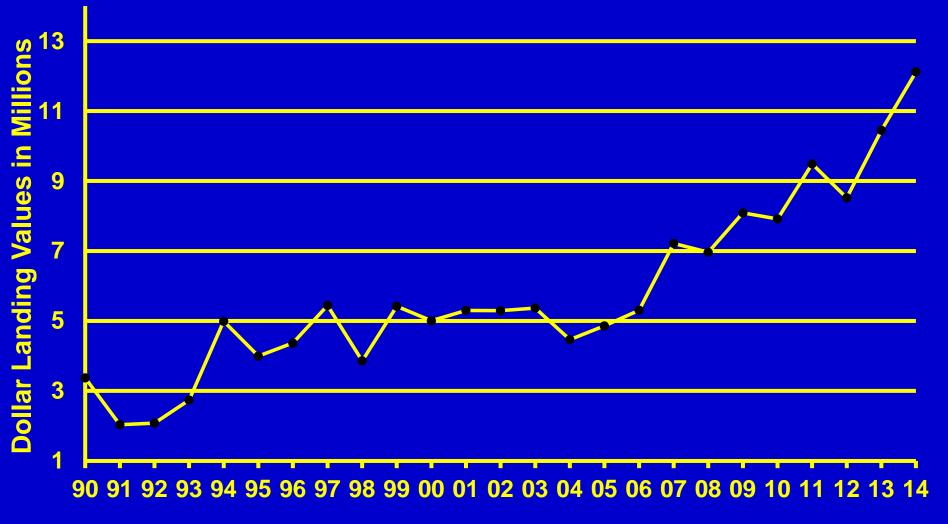
#### Number of Puget Sound Commercial Dungeness Crab Licenses Owned by Individual Fishers or Companies

- Limited entry fishery since 1981
- ➤ Limited to 250 transferable permits

	2014 Season		
Number of Licenses Owned	Number of Owners (%)	Number of Licenses	
1	77 (56%)	77	
2	46 (34%)	92	
3	6 (4%)	18	
≥4	8 (6%)	62	
Totals	137	249	

### Total Adjusted Ex-Vessel Landing Values for the Puget Sound Commercial Crab Fishery (1990-2013 actual) (2014 projected)

Ex-vessel values were adjusted to 2014 dollars using a Consumer Price Index (CPI) conversion maintained by the United States Department of Labor Statistic



Season

#### **Education – Outreach – Enforcement**



#### **Education and Outreach Program**

Long Term Goal Improve Regulation Compliance in the Recreational Dungeness Crab Fishery

- Key Program Message: Know Before You Go
- Education and Outreach partnership and steering committee
  - -WDFW fishery managers and enforcement officers
  - -Puget Sound Anglers
  - -Coastal Conservation Association
  - -Northwest Marine Trade Association
  - -Recreational crab fishery advisors
  - -WSU Beach Watchers
  - -County Marine Resource Committees (MRC)

#### **Education and Outreach Program Focus**

- Resource conservation violations
  - Possession of undersized or female crab
  - Rot cord/Escape cord
- Resource allocation violations
  - Exceeding daily llimit
  - Failure to record and report catch
- Closed Season crabbing

#### 2014 Education and Outreach Program

- Crabbing in Puget Sound brochures
  - Mailed to households that purchased crab endorsements
  - Distributed by license dealers and at education-outreach programs
- 4,000 crabber packets including escape cord sheet, waterproof crab guide, and crab brochure (~4,000 also had crab gauges)
- Boat shows, sportsman events, Everett crab derby
- Pre season newspaper coverage
- WDFW enforcement crab fishery emphasis patrols
- WDFW website link specific to Puget Sound crab
- "Report your catch" reminder post cards mailed to all fishers
- Crabbing in Puget Sound web video on agency website

## Violator Types (Recreational)



#### WDFW Enforcement Crab Rule Compliance Emphasis Patrols



- 41 officers involved in summer 2014 emphasis
- Primarily on the water contacts
- 4,809 fishers contacted in 2014
   (3,494 in 2013 and 3,814 in 2012)
- 5,952 crab checked in 2014
   (4,031 in 2013 and 5,864 in 2012)



#### **Results of Enforcement Emphasis Patrols**

	Enforcement Contacts (Successful Crabbers Only)				
Category	2010	2011	2012	2013	2014
Possession of undersize crab	10%	8%	9%	8%	9%
Possession of female crab	0.6%	0.9%	0.8%	1.01%	1.09%
Exceeding daily limit	3.3%	3.2%	1.7%	1.4%	1.6%
CRC in possession	98%	98%	98%	98%	98%
CRC violation (fail to record)	24.0%	19.4%	19.9%	16.5%	17.4%

<sup>\*</sup> Proper marking of recreational gear (buoys) is a continuing problem

## Enforcement –Fish Management Closed Season Compliance Emphasis patrols



### The Proactive Approach





- Closed season shellfish pot emphasis patrols initiated in 2011, and expanded in 2012 and continued in 2013 and 2014
- included all Marine Areas
- Recovery efforts focused on removal of unauthorized/lost/illegal gear before it becomes "derelict"
- Actual % of derelict pots (i.e. lost or abandoned) is unknown



# Puget Sound Closed Season Shellfish Pot Recovery Results



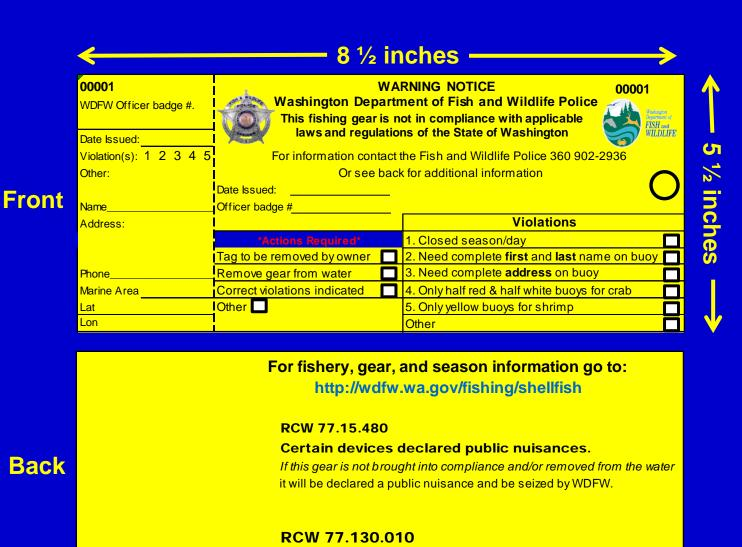


	Patrol Days	Pots Recovered
2011	42	1,319
2012	44	1,024
2013	28	405
2014	26	555
Total	140	3,303

#### **Problems and Challenges with Closed season Gear Recovery**

- Storage and processing time that is required due to the large volume of gear recovered
- Not able to identify fisher due to Improperly marked buoys
- Fishers assuming gear was stolen
- Removing gear does not result in enforcement contact or educational opportunity

#### 2015 Gear Tag Program



**Unclaimed personal property** 

This tag serves as official notice under R.C.W. 77.130.010.

### Commercial Regulations Enforced

- Pot limits
- Gear restrictions
- Limited entry enforcement
- Size, sex, and shell condition
- Undocumented catch
- Canadian Vessel Incursions

# The Illegal Shellfish Trade (a focused approach)



#### Summary

- Recreational fisheries were open 5 days per week in most regions from July 1 through Labor Day (Sept 1)
- Winter recreational openings occurred in all regions except 4 and 6
- Commercial fishery occurred in regions 1, 2, and 3 as per policy C-3609
- In partnership with organized angler groups and NGOs an extensive crab fishery education and outreach program was continued in 2014
- Overall the regulation compliance in the recreational fishery is good
- Recreational rule compliance needing improvement
  - "immediate" recording of crab on the catch record card (CRC)
  - Proper marking of recreational gear
- Closed season gear removal emphasis patrols continue to be successful at removing large numbers of "derelict pots"

#### **Questions**



