2015 Puget Sound Dungeness Crab Fishery







Rich Childers; Puget Sound Shellfish Manager, Fish Program Mike Cenci; Deputy Chief of Enforcement, Enforcement Program Washington Fish and Wildlife Commission Meeting

April 9, 2016

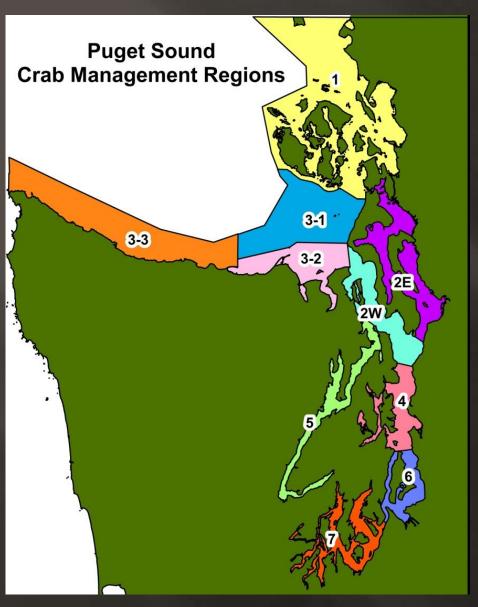
Presentation Outline

- Key elements of the Puget Sound crab fishery policy (C-3609)
- Performance and harvest of the 2015 Puget Sound commercial and recreational crab fisheries
- 2015 recreational crab fishery education and outreach program
- Crab fishery regulation compliance data collected by enforcement and fish program staff

Puget Sound Crab Fishery Policy C-3609

- A revised policy was adopted by the Commission on October 1, 2010.
- Protect and conserve the Puget Sound Dungeness crab resource
- Provides for recreational and commercial fisheries
- Maintains a base recreational season from year to year
 - July Labor Day 5 days per week, including weekends
 - October December winter season 7 days/week (dependent on state share remaining after summer season)
 - 5 crab daily bag limit
- Develop and implement cooperative education and outreach program

Puget Sound Crab Fishery Management



- Seven management regions
- Policy C-3609 provides commercial and recreational opportunity in Regions 1,2, and 3. Regions 4,5,6,and 7 are reserved for recreational only
- Region specific annual harvest quotas are set pre-season to increase stability and predictability in fisheries
- Regional State/Tribal harvest shares are established annually through comanagement agreements.
- June through May management period with soft-shell closures during spring and early summer months

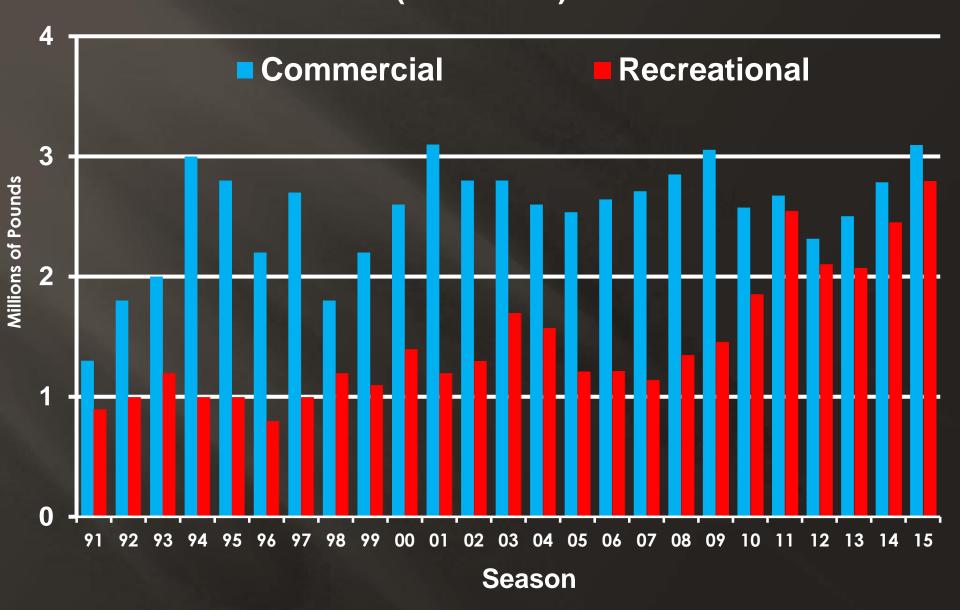
2015 Commercial and Recreational Fisheries



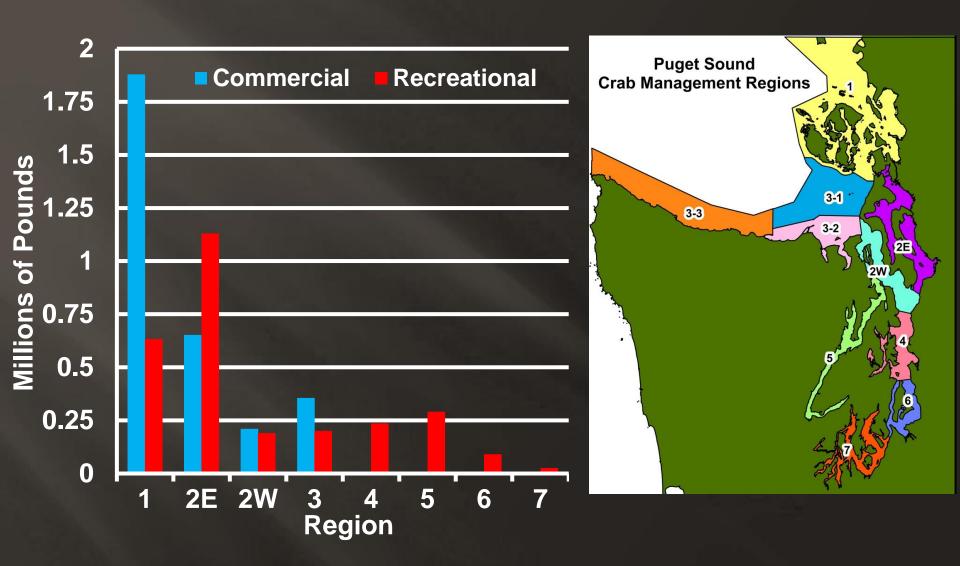
State and Tribal Dungeness Crab Harvest in Puget Sound (1991-2015)



Dungeness Crab Harvest for State Fisheries in Puget Sound (1991-2015)

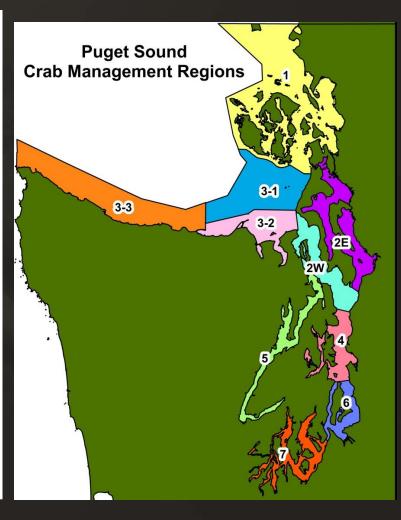


2015 Dungeness Crab Harvest for State Fisheries by Region



Recreational and Commercial Fishery Openings in 2015

Region	Summer Recreational Season	Winter Recreational Season	Commercial Fishery
1	Yes	Yes	Yes
2E	Yes	Yes	Yes
2W	Yes	Yes	Yes
3	Yes	Yes	Yes
4	Yes	Yes	THEFT
5	Yes	Yes*	
6	Yes	Yes	u. /4
7	Yes	Yes	



^{*} Winter recreational fishery extended to February 29.

2007 – 2015 Recreational Dungeness Crab Catch Card Statistics

	Season	CRC Issued	CRC Returned	CRC Reported Internet	Percent Returns Internet + Returned
	2007	210,327	34,400	32,373	32%
	2008	210,893	26,037	43,919	33%
	2009	236,665	37,128	72,172	45%
1000	2010	208,462	29,406	77,472	52%
Summer	2011	230,355	31,222	89,095	52%
	2012	200,711	26,504	79,895	53%
	2013	214,692	26,236	90,379	54%
77000	2014	213,741	25,276	91,270	55%
	2015	232,621	25,685	94336	52%
	2007	157,905	10,281	6,388	11%
	2008	207,143	10,993	10,871	11%
	2009	89,259	11,909	27,382	44%
	2010	70,763	9,633	27,346	52%
Winter	2011	28,514	4,675	13,899	65%
	2012	27,711	4,508	13,357	65%
	2013	29,638	4,419	15,223	66%
	2014	35,371	5,040	17,401	63%
	2015	36,398	5,039	18,284	64%

Number of "New" Recreational Crab Fishers 2010-2015

	Total Crab		Percentage
	Endorsements	New Recreational	New Recreational
Season	Issued	Crab Fishers	Crab Fishers
2010	213,013	73,845	34%
2011	237,129	82,944	35%
2012	209,957	57,548	27%
2013	214,685	62,291	29%
2014	223,184	64,133	29%
2015	243,043	70,613	29%

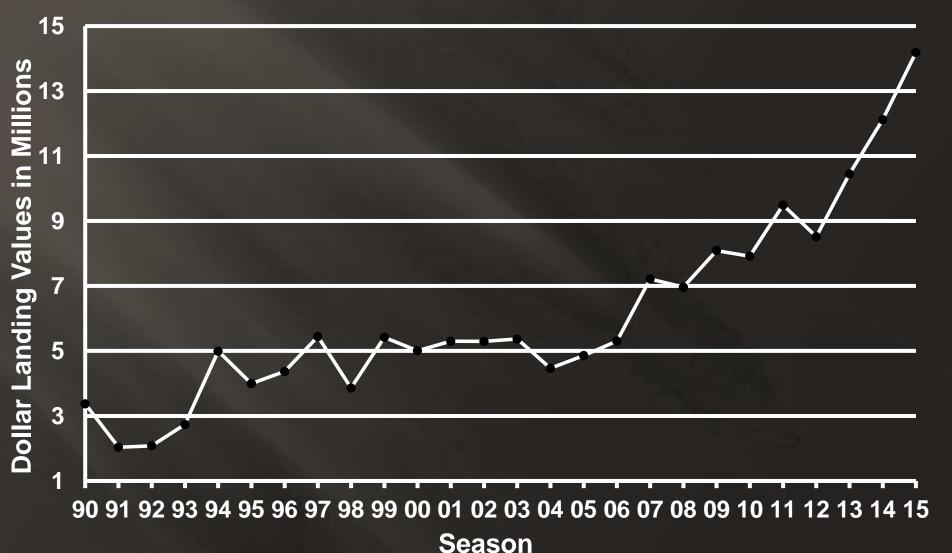
Number of Puget Sound Commercial Dungeness Crab Licenses Owned by Individual Fishers or Companies

- Limited entry fishery since 1981
- > Limited to 249 transferable permits

	2015 Season		
Number of Licenses Owned	Number of Owners	Number of Licenses	
1	74	74	
2	44	90	
3	6	18	
4	5	20	
≥4	4	47	
Totals	134	249	

Total Adjusted Ex-Vessel Landing Values for the Puget Sound State Commercial Crab Fishery (1990-2015)

Ex-vessel values were adjusted to 2015 dollars using a Consumer Price Index (CPI) conversion maintained by the United States Department of Labor Statistic



Education – Outreach – Enforcement



Education and Outreach Program

Long Term Goal Improve Regulation Compliance in the Recreational Dungeness Crab Fishery

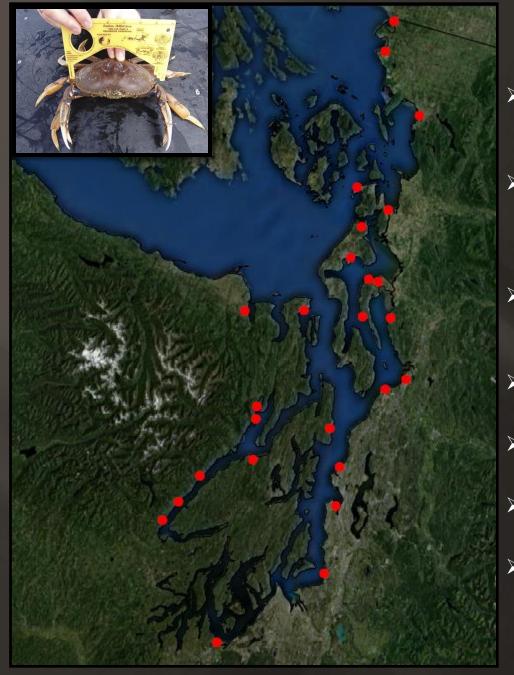
- Key Program Message: Know Before You Go
- Education and Outreach partnership and steering committee
 - -WDFW fishery managers and enforcement officers
 - -Puget Sound Anglers
 - -Coastal Conservation Association
 - -Northwest Marine Trade Association
 - -Recreational crab fishery advisors
 - -Northwest Straits Commission
 - -Northwest Straits Foundation
 - -County Marine Resource Committees (MRC)

Education and Outreach Program Focus

- Resource conservation violations
 - Possession of undersized or female crab
 - Rot cord/Escape cord
- Resource allocation violations
 - Exceeding daily llimit
 - Failure to record and report catch
- Closed Season crabbing

2015 Education and Outreach Program

- Crabbing in Puget Sound brochures
 - Mailed to households that purchased crab endorsements
 - Distributed by license dealers and at education-outreach programs
- 4,000 crabber packets including escape cord sheet, waterproof crab guide, and crab brochure (~1,000 also had crab gauges)
- Boat shows, sportsman events, Everett crab derby
- Pre season newspaper coverage
- WDFW enforcement crab fishery emphasis patrols
- WDFW website link specific to Puget Sound crab
- "Report your catch" reminder post cards mailed to all fishers
- Crabbing in Puget Sound web video on agency website
- Offload site fisher surveys/interviews




2015 Offload Site Survey

- Goal: Collect CRC compliance data after crabbing trips are completed;
- Site surveys were conducted systematically throughout the summer season (July 1 to Sept 7);
- Both weekday and weekend visits were attempted;
- 28 survey locations
- > 136 site surveys conducted
- 1,191 crabbers were interviewed
- 5,061 crabs were measured

Results of the Offload Site Crab Fisher Surveys

	Offload Site Contacts (Successful Crabbers Only)				
Category	2010	2011	2012	2013	2015
Possession of undersize crab	10%	4%	6%	3%	7%
Possession of female crab	0.3%	0%	0.3%	0.1%	0.3%
Exceeding daily limit	0.7%	0.2 %	0.5%	0.3%	0.1%
CRC in possession	98%	98%	97%	99%	99%
CRC violation (fail to record)	13%	11%	12%	9%	6%

Crab Fishery Enforcement Recreational Fisher Violator Types



WDFW Enforcement Crab Rule Compliance Emphasis Patrols



- 44 officers involved in summer 2015 emphasis
- Primarily (83%) on the water contacts

	2012	2013	2014	2015
Fishers Contacted	3,814	3,494	4,809	3,659
Number of Crab checked	5,864	4,013	5,952	6,717

Results of Enforcement Emphasis Patrols


	Enforcement Contacts (Successful Crabbers Only)					
Category	2010	2011	2012	2013	2014	2015
Possession of undersize crab	10%	8%	9%	8%	9%	7%
Possession of female crab	0.6%	0.9%	0.8%	1%	1%	1.2%
Exceeding daily limit	3.3%	3.2%	1.7%	1.4%	1.6%	2.6%
CRC violation (fail to record)	24.0%	19.4%	19.9%	16.5%	17.4%	17.2%

^{*} Proper marking of recreational gear (buoys) is a continuing problem

Closed Season Compliance Emphasis patrols

Joint Effort: State-Tribal Enforcement –Fish Management





- Lost or abandoned
- Closed season poaching
- Foreign fishing incursions
- Non-compliant gear

The Proactive Approach



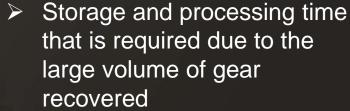


- Closed season shellfish pot emphasis patrols initiated in 2011, expanded in 2012, and continued in 2013, 2014, and 2015
- included all Marine Areas
- Recovery efforts focused on removal of unauthorized-lost-illegal gear before it becomes "derelict"
- Gear warning notice program initiated in 2015 (gear is disabled and tagged)
- Actual % of derelict pots (i.e. lost or abandoned) is unknown

Problems and Challenges with Closed season Gear Recovery

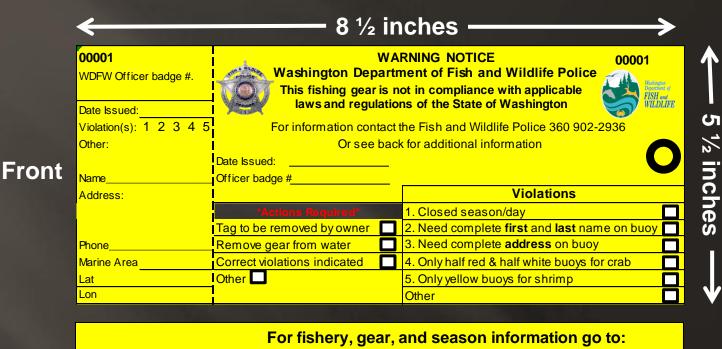






- Not able to identify fisher due to Improperly marked buoys
- Fishers assuming gear was stolen
- Removing gear does not result in enforcement contact or educational opportunity

2015 Gear Tag Program



Back

http://wdfw.wa.gov/fishing/shellfish

RCW 77.15.480

Certain devices declared public nuisances.

If this gear is not brought into compliance and/or removed from the water it will be declared a public nuisance and be seized by WDFW.

RCW 77.130.010

Unclaimed personal property

This tag serves as official notice under R.C.W. 77.130.010.

Puget Sound Closed Season Shellfish Pot Recovery Results







	Patrol Days	Pots Recovered	Pots Disabled and Tagged
2011	42	1,319	NA
2012	44	1,024	NA
2013	28	405	NA
2014	26	555	NA
2015	25	1,099	187
Total	165	4,402	187

Commercial Regulations Enforced

- > Pot limits
- Gear restrictions
- Limited entry enforcement
- > Size, sex, and shell condition
- Undocumented catch
- Canadian Vessel Incursions

The Illegal Shellfish Trade (a focused approach)



Summary

- Recreational fisheries were open 5 days per week in most regions from July 1 through Labor Day (Sept 1)
- Winter recreational openings occurred in all regions
- Commercial fishery occurred in regions 1, 2, and 3 as per policy C-3609
- In partnership with organized angler groups and NGOs an extensive crab fishery education and outreach program was continued in 2015
- Overall the regulation compliance in the recreational fishery is good
- Recreational rule compliance needing improvement
 - "immediate" recording of crab on the catch record card (CRC)
 - Proper marking of recreational gear
- Closed season gear removal emphasis patrols continue to be successful at removing large numbers of "derelict pots"

Questions



