"The views, opinions and findings contained in this report are those of the authors(s) and should not be construed as an official Department of the Army position, policy or decision, unless so designated by other official documentation."





USACE WALLA WALLA DISTRICT MISSIONS

(AS ASSIGNED BY THE UNITED STATES CONGRESS)



Fish Passage



Hydropower



Navigation



Recreation & Wildlife







FOUR LOWER SNAKE RIVER DAMS FEATURE

- 6 generating units
- 8 spillbays
- Navigational locks
- Adult fish ladders
- Juvenile fish facilities
 - Bypass
 - Collection
 - Condition sampling







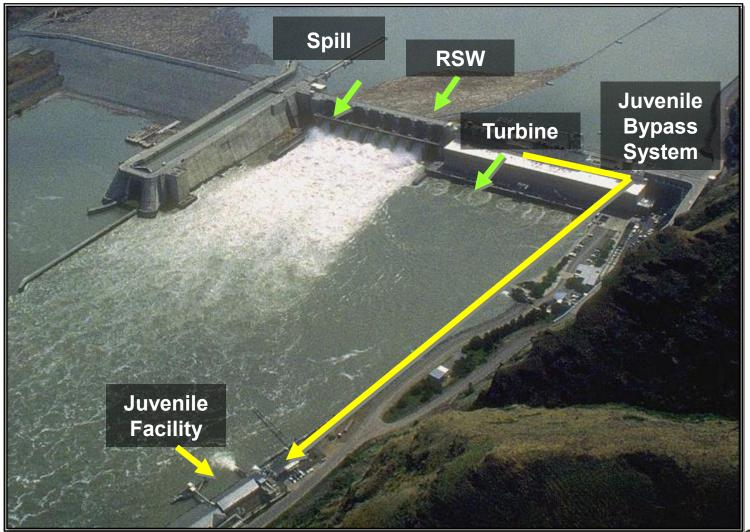
LOWER GRANITE DAM







LOWER GRANITE JUVENILE PASSAGE







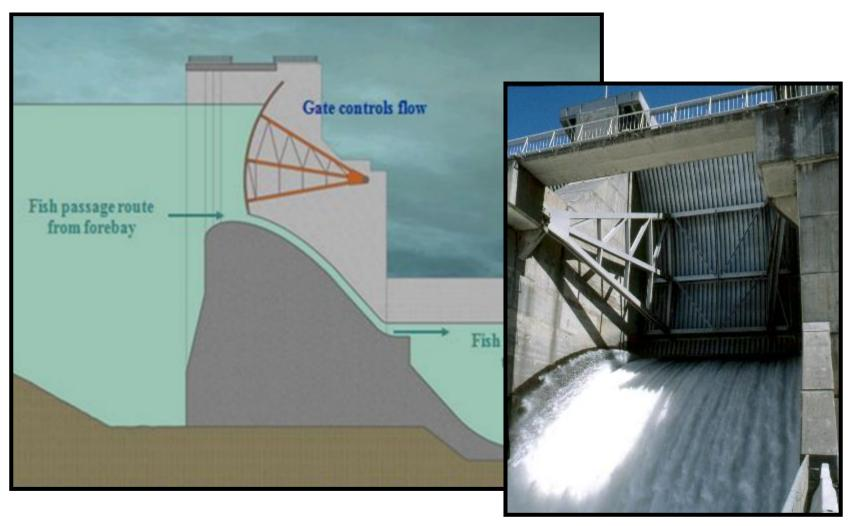


LOWER GRANITE SPILLWAYS WITH RSW (REMOVABLE SPILLWAY WEIR)





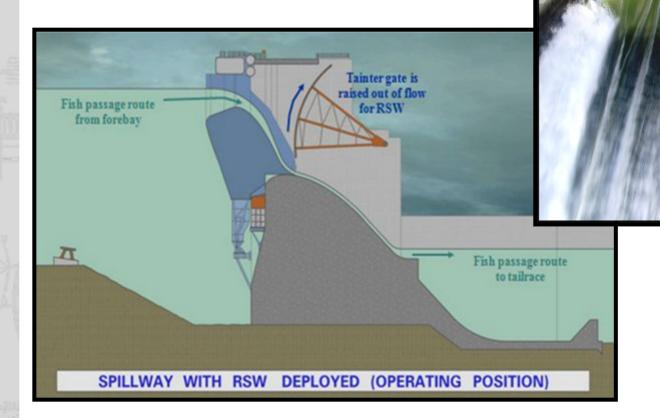
TRADITIONAL SPILL







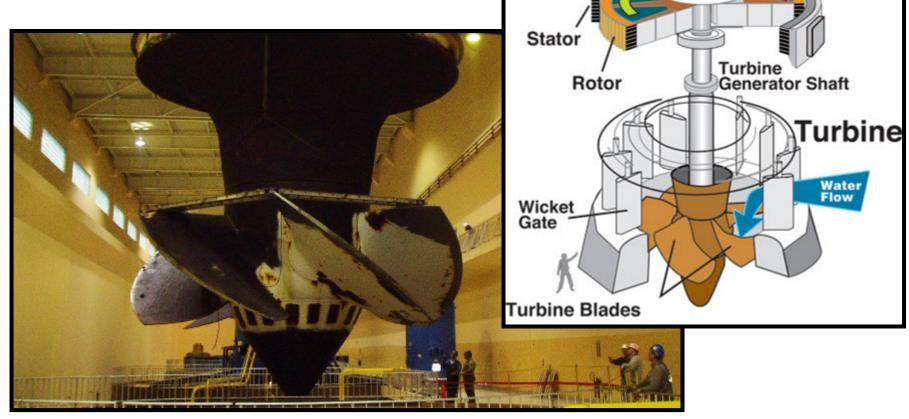
SURFACE BYPASS: REMOVABLE SPILLWAY WEIR







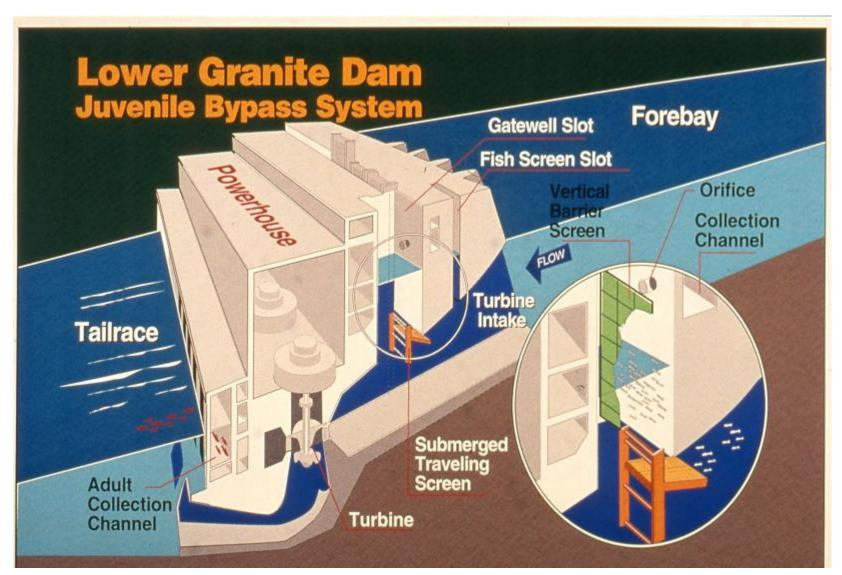
TURBINE PASSAGE





Generator









FACILITY COLLECTION

- Secondary bypass
- Sample
- PIT tag interrogation
- Collection for transport
 - Raceways
 - Barge direct load
 - Trucking
- Research












Lower Granite Dam

Yearling Chinook Passage & Survival Estimates (2006)








Lower Granite Dam Steelhead Passage & Survival Estimates (2006)



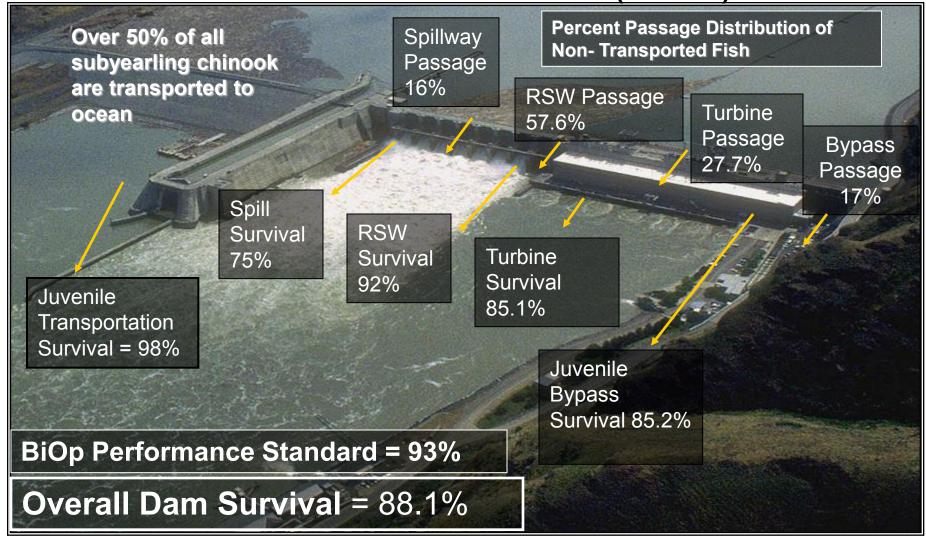




Lower Granite Dam

Subyearling Chinook Passage & Survival Estimates (2007)





SAMPLING

- Condition
- Species Composition
- Transport Data
- PSMFC GBT monitoring
- LWG JFF 2016 research collection
 - 458,051 smolts
 - 9 research projects
 - 6 agencies











CURRENT JUVENILE FACILITY PROJECTS

- NMFS in-river vs transport smolts into RWs
- NMFS Reach Survival smolts into RWs
- NMFS migration monitoring of wild spring/summer chinook PIT tagged SbyC collection

- IDFG Genetic Stock Identification from SMP sample
- USGS Subyearling Chinook PIT tag Size Detection Efficiency
- CRITFC/NPT Kelt rehabilitation genetic samples, PIT-tag, and transport



JUVENILE BYPASS UPGRADE

- Widen collections channel
- Replace 10" with 14" orifices
- Reduces velocity
- Enables visual inspections
- Provides water control
- Operational March 2018



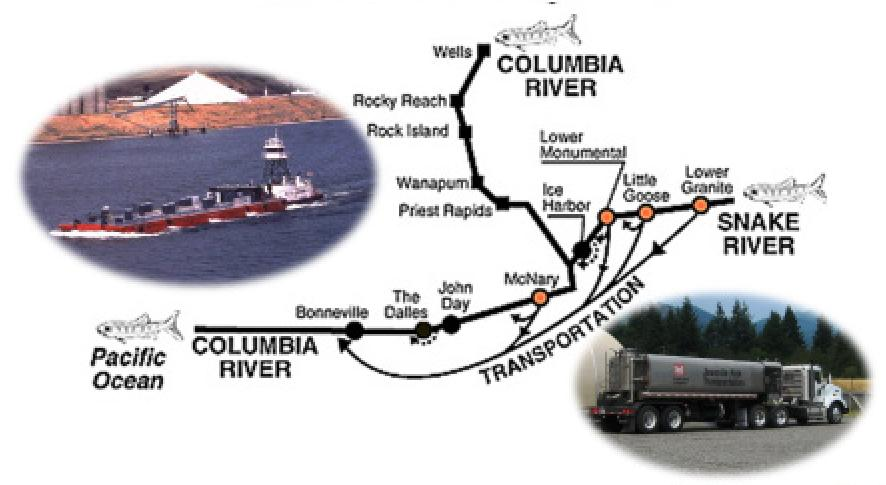








JUVENILE SALMON TRANSPORTATION









EARLY TRANSPORTATION EFFORTS



During the early years of Operation Fish Run, sea planes transported fingerlings downstream. The seaplanes worked well, getting the fingerlings downriver quickly, but proved too costly to continue.



Plastic pipe transports juvenile fish from dam bypass system into fish transportation barge.



Operation Fish Run transportation tanker, 1971.



Fish transportation barge, 1984.





BARGE AND TRUCK CAPACITIES

Barge Capacities						
Barge Series	Gallons	Inflow (gpm)	Fish (lbs)			
2000	85,000	4,600	23,000			
4000	100,000	10,000	50,000			
8000	150,000	15,000	75,000			





Truck Capacities					
Truck type	Gallons	Fish (lbs)			
Semi-truck	3,500	1,750			
Midi-tank	300	150			
Mini-tank	150	75			





TRANSPORTATION

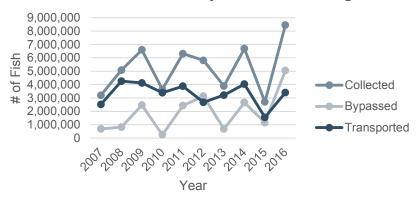
2016 Collection

Collected

Percent

- Bypassed 5,048,063
- Barged 3,379,603
- Trucked 22,529
- Fallbacks 7,091

LWG Juvenile FacilityTen Year Averages



Snake River Passage and Transport Summary

for Wild Migrant Steelhead
Data thru 5/24/2017
Current Transport Prediction: 34%

100
80
60
40
20
Lower Granite Arrival
Total System Transport

Fraction McNary Arrival

Snake River Passage and Transport Summary for PIT-Tagged Wild Run-At-Large Yearling Chinook

Data thru 5/24/2017
Current Transport Prediction: 14%

100

80

60

40

20

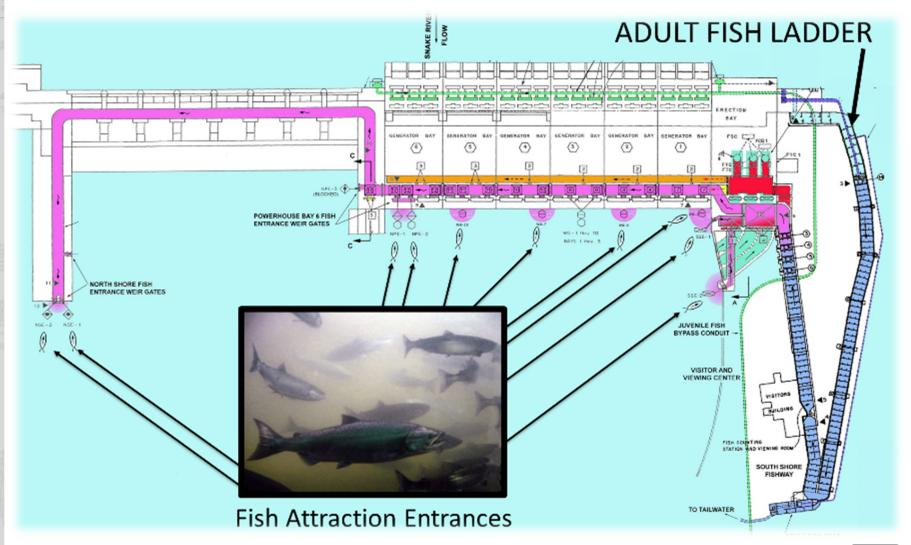
Lower Granite Arrival — Total System Transport

Total System Transport





LOWER GRANITE DAM

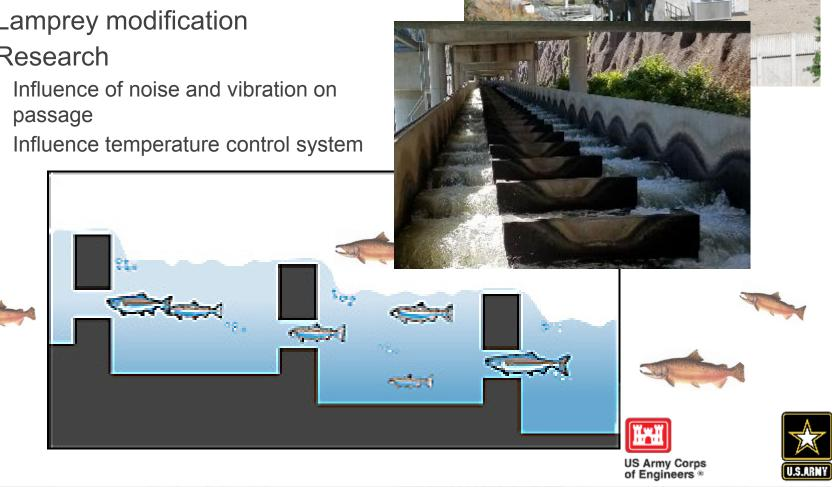






ADULT PASSAGE

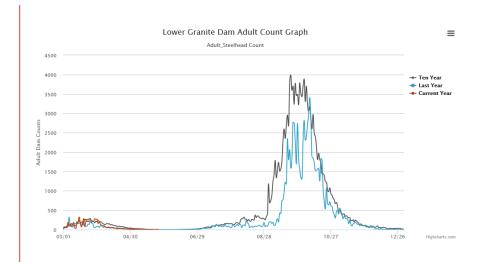
- Adult fish count station
- Pit tag detection
- Adult fish trap
- Lamprey modification
- Research
 - Influence of noise and vibration on passage

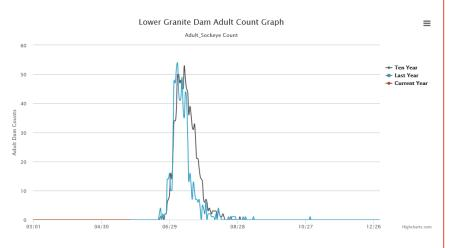


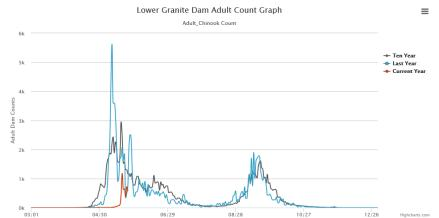
ADULT FISH PASSAGE

LWG Adult fish count schedule

- Daily Apr 1-Oct 31
- Nighttime Jun 1- Sep 31
- Video Mar 1-31 and Nov 1-Dec 31
- Annual maintenance January 2-February 13


















FISH LADDER EXIT TEMPERATURE CONTROL









ADULT TRAP COLLECTION

2016 total collection 45,265 fish

- IDFG collected/sampled
 - 20,325 steelhead
 - 14,470 spring/summer Chinook
 - 205 Sockeye (genetic sample only)
- WDFW Aug 18-Oct 11
 - 2,603 Fall Chinook transported to Lyons Ferry Hatchery
- NPT Sep 22-Nov 4
 - 960 Fall Chinook transported to Cherry Lane Hatchery

Emergency Transport Operation

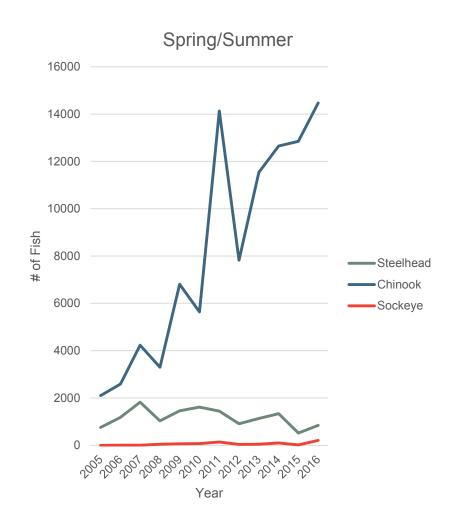
- IDFG Sockeye collection in 2015
- NPT Coho collection 2015 and 2016

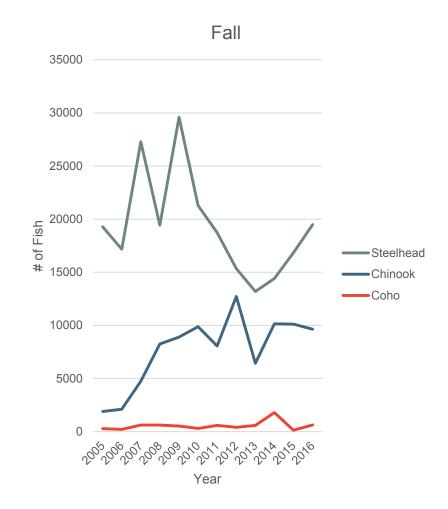






ADULT TRAP SAMPLING TOTALS









FALL CHINOOK BROOD STOCK HAULED

	LFH	NPTH	Total Hauled	Released	Total Handled
2009	3396	1968	5364	3530	8894
2010	2789	1040	3829	6044	9873
2011	2302	584	2886	5171	8057
2012	5057	939	5996	6721	12717
2013	1817	506	2323	4111	6434
2014	3025	885	3910	6244	10154
2015	2222	866	3088	7037	10125





LOWER GRANITE FISH TRAP

16 adult fish trap projects 2017

- NOAA Fisheries
- Idaho Dept. Fish and Game
- Washington Dept. Fish and Wildlife
- Nez Perce Tribe
- Oregon Dept. Fish and Wildlife
- Biomark
- US Army Corp of Engineers
- Bonneville Power Administration













DATA COLLECTION

- 16 adult fish trap projects 2017:
 - Integrated Status and Effectiveness Monitoring (ISEMP)
 - Fall Chinook Brood-stock Collection (WDFW and NPT)
 - Fall Chinook Run Reconstruction
 - Steelhead Monitoring and Evaluation Studies
 - Idaho Natural Production Monitoring and Evaluation
 - Chinook and Steelhead Genetic Stock Identification (GSI) at LGR
 - Snake River Chinook and Steelhead Parental Based Tagging (PBT)
 - Lemhi Intensively Monitored Watershed
 - B-run Steelhead Supplementation Evaluation
 - Snake River fall Chinook salmon fidelity and fall-back
 - Imnaha River Steelhead Status Monitoring
 - Snake River fall Chinook SARs under alternative transport and dam operational strategies.



